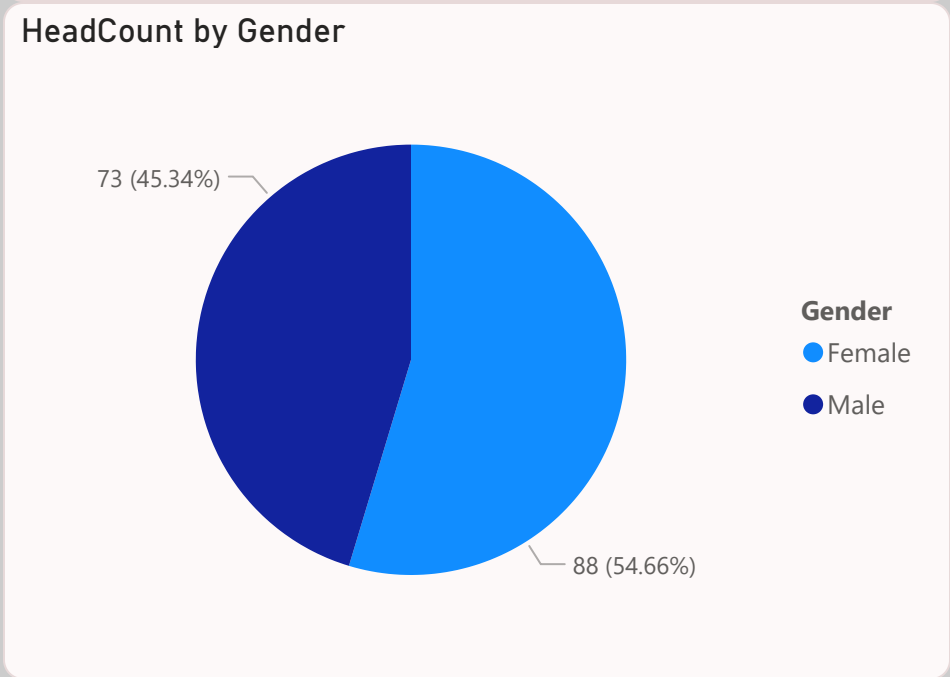


Name	Sum of Salary	Emp ID	Gender
Virginia McConville	\$29,700	AC0044	Male
Husein Augar	\$28,900	AC0011	Male
Allene Gobbet	\$29,000	AC0054	Male
Total	\$87,600		



Job Title	Avg.Salary	Min.Salary	Max.Salary
Product Manager	\$82,825	80700	85000
Research Scientist	\$77,567	76100	79300
Marketing Manager	\$73,530	70800	74900
Marketing Specialist	\$62,170	60700	63600
Research Analyst	\$57,813	55600	60000
Chocolatier	\$52,176	51000	54900
Sales Representative	\$47,511	45500	49800
Quality Control	\$43,135	41500	45000
Production Operator	\$37,500	33000	39800
Packaging Associate	\$33,409	28900	36200
Total	\$54,231	28900	85000



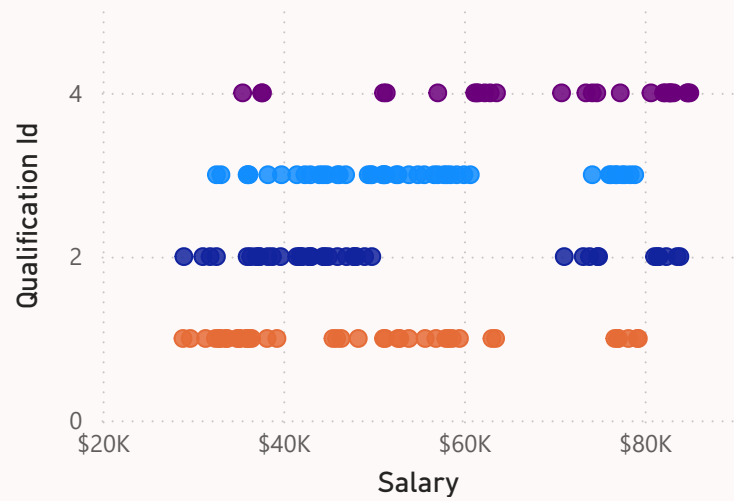
Auto recovery contains some recovered files that haven't been opened.

[View recovered files](#)



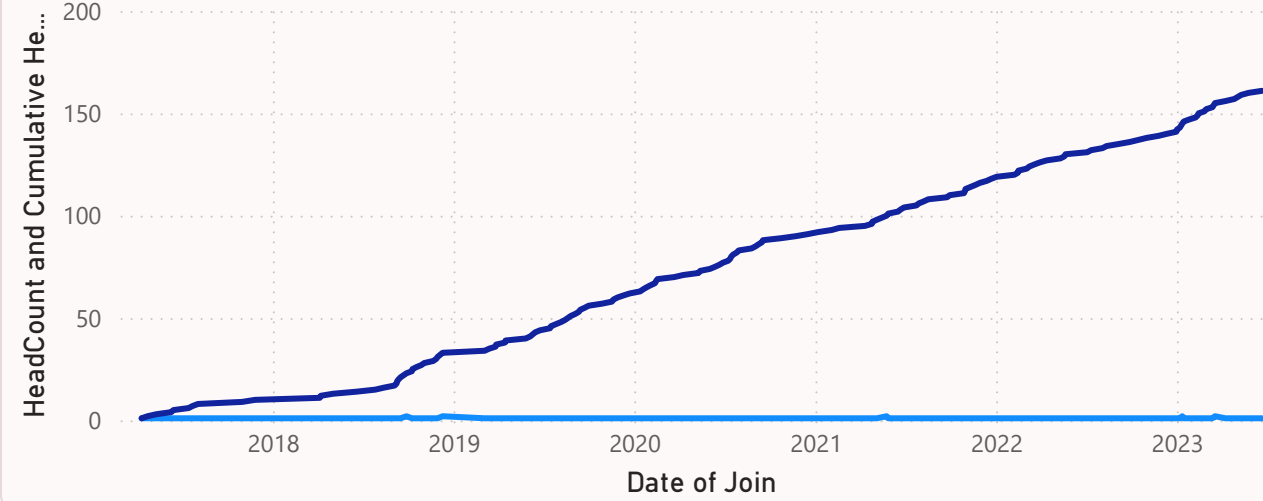
### Qualification, Salary and Qualification Id

**Qualification** ● Bachelo... ● Diploma ● High Sc... ● Master's...



### HeadCount and Cumulative Headcount by Date of Join

● HeadCount ● Cumulative Headcount





Auto recovery contains some recovered files that haven't been opened.

View recovered files



### First Characters



☐ A

☐ B

☐ C

☐ D

☐ E

☐ F

☒ G

☐ H

☐ J

☐ K

☐ L

☐ M

☐ N

☐ O

☐ P

☐ R

☐ S

☐ T

☐ V

☐ W

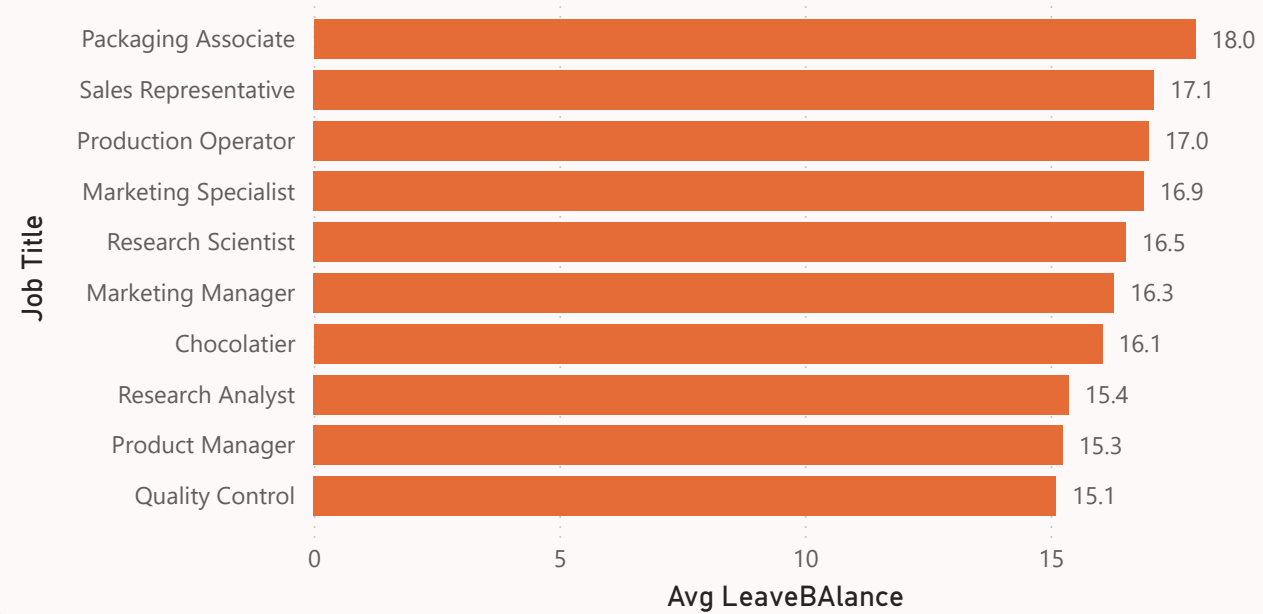
☐ Z

Emp ID	Name	Job Title	Sum of Salary
AC0005	Gigi Bohling	Research Scientist	\$77,300
AC0031	Gray Seamon	Marketing Manager	\$74,200
AC0069	Gretchen Callow	Quality Control	\$41,500
AC0003	Gunar Cockshoot	Packaging Associate	\$31,400
Total			\$2,24,400

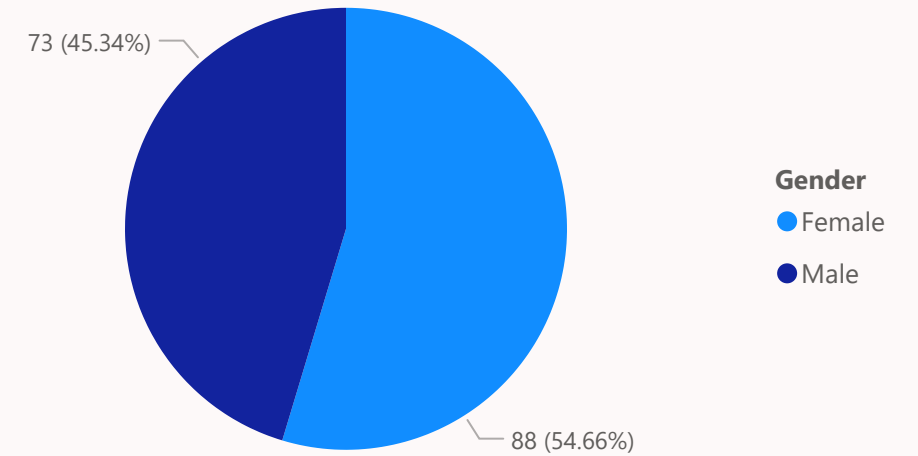
4

HeadCount

Avg LeaveBalance and LBL over 20 days by Job Title



HeadCount by Gender



## HR Dashboard

### HeadCount

161

### Avg.Salary

\$54K

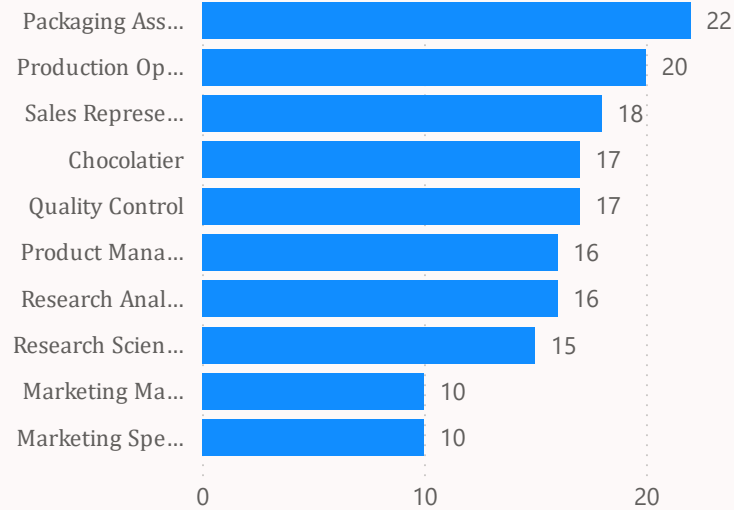
### Avg...

16.4

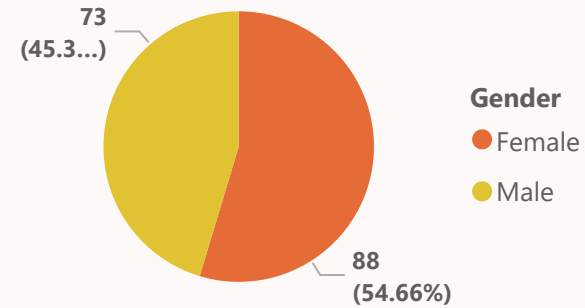
### LBL over 20...

29

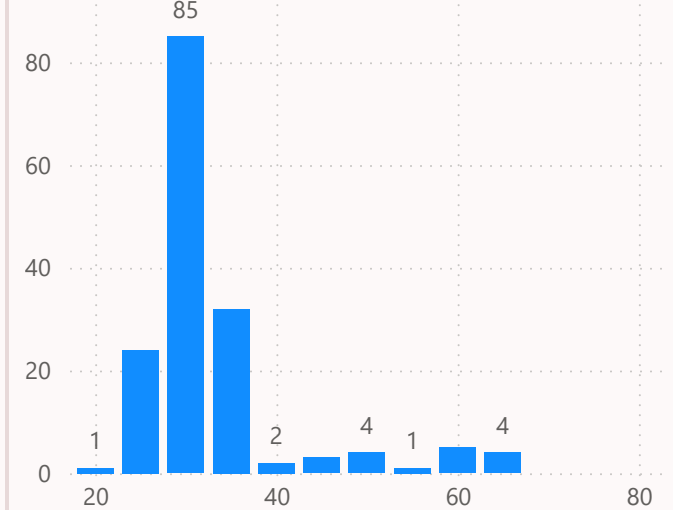
### What do they do?



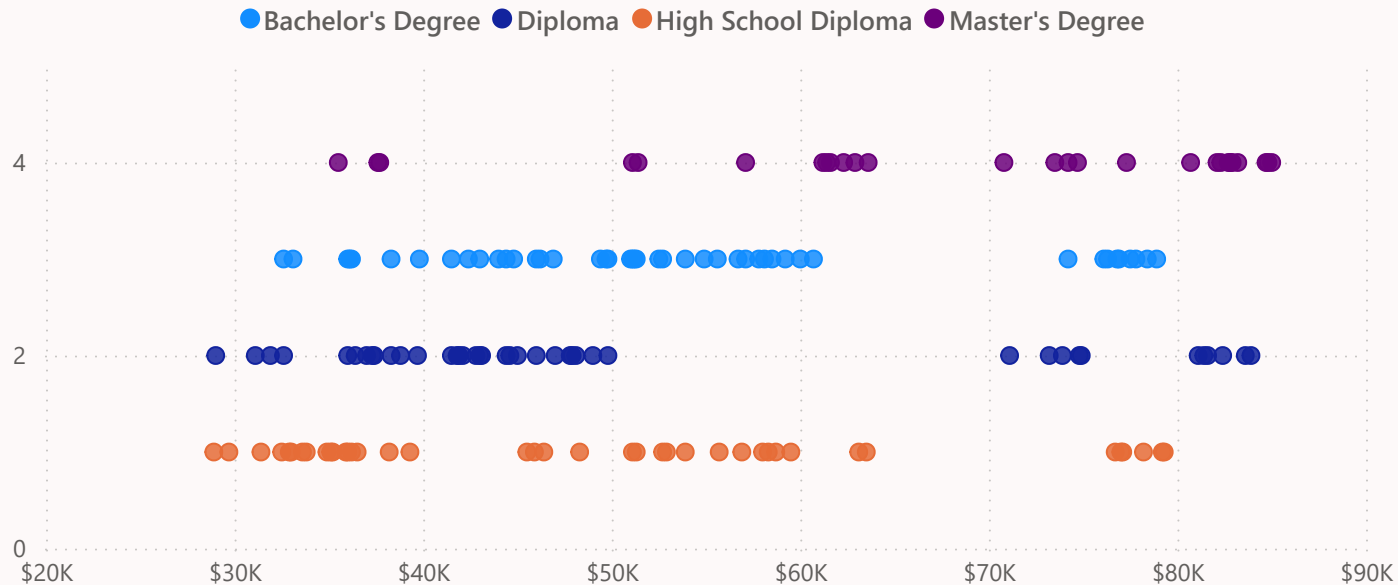
### 55% of staff are female



### Age distribution of our staff



### Salary vs Qualification of our staff



### We have added 23 people in 2023

