

▼

Week\_num2

Previous\_week\_Revenue

Current\_week\_Revenue

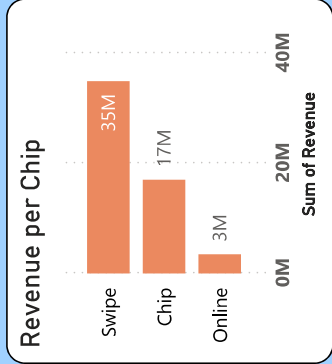
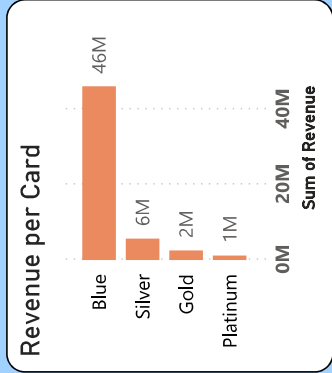
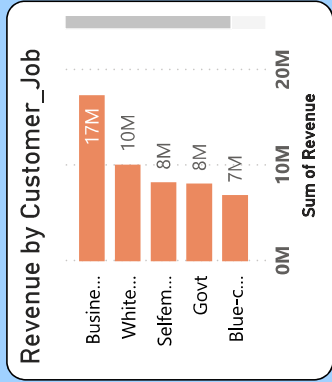
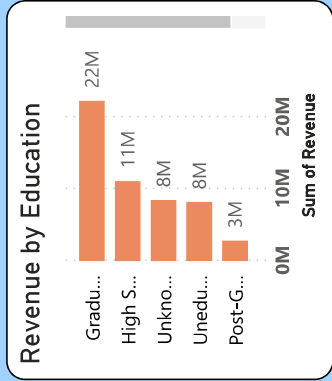
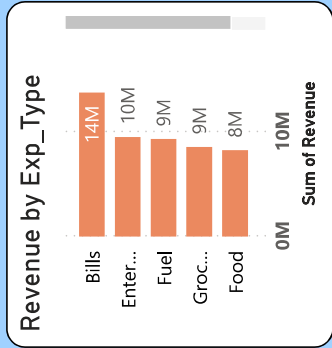
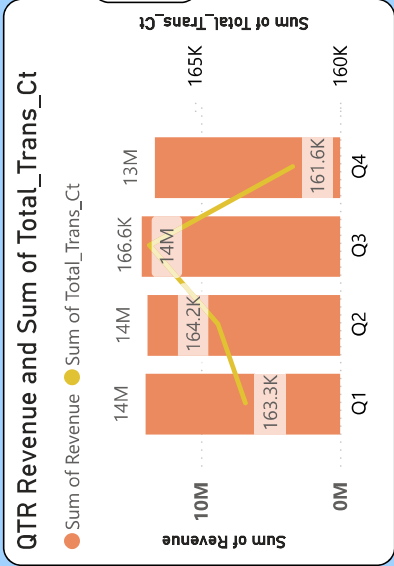
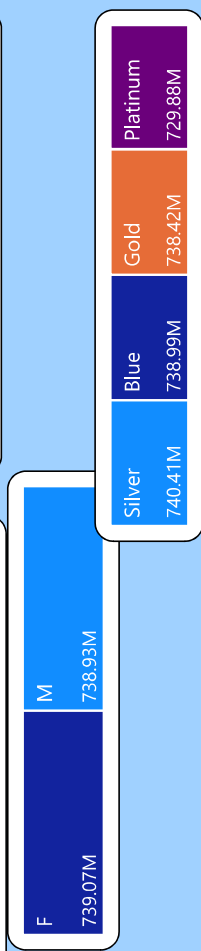
wow

|    |         |         |        |
|----|---------|---------|--------|
| 52 | 1070439 | 933134  | -12.8% |
| 51 | 1026549 | 1070439 | 4.3%   |
| 50 | 980152  | 1026549 | 4.7%   |
| 49 | 1008777 | 980152  | -2.8%  |
| 48 | 1047120 | 1008777 | -3.7%  |

# Credit Card Transaction Report

| Revenue | Total Interest | Amount | Count  |
|---------|----------------|--------|--------|
| 55M     | 7.8M           | 44.5M  | 655.7K |

| Card_Category | Sum of Revenue  | Sum of Total_Trans_Amt | Sum of Interest_Earned |
|---------------|-----------------|------------------------|------------------------|
| Blue          | 46139398        | 36957875.0             | 6495887.7              |
| Silver        | 5586332         | 4586746.0              | 812081.3               |
| Gold          | 2454072         | 2024078.0              | 373784.2               |
| Platinum      | 1135608         | 953314.0               | 161629.1               |
| <b>Total</b>  | <b>55315410</b> | <b>44522013.0</b>      | <b>7843382.2</b>       |



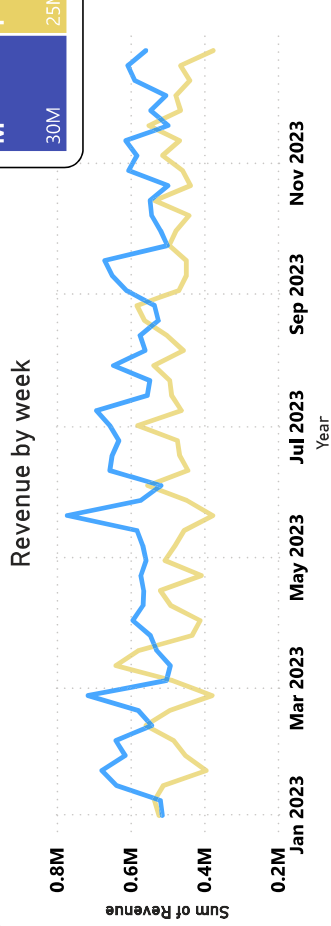
# Credit Card Transaction Report

Revenue  
55M

Total Interest  
7.8M

Income  
576M

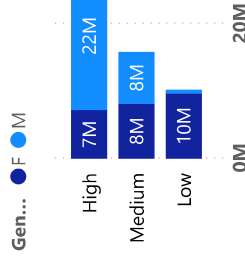
CSS  
3.19



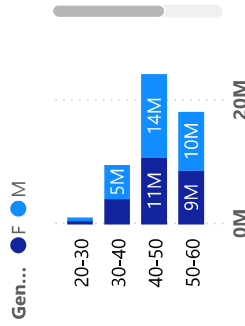
| Customer_Job | Sum of Revenue | Sum of Interest_Earned | Sum of Income |
|--------------|----------------|------------------------|---------------|
| Businessman  | 17387832       | 2539390.3              | 186959919     |
| White-collar | 10114656       | 1441073.9              | 103930055     |
| Selfemployed | 8261758        | 1119741.8              | 75313288      |
| Govt         | 8111701        | 1160016.4              | 88773989      |
| Blue-collar  | 6904279        | 952800.6               | 72262158      |
| Retirees     | 4535184        | 630359.2               | 48675030      |
| Total        | 55315410       | 7843382.2              | 575914439     |



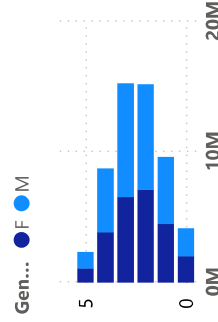
Revenue by Income



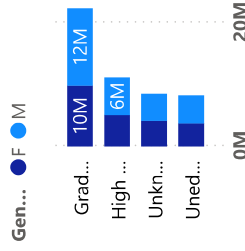
Revenue by Age Group



Revenue of dependent\_count



Revenue by Educ



Revenue by State

