



(Blank)

1997

1998

Curr. Month Txn

18325

Prev. Month Txn: 17339

(+5.69%)

Curr. Month Profit

\$71,682

Prev. Month Profit: \$67,872

(+5.61%)

Curr. Month Returns

496

Prev. Month Return: \$482

(-2.9%)

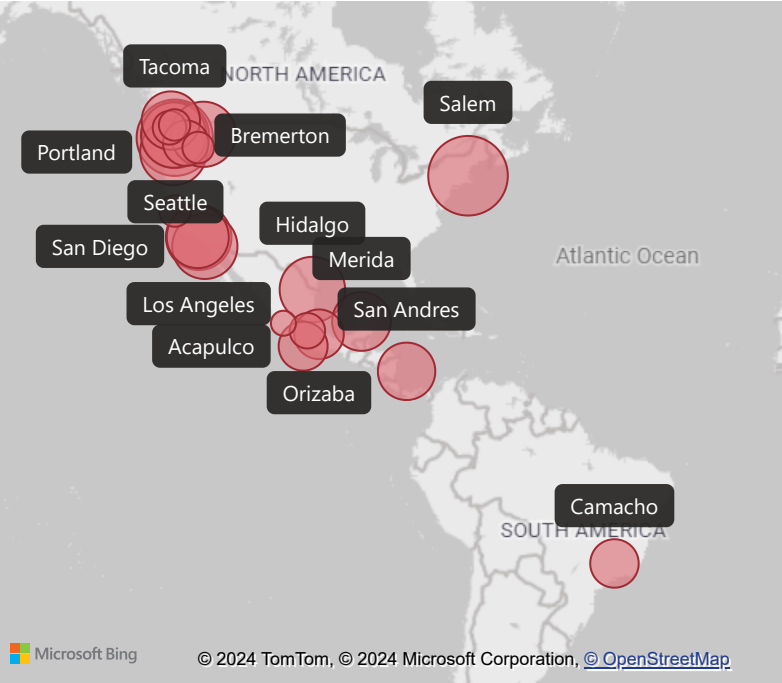
Product Brand	Total Transactions	Total Profit	Profit Margin	Return Rate
Hermanos	8071	\$33,167	58.54%	1.11%
Tell Tale	7694	\$29,926	58.04%	1.00%
Ebony	7685	\$29,749	59.82%	0.95%
Tri-State	7438	\$29,065	58.90%	1.02%
High Top	7153	\$28,503	60.39%	1.01%
Nationeel	6499	\$27,446	60.47%	1.11%
Fast	6188	\$24,747	61.05%	1.09%
Fort West	6175	\$23,951	59.79%	0.92%
Horatio	6121	\$25,589	58.44%	1.25%
Best Choice	6000	\$25,901	60.60%	0.84%
Sunset	5856	\$20,803	60.49%	1.04%
Red Wing	5806	\$23,624	59.37%	1.09%
Big Time	5797	\$23,710	60.26%	0.97%
Carrington	5622	\$21,468	59.52%	0.89%
Cormorant	5382	\$22,502	61.52%	0.90%
High Quality	5323	\$24,008	60.00%	1.03%
BBB Best	5254	\$19,375	62.10%	0.90%
Imagine	5225	\$21,742	61.51%	0.98%
Denny	5223	\$23,050	58.07%	0.91%
Golden	5218	\$19,403	58.71%	0.91%
PigTail	5180	\$17,338	60.68%	0.96%
Curry	5120	\$18,600	60.66%	0.94%

Select all

Canada

Mexico

USA

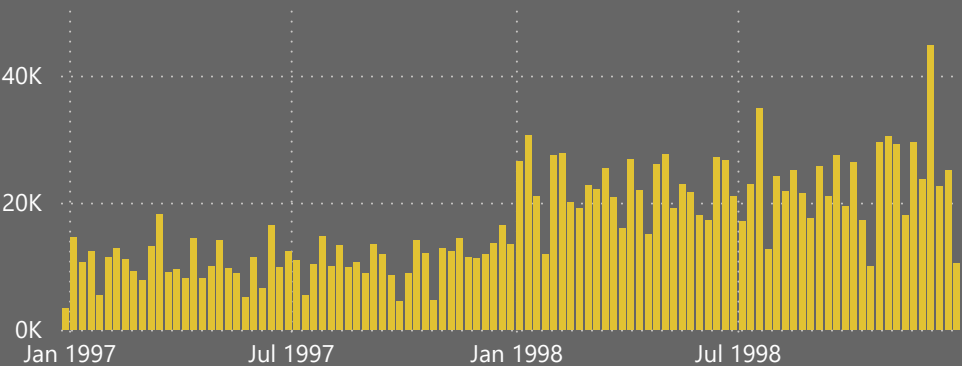


USA

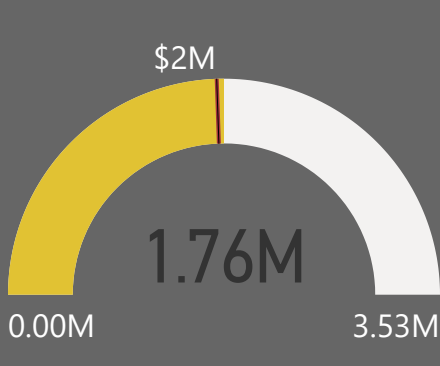
Mexico

Ca...

Weekly Revenue Trending



Revenue Vs Target



IMPORTANT BOOKMARKS



Maven International Grocery Store - 1997 top 30 transactions and Key KPIs



Maven International Grocery Store - 1998 top 30 transactions and Key KPIs



Product Brand	ADJ			Akron			American			Amigo		
Year	Total Transactions	Total Profit	Return Rate	Total Transactions	Total Profit	Return Rate	Total Transactions	Total Profit	Return Rate	Total Transactions	Total Profit	Return Rate
1997	58	\$312	1.22%	115	\$393	1.99%	801	\$3,274	0.86%	116	\$582	2.77%
1	13	\$63		34	\$119	1.89%	199	\$814	0.34%	31	\$157	3.16%
2	14	\$74		19	\$61	1.82%	197	\$791	1.32%	19	\$96	5.00%
3	16	\$91		26	\$97	4.71%	188	\$772	0.51%	26	\$136	1.16%
4	15	\$84	4.55%	36	\$117		217	\$896	1.20%	40	\$192	2.50%
1998	140	\$866	1.32%	241	\$846	0.79%	1583	\$6,545	0.95%	210	\$1,041	0.46%
1	33	\$201	0.94%	63	\$213	0.52%	346	\$1,451	0.99%	49	\$225	
2	31	\$190	2.00%	60	\$210		395	\$1,642	0.88%	44	\$216	
3	41	\$257	1.48%	63	\$229	1.46%	430	\$1,768	1.04%	50	\$285	1.70%
4	35	\$219	0.87%	55	\$193	1.16%	412	\$1,684	0.87%	67	\$314	
Total	198	\$1,178	1.29%	356	\$1,239	1.17%	2384	\$9,819	0.92%	326	\$1,622	1.28%

Total Transactions

