

BIG FASHION GROUP SALES DASHBOARD

Fashion's Direct Next Look All Chains

Financial Year

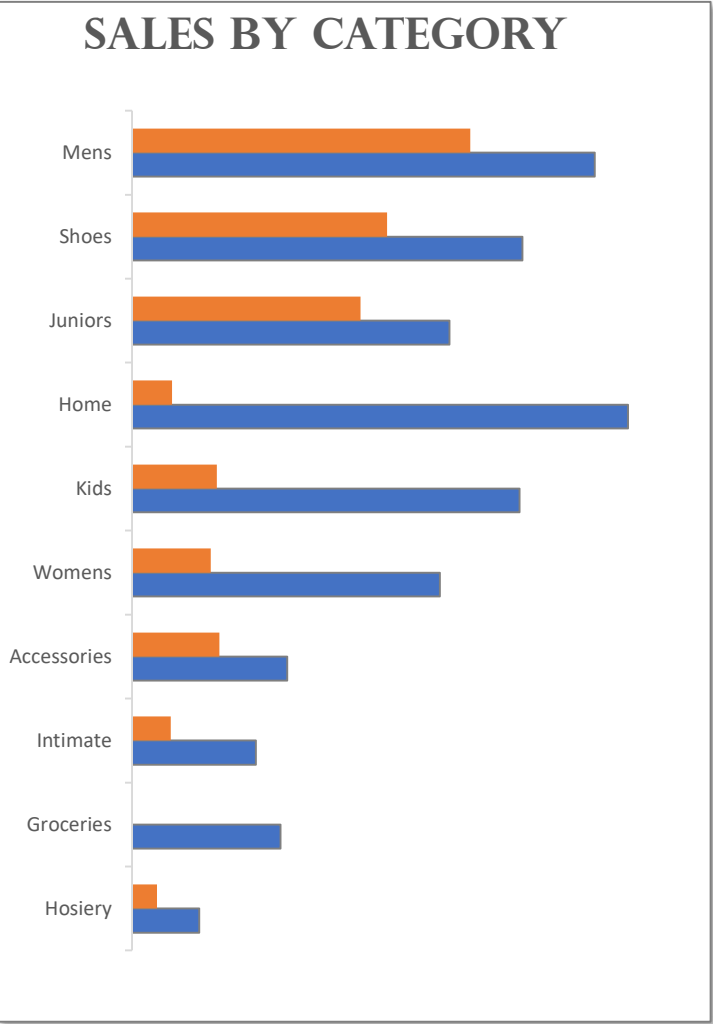
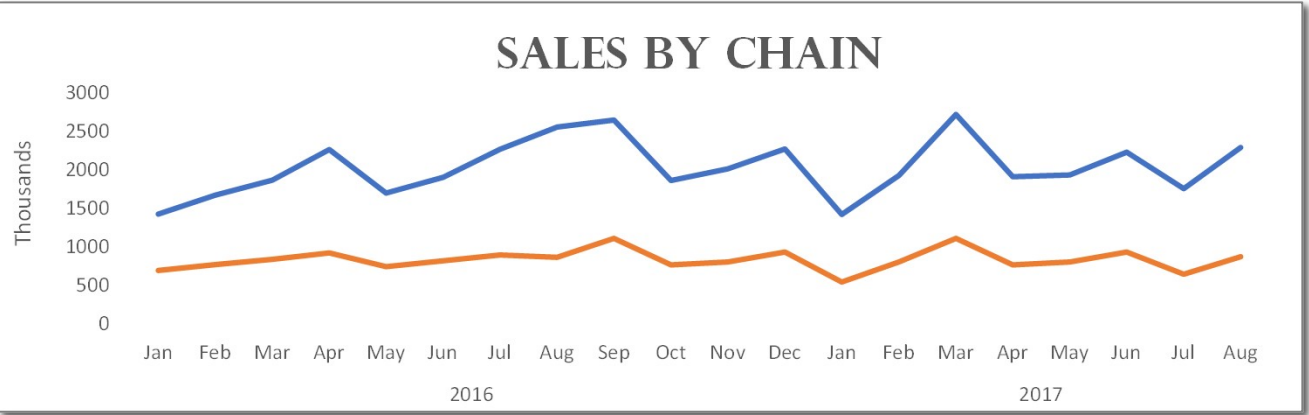
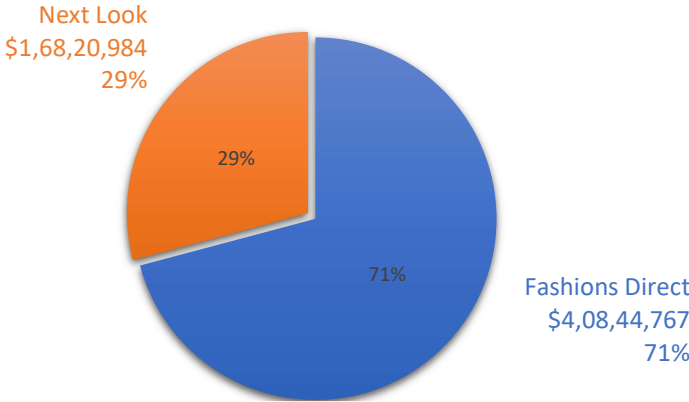
- 2015/16
- 2016/17
- 2017/18

State

- ACT
- NSW
- NT
- QLD
- SA
- TAS
- VIC
- WA

Category

- Accessories
- Groceries
- Home
- Hosiery
- Intimate
- Juniors
- Kids
- Mens
- Shoes
- Womens



SALES TOTAL AND TREND BY STATE

State	All Chains	All Chains Trend	Next Look	Fasions Direct
ACT	\$6,39,172			
NSW				
NT	\$12,45,460			
QLD	4,786			
SA	\$21,08,606			
TAS	\$11,24,208			
VIC	81			
WA	\$59,82,315			



SALES BY MANAGER

