



# blinkit

India's Last Minute App

## FILTER PANEL

Outlet Location Type

All

Outlet Size

All

Item Type

All

\$1.20M

TOTAL SALES



\$141

AVG SALES



9K

NUM OF ITEM



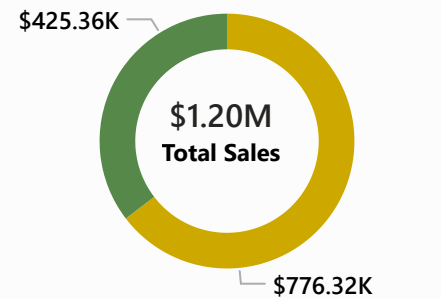
4

AVG RATING



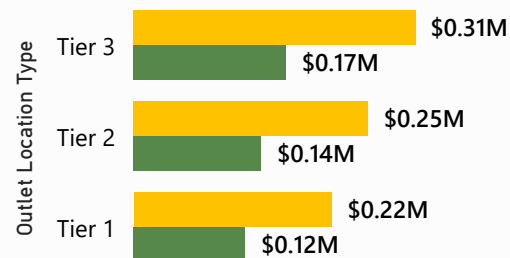
### FAT CONTENT

Low Fat Regular

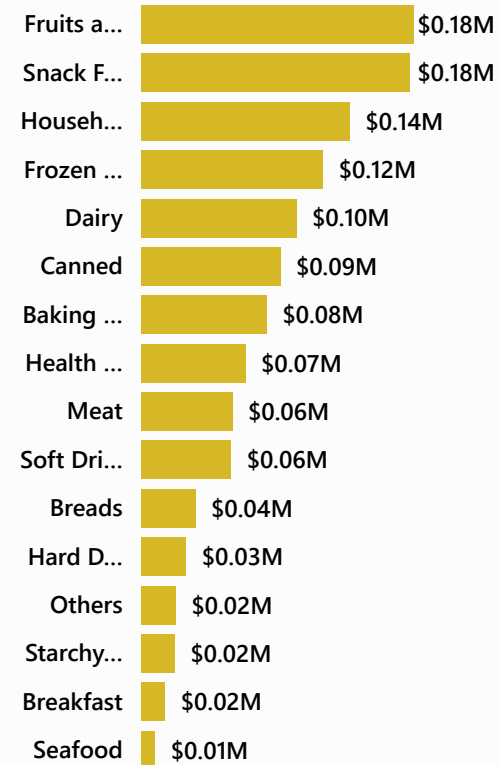


### FAT BY OUTLET

Low Fat Regular

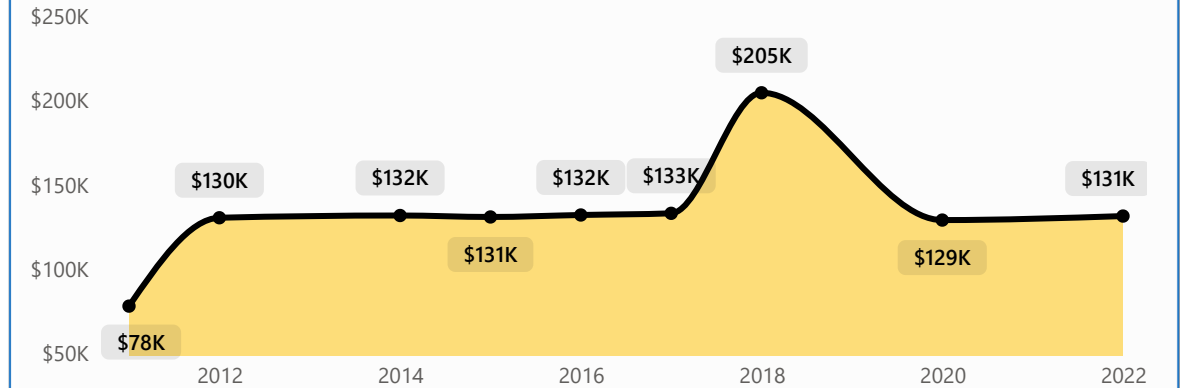


### ITEM TYPE



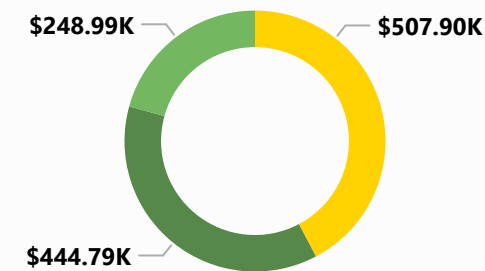
Total Sales

## OUTLET ESTABLISHMENT

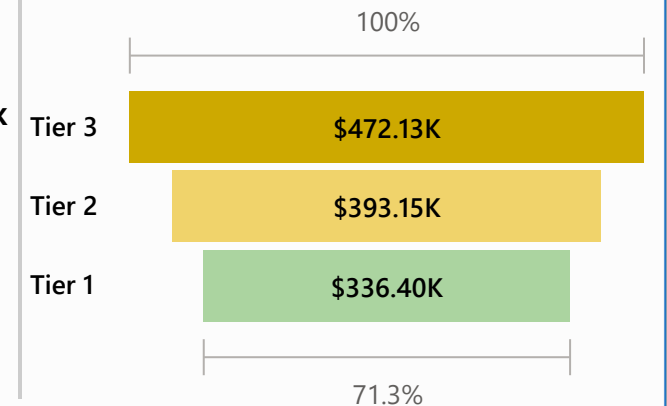


## OUTLT SIZE

Medium Small High



## OUTLET LOCATION



## OUTLET TYPE

Outlet Type	Total Sales	Avg Sales	Avg Rating	Num Of Items	Item Visibility
Grocery Store	\$151.94K	\$140	4	1083	113.57
Supermarket Type1	\$787.55K	\$141	4	5577	338.65
Supermarket Type2	\$131.48K	\$142	4	928	56.62
Supermarket Type3	\$130.71K	\$140	4	935	54.80