

Credit Card Transaction Report

Q2

Q3

Q1

Q4

LOW

MED

HIGH

Revenue

55M

Amount

45M

Trnsaction
Count

656...

Interest

7.84M

week_start_date

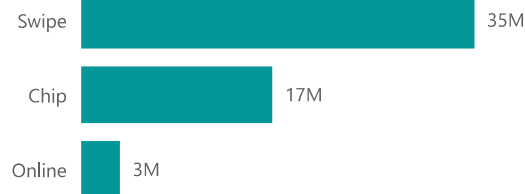
All

F

M

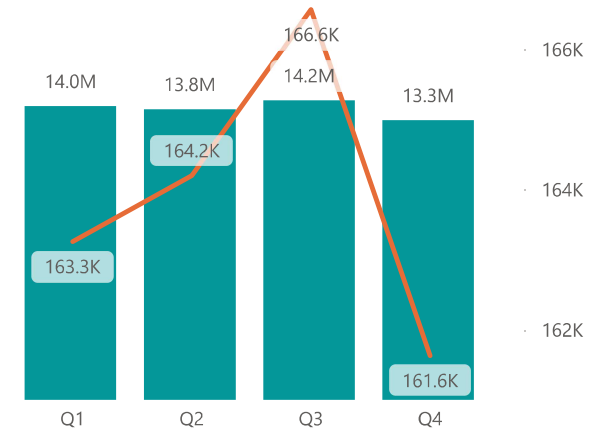
card_category	Sum of Revenue	Sum of total_trans_amt	Sum of interest_ear
Blue	46139398	36957875	64,95,885
Gold	2454072	2024078	3,73,784
Platinum	1135608	953314	1,61,629
Silver	5586332	4586746	8,12,087
Total	55315410	44522013	78,43,382

Revenue by used chip type

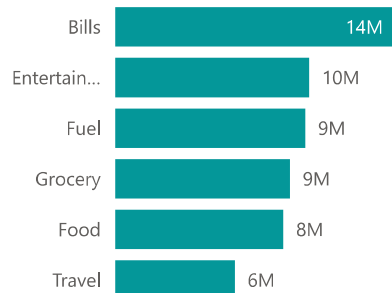


QTR Revenue and total trans count

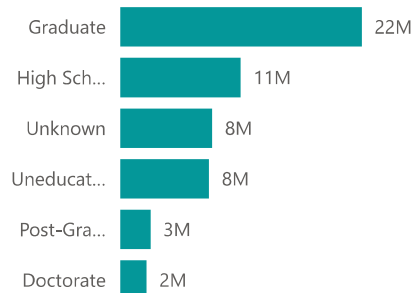
Sum of Revenue Sum of total_trans_ct



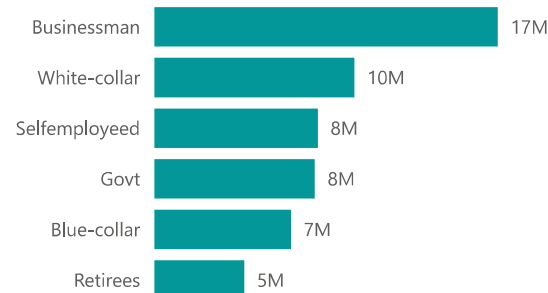
Revenue by Expenditure type



Revenue by Education type



Revenue by job type



Revenue by Card category type

