

Sales Report

Country

All

Year

All

Month Name

Jan

Feb

Mar

Apr

May

Jun

Jul

Aug

Sep

Oct

Nov

Dec

Total Revenue by ProductName

quad ▲ 90,644,238.00

carlota ▲ 60,922,762.00

352.45M

Total Revenue

243.02M

Gross Profit

11M

Units

Date	Average of Total Revenue	
1/2/2014	↗	2,720.97
1/3/2014	↘	2,008.44
1/4/2014	↗	2,647.77
1/7/2014	→	2,307.63
1/8/2014	↘	2,017.37
1/9/2014	→	2,240.37
1/10/2014	→	2,286.26
1/11/2014	→	2,247.86
1/13/2014	↘	1,836.24
1/14/2014	→	2,488.03
1/15/2014	↗	2,512.50
1/16/2014	→	2,380.88
1/17/2014	→	2,280.14
1/21/2014	→	2,339.15
1/22/2014	↗	2,657.34
1/23/2014	↗	2,515.66
1/24/2014	↗	2,603.84
1/28/2014	↗	2,764.70
Total		2,312.88

Top 5 Sales rep

Ellen Woody

Ellie Gill

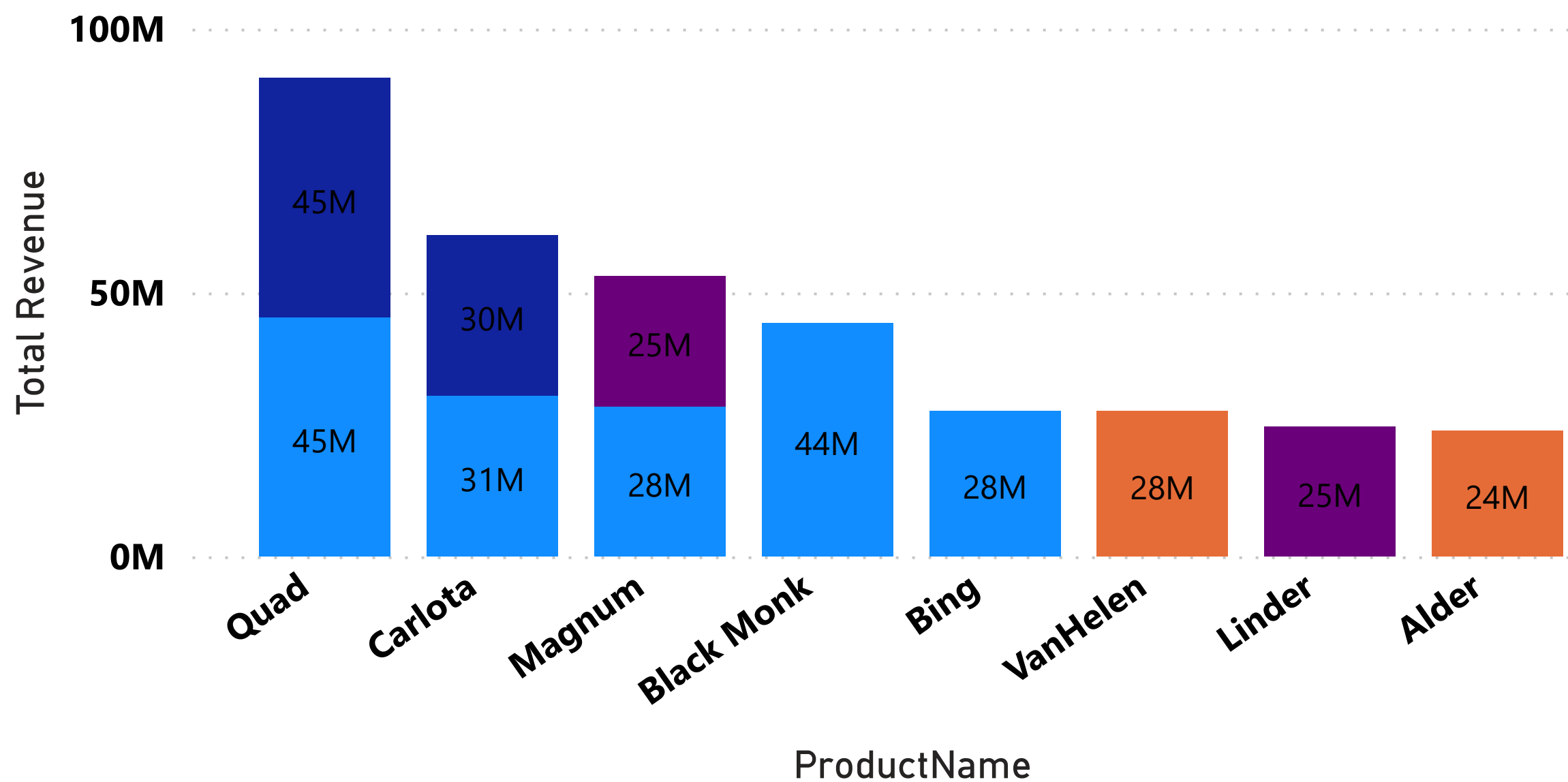
Jan Novotny

John White

Mark Spencer

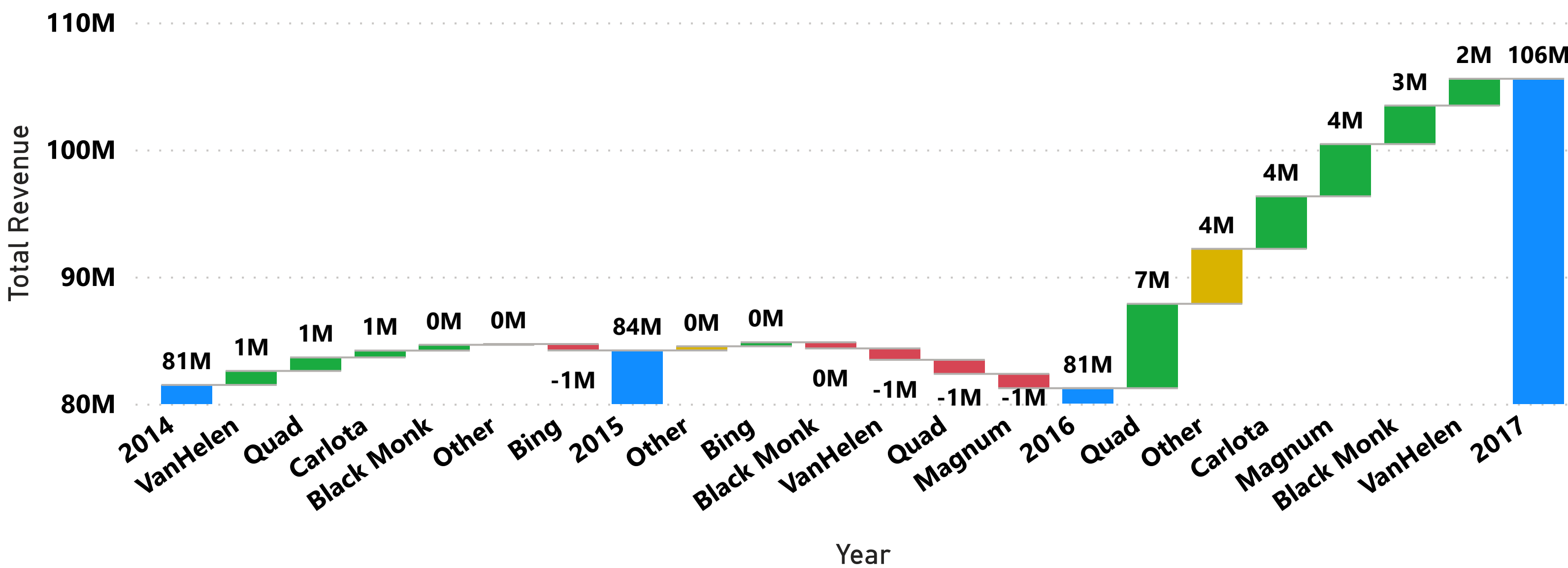
Total Revenue by ProductName and SubCategory Name

SubCategory Name ● Extra ● Micro ● Regular ● Super

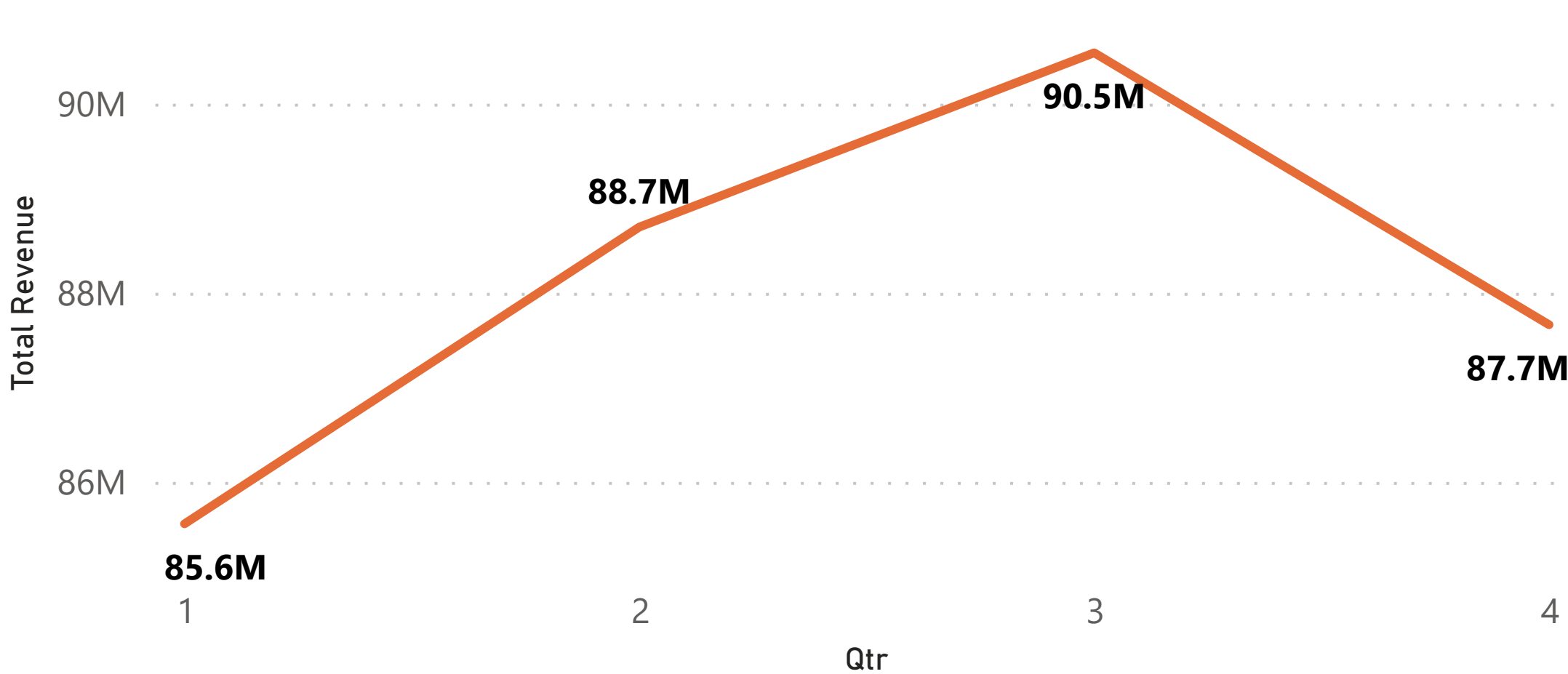


Total Revenue by Year and ProductName

● Increase ● Decrease ● Total ● Other



Total Revenue by Qtr



Gross Profit andMoM Profit by Month Name

