

ROAD ACCIDENT ANALYSIS

Road_Surface

Dry

Weather_Conditions

Rain

Total CY casualties

2.7K

452.2%

Total CY Accidence

2148

450.8%

CY Fatel casualties

0.04K

750.0%

CY Serious casualties

0.2K

413.5%

CY Slight casualties

2.4K

453.0%

Casualties by vehicle Type

Agricultural

6

BIKE

222

Bus

81

CAR

2176

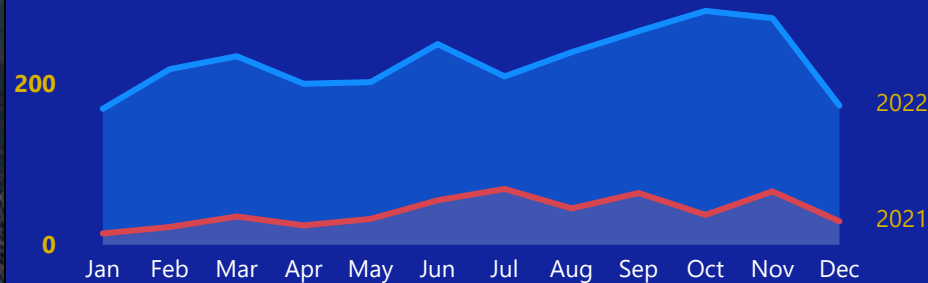
Other

17

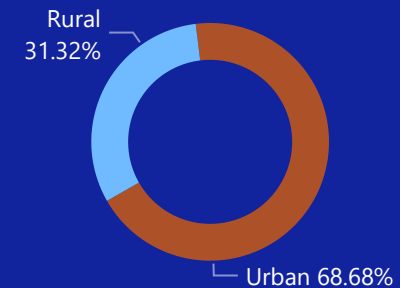
VAN

215

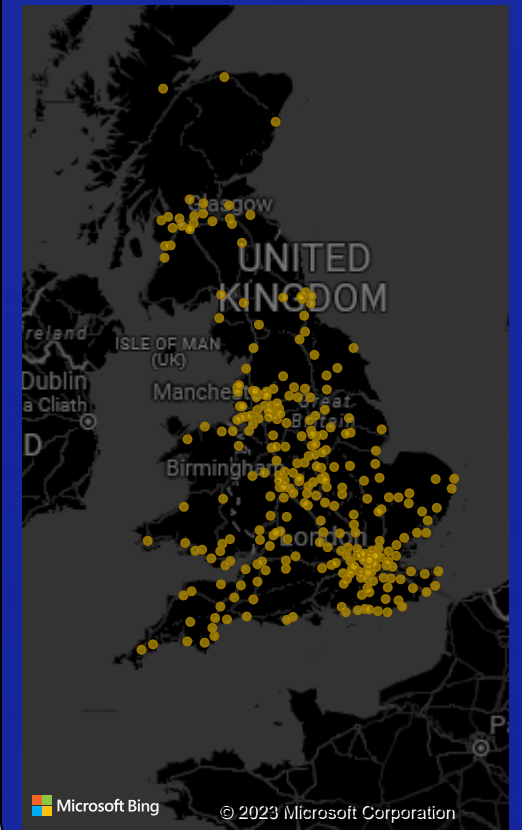
CY Casualties vs PY Casualties Monthly Trend



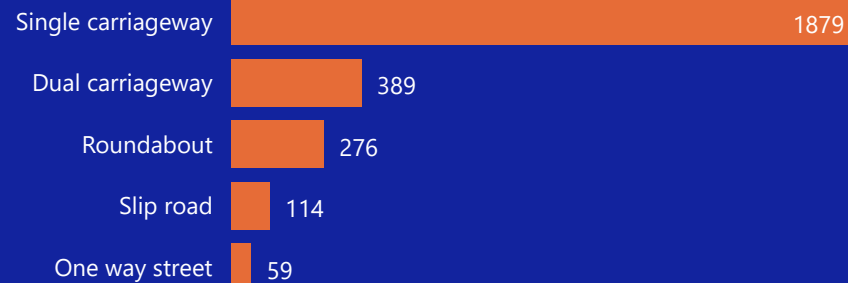
Urban/Rural_Area



Casualties by location



Casualties by Road_Type



CY Casualties by Light condition

