

ONLINE COURSES ANALYSIS

Category

Arts and
Humanities

Business

Computer
Science

Data Science

Health

Information
Technology

Language
Learning

Math and
Logic

Personal
Development

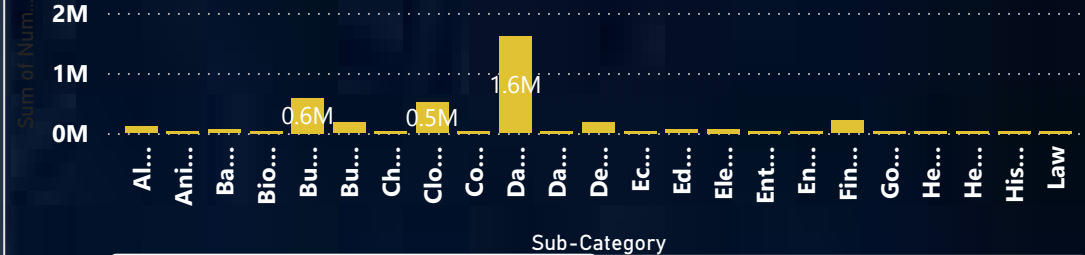
Physical
Science and...

Social
Sciences

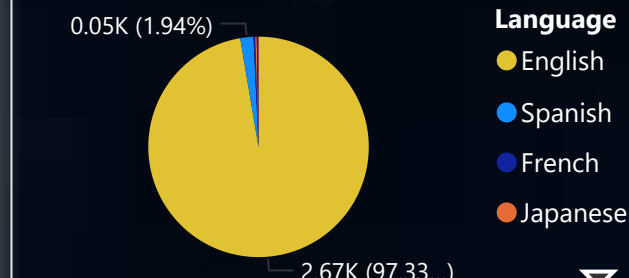
Course Popularity



Courses as per language and sub-category



Most Prominent Languages



Category

Rank_category_by_avg_viwes

Data Science	6327
Information	4599
Computer Science	4353
Personal Development	3221
Language Learning	2844

Sub-Category

Algorithms

Animal Health

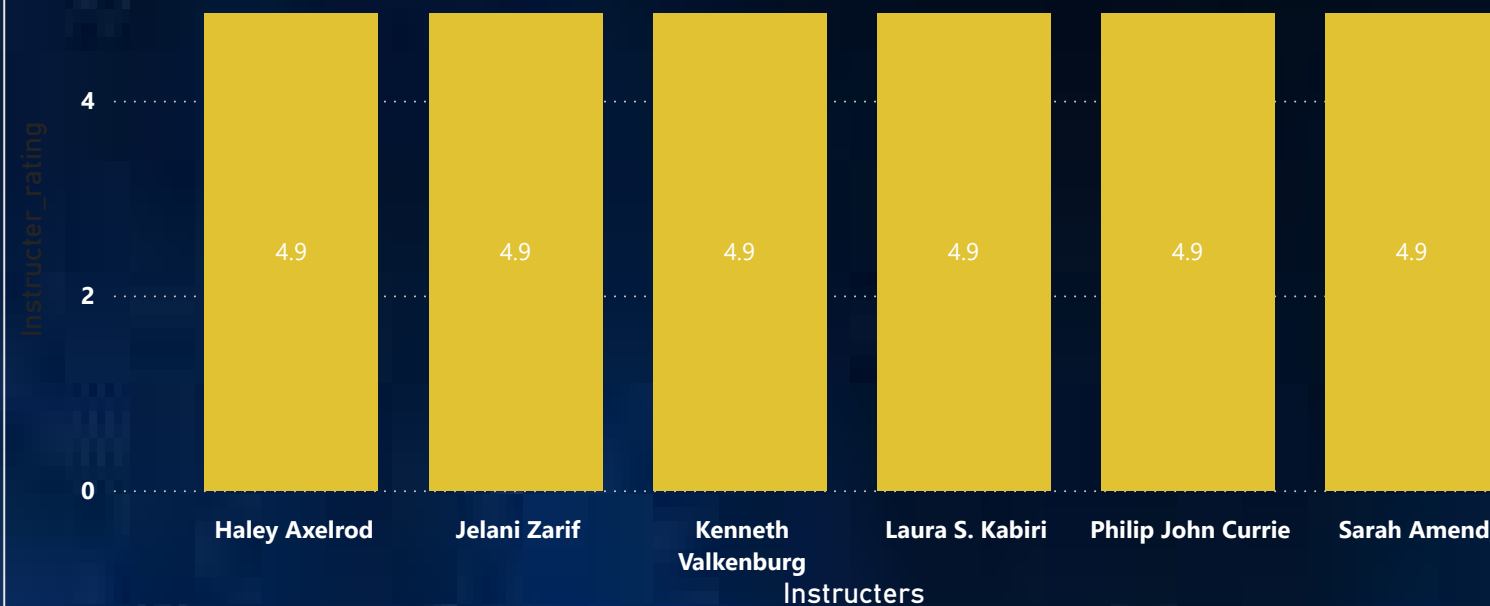
Basic Science

Biology


Business Essen...

Business Strat...

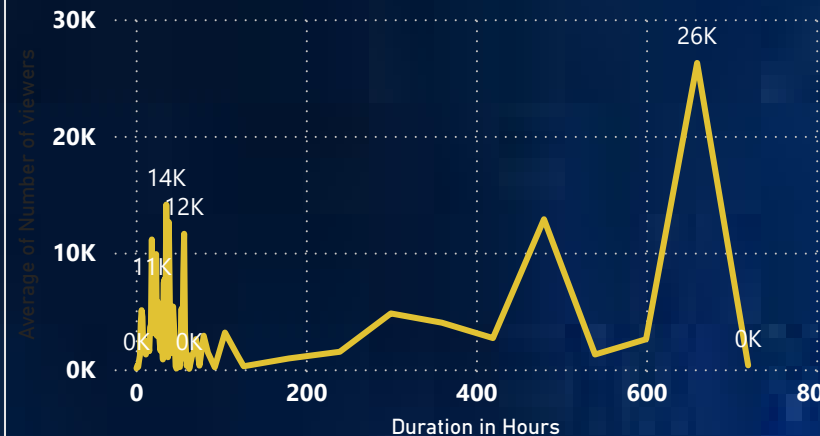
Instructor Rating



Number of Viewers As Per Subtitle Count



Viewership On The Basis of Duration



Category

Average of Count The Skills Provided

Average of Duration in Hours

Arts and Humanities	4.02	60.03
Business	3.76	58.35
Computer Science	3.99	65.27
Data Science	4.68	63.23
Health	2.97	54.44
Animal Health	2.40	19.40
Total	3.75	59.54