

Traits of each plant

- Dolly**
- Leaves swirling upwards
 - Gold & thin & entangled root
 - Middle: green / sides: yellow green
 - Long leaves
 - Straight & (relatively) thick stem

- Watermelon**
- Leaves' stripe like a watermelon
 - dark green leaves & yellow green stripes
 - Red or wine-colored stem
 - thick & small leaves like almonds
 - furry roots (dark brown)
 - Tied with elastic cord for fix

- Minus**
- tiny thorns spread like dots
 - One hump detached (my fault)
 - Two long parts growing (side)
 - The only cactus & succulent
 - Main part like a tongue (?)

- Howl**
- Ball-shaped moss
 - Turbid green color
 - Small size [2cm maybe)
 - Entangled like a wool ball
 - Floating when feeling good (popular belief)

① Dolly



"Dolly" Spinning around leaves

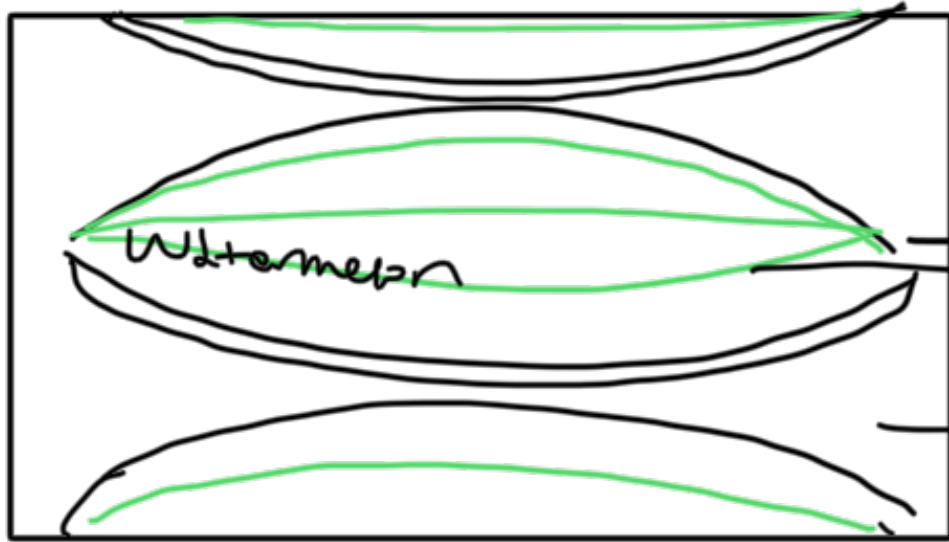


Straight Stems (three)

(Not a
Clear
Plant form)

"Dolly" Woven Root

② Watermelon



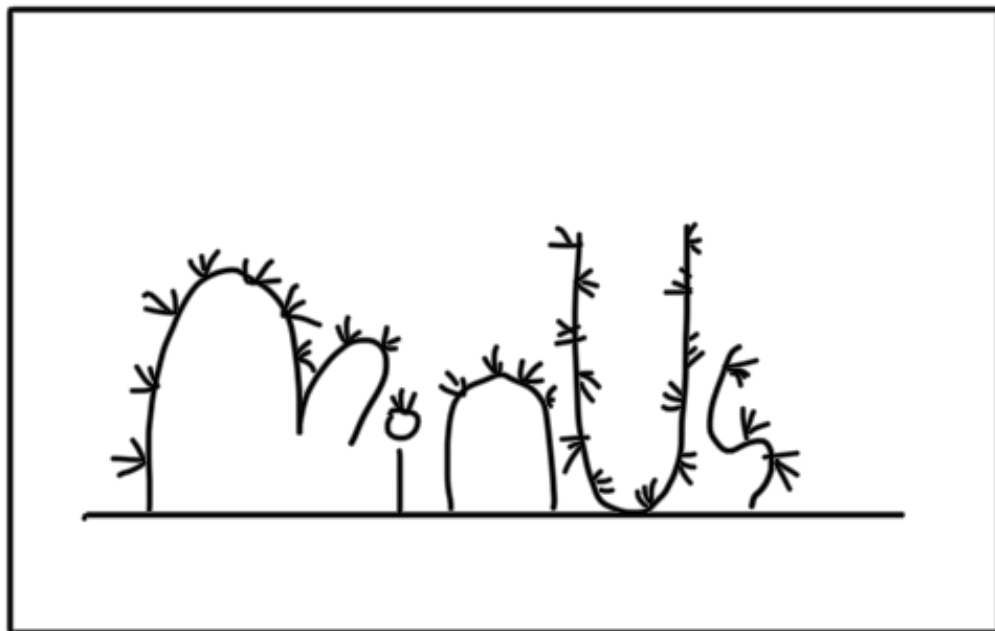
3D Leaves (thick.)

"Watermelon" in the stripes

Stem color (wine?)

background (or stripe
Pattern)

③ Minus

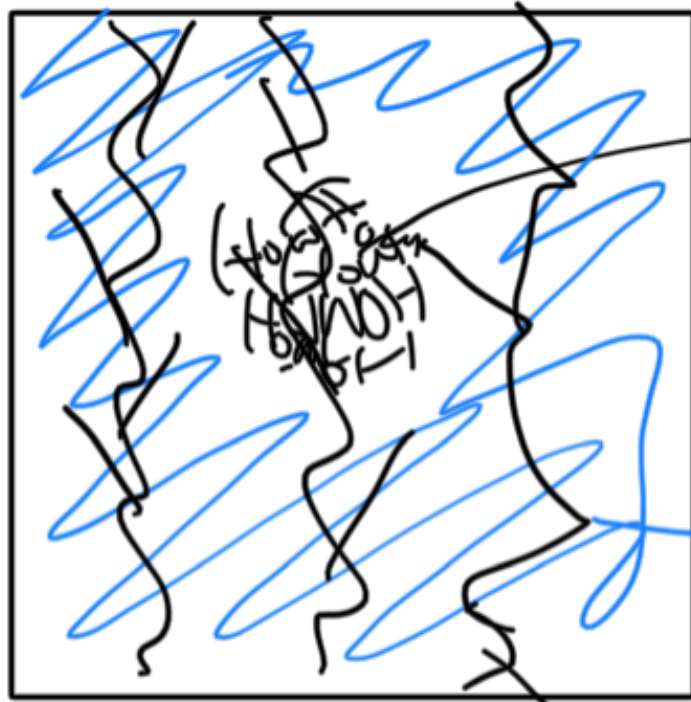


"Minus" shape cactus

Decorating with tiny thorns

The fallen part with more

⑦ Howl



"Howl" woven in a sphere
(various fonts)

blue background + water brush

black reef