

# Global Economic Data Analysis

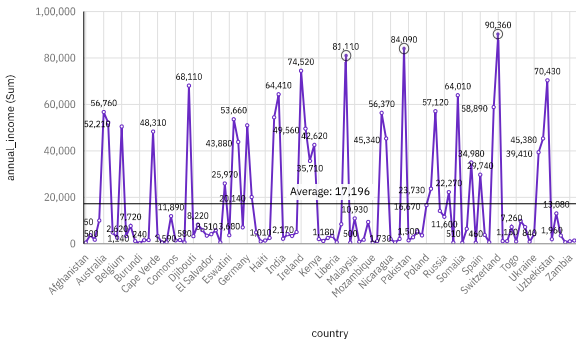


**Comprehensive Insights and Analysis**

Global economic activity is experiencing a broad-based and sharper-than-expected slowdown, with inflation higher than seen in several decades. The cost-of-living crisis, tightening financial conditions in most regions, Russia's invasion of Ukraine, and the impact of higher interest rates is increasingly being felt across the economy.

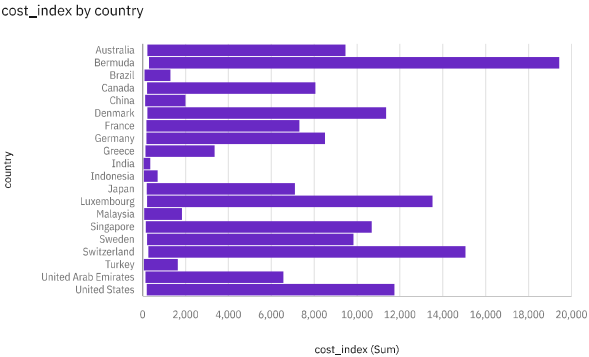
# Corruption

- Country Switzerland has the highest total annual\_income due to corruption\_index 16.
- annual\_income is unusually high in Switzerland, Norway and Luxembourg.
- corruption\_index 26 has the highest annual\_income at over 265 thousand, out of which country Ireland contributed the most at almost 75 thousand.
- Over all countries, the sum of annual\_income is nearly 1.9 million.



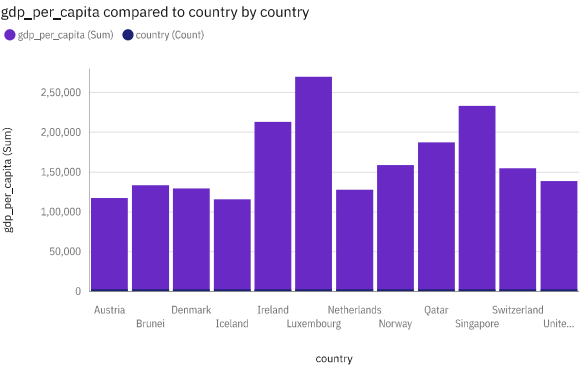
# Cost of Living

- country Bermuda has the highest values of both cost\_index and monthly\_income
- cost\_index and purchasing\_power\_index diverged the most when country is Bermuda, and when cost\_index was 105.2 higher than the purchasing\_power\_index.
- country Singapore has the highest Total purchasing\_power\_index but is ranked #12 in Total cost\_index.
- Over all countries, the sum of cost\_index is almost 3500.



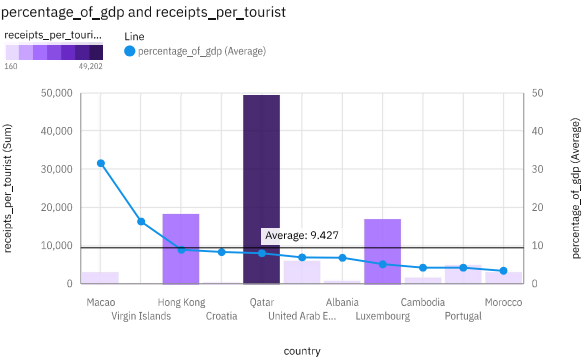
# Richest Countries

- country Iceland has the lowest total gdp\_per\_capita at over 115 thousand, followed by Austria at nearly 117 thousand.
- country Luxembourg has the highest total gdp\_per\_capita at almost 270 thousand, followed by Singapore at nearly 233 thousand
- gdp\_per\_capita ranges from over 115 thousand, in Iceland, to almost 270 thousand, in Luxembourg.
- Over all countries, the sum of gdp\_per\_capita is nearly 2.0 million.



# Tourism

- country Macao has the highest Average percentage\_of\_gdp but is ranked #18 in Total receipts\_per\_tourist.
- country Qatar has the highest Total receipts\_per\_tourist but is ranked #5 in Average percentage\_of\_gdp.
- Across all countries, the sum of receipts\_per\_tourist is over 105 thousand.
- The average values of percentage\_of\_gdp range from 3.4, occurring in Morocco, to 31.6, in Macao.
- Over all countries, the average of percentage\_of\_gdp is 9.427.



# Unemployment

- country Cocos (Keeling) Islands has the lowest average unemployment\_rate at 0.1, followed by Mexico at 4.4.
- country South Africa has the highest average unemployment\_rate at 33.6, followed by Greece at 14.8.
- The average values of unemployment\_rate range from 0.1, occurring in Cocos (Keeling) Islands, to 33.6, in South Africa
- The overall number of results for unemployment\_rate is 26.

