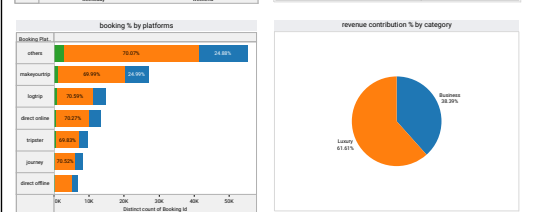
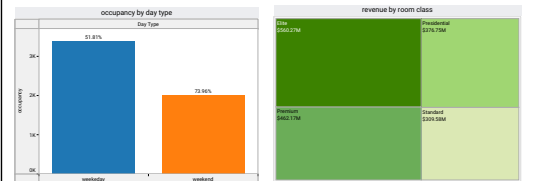
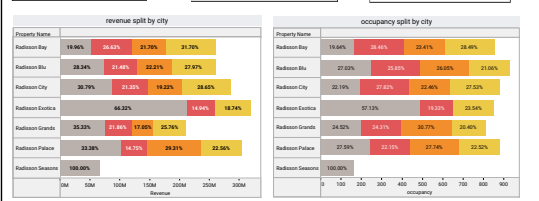
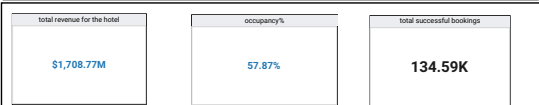
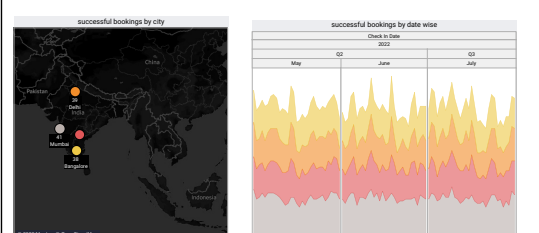


RADDISON HOSPITALITY ANALYSIS



property by key metrics									
Property Name	Property ID (B)	Revenue	Capacity	Successful Bookings	Occupancy%	Contribution %			
Radisson Bay	19502	49,250,010	11,122	30	6.25e-01	181,100.00%			
	19502	58,472,073	9276	22	5.23e-01	17,880.00%			
	19502	82,440,540	8502	24	6.59e-01	141,400.00%			
Radisson Blu	17540	51,294,158	2046	18	4.49e-01	87,100.00%			
	19501	70,942,380	10764	21	5.23e-01	141,400.00%			
	19501	20,040,493	9344	25	6.59e-01	150,100.00%			
Radisson City	17501	70,942,372	7202	21	6.59e-01	177,100.00%			
	19501	57,930,400	6716	21	6.59e-01	112,700.00%			
	17540	67,386,714	11,218	20	5.23e-01	167,100.00%			
Radisson Europa	19500	61,007,200	10,028	20	6.59e-01	159,000.00%			
	19500	81,876,243	6,740	27	6.59e-01	177,700.00%			
	19500	94,910,178	6,740	26	5.23e-01	17,880.00%			
Radisson Grand	19509	47,844,020	11,776	27	4.49e-01	138,000.00%			
	19509	178,468,410	11,102	20	6.59e-01	159,000.00%			
	17509	60,908,570	9202	22	6.59e-01	147,000.00%			
Radisson Palace	19509	60,020,440	6,740	27	5.23e-01	17,880.00%			
	19508	54,494,240	9344	26	4.49e-01	107,100.00%			
	17508	74,730,742	9344	27	5.23e-01	130,000.00%			
Radisson Seasons	19509	46,246,510	6,722	20	5.23e-01	11,180.00%			
	19508	26,001,172	4794	20	6.59e-01	76,000.00%			
	19502	81,120,000	10,764	22	6.59e-01	160,000.00%			
Radisson Seasons	19503	60,506,000	10,120	20	5.23e-01	137,000.00%			
	17503	101,211,080	9344	25	6.59e-01	154,000.00%			
	19503	44,828,780	8204	17	5.23e-01	122,000.00%			
Radisson Seasons	17504	66,125,492	8204	22	4.49e-01	167,000.00%			



City

All

Day Type

Weekday

Weekend

City

London

Paris

Berlin

Rome

Barcelona

Day Type

Weekday

Weekend

Revenue

100k USD

500k USD

1M USD

2M USD

3M USD

Booking Status

Cancelled

Checked Out

On Drive

Revenue

1,708,771,220

Category

Leisure