
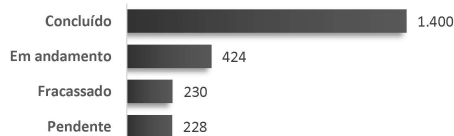


### PERCENTUAL DO STATUS DE ATENDIMENTO - ITEM



### STATUS DE ATENDIMENTO - ITEM



### TOTAL REQUISIÇÕES

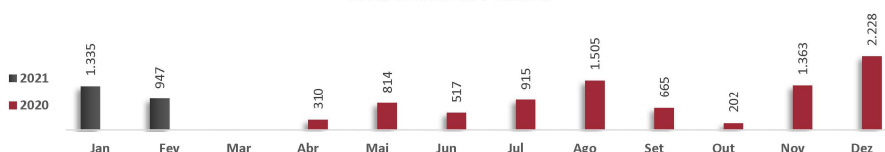
855

### TOTAL ITEM

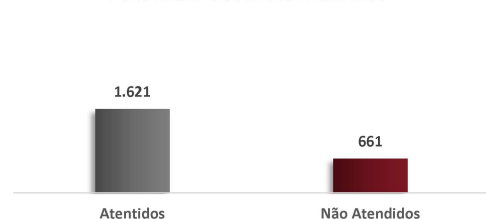
2.282

| Item         | 2021  | 2020  |        |
|--------------|-------|-------|--------|
| Total        | 2.282 | 8.519 | ▼ -73% |
| Concluído    | 1.400 | 7.071 | ▼ -80% |
| Em andamento | 424   | 66    | ▲ 542% |
| Pendente     | 228   | 0     | ▲ 100% |
| Fracassado   | 230   | 1.382 | ▼ -83% |

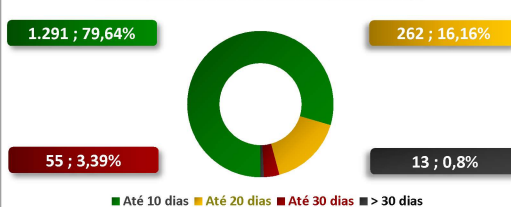
### ITENS RECEBIDOS POR MÊS



### ITENS ATENDIDOS X NÃO ATENDIDOS



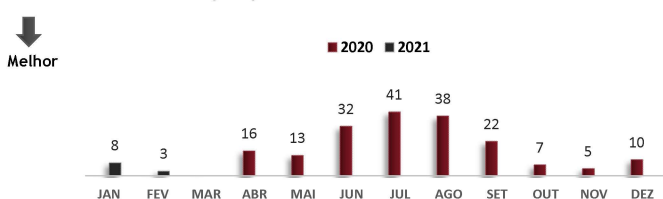
### REPRESENTATIVIDADE DE ITENS ATENDIDOS



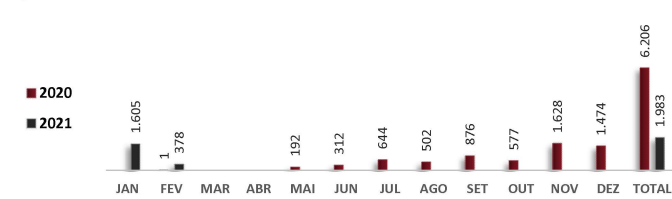
### MÉDIA FORNECEDORES

12

### TEMPO DE ATENDIMENTO (DIAS)



### QUANTIDADE DE ITENS COM PEDIDO



### REDUÇÃO DE CUSTO

2021 ▼ -79% Melhor ↑ % REPRES. PC ACIMA DO ESTIMADO % VAR.

Total RC: R\$ 4.793.563,66

R\$ 362.058,85

7,55%

R\$ 1.356.687,83

275%

2020

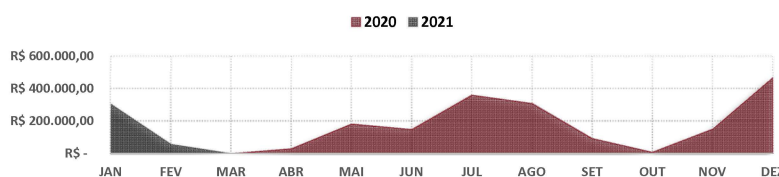
Total RC: R\$ 18.341.917,14

R\$ 1.748.207,21

9,53%

R\$ 6.638.892,79

280%



### REPROCESSAMENTO

2021 ● -100% Melhor ↓ % REPRES.

Total Item: 2.282

0

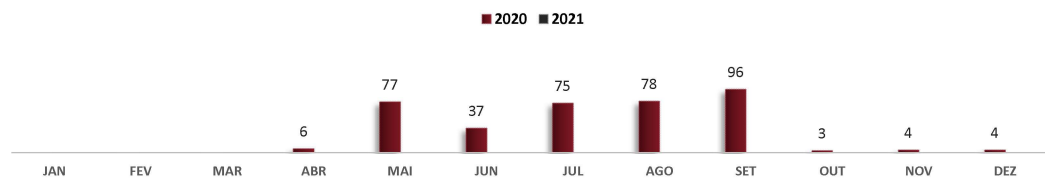
0,00%

2020

Total Item: 8.519

380

4,46%



### FRACASSADOS

2021 ● -83% Melhor ↓ % REPRES.

Total Item: 2.282

230

10,08%

2020

Total Item: 8.519

1.382

16,22%

