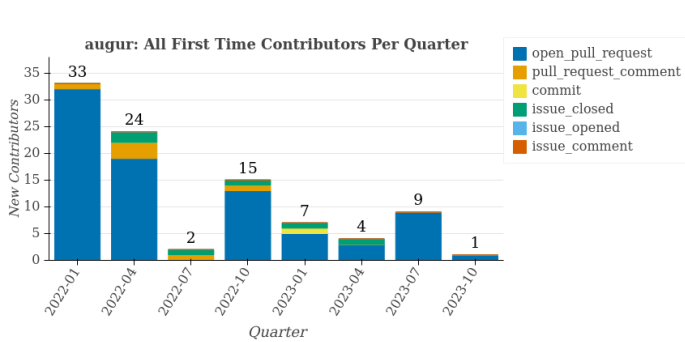
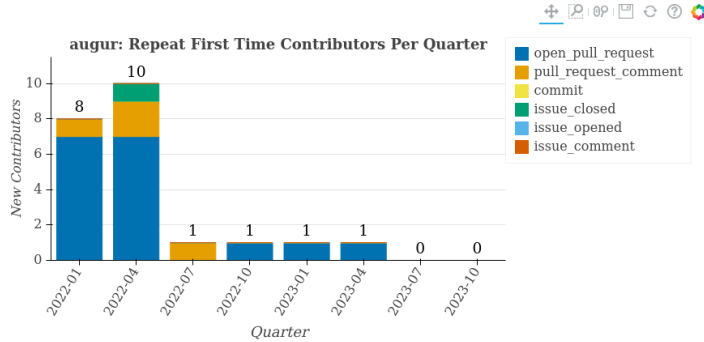


DEI Badge Report

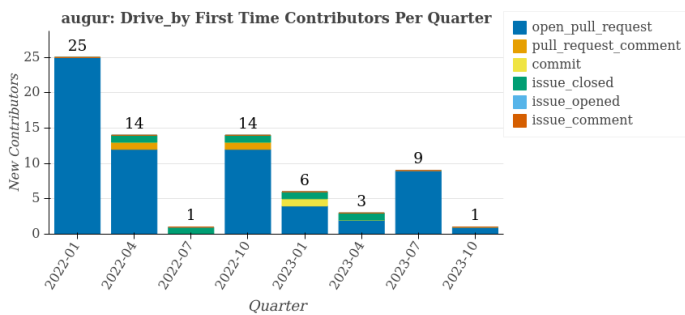
lorem ipsum DEI



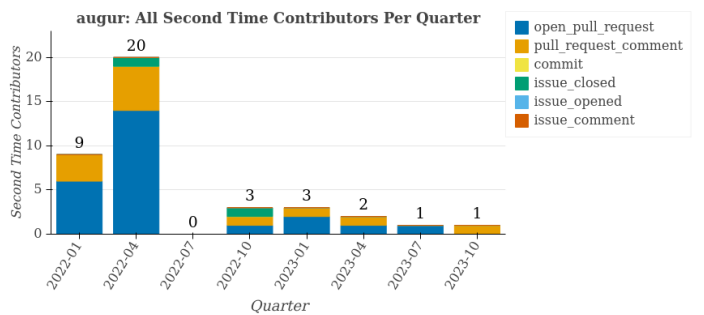
This graph shows all the first time contributors, whether they contribute once, or contribute multiple times. New contributors are individuals who make their first contribution in the specified time period.



This graph shows repeat contributors in the specified time period. Repeat contributors are contributors who have made 4 or more contributions in 365 days and their first contribution is in the specified time period. New contributors are individuals who make their first contribution in the specified time period.



This graph shows fly by contributors in the specified time period. Fly by contributors are contributors who make less than the required 4 contributions in 365 days. New contributors are individuals who make their first contribution in the specified time period. Of course, then, "All fly-by's are by definition first time contributors". However, not all first time contributors are fly-by's.



This graph shows the second contribution of all first time contributors in the specified time period.