

Overview of Sales Report 2014 -2017

Record Count
337
↑ 17.0%

Total Sales
103.7K
↑ 9.6%

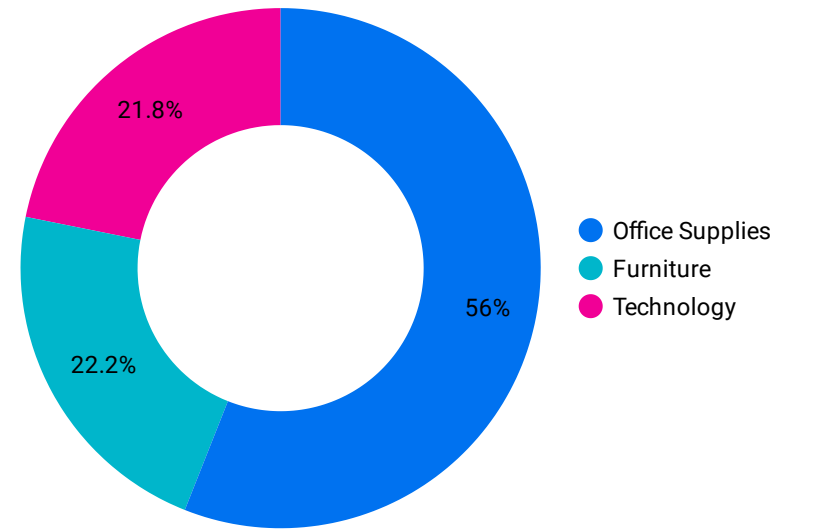
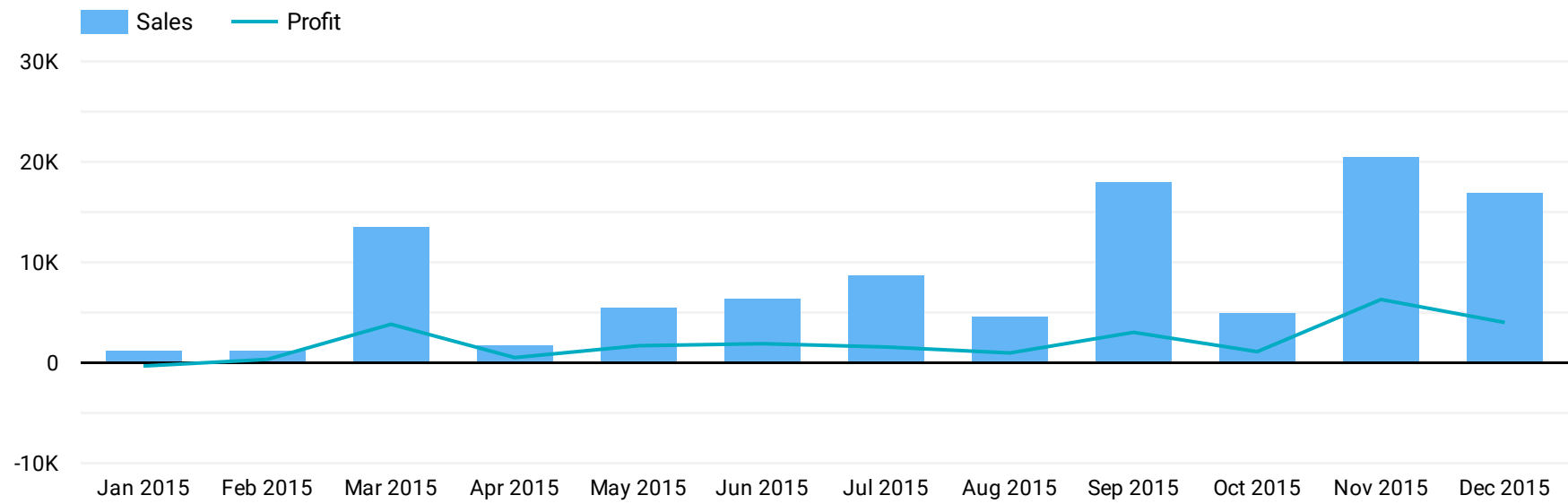
Total Profit
24.6K
↑ 20.9%

%Profit
23.7%
↑ 10.3%

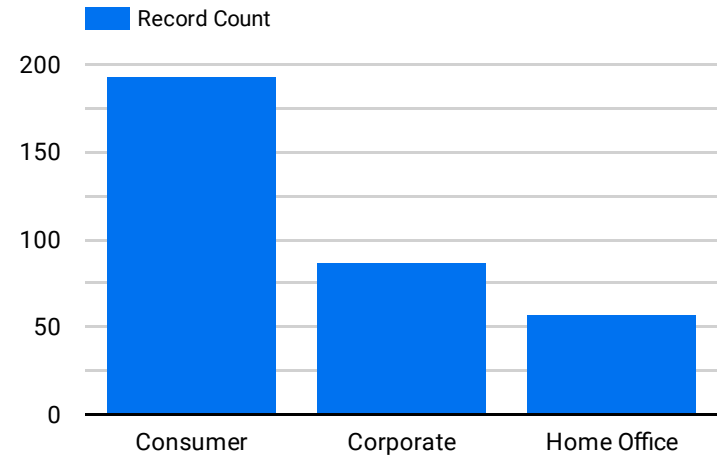
Total Quantity
1,241
↑ 13.1%

Jan 1, 2015 - Dec 31, 2015

State: Washington, New York (2)



| | Customer Name | Postal Code | City | State | Record Count | AvgSales | AvgProfit |
|----|-------------------|-------------|---------------|------------|--------------|----------|-----------|
| 1. | Peter Fuller | 10035 | New York City | New York | 10 | 767.82 | 54.33 |
| 2. | Naresj Patel | 10024 | New York City | New York | 10 | 338.56 | 80.01 |
| 3. | Tamara Manning | 13021 | Auburn | New York | 6 | 32.21 | 7.46 |
| 4. | Mark Packer | 10035 | New York City | New York | 5 | 333.8 | 42.18 |
| 5. | Tamara Willingham | 98105 | Seattle | Washington | 5 | 842.13 | 119.62 |
| 6. | Keith Dawkins | 10024 | New York City | New York | 5 | 1,170.1 | 501.82 |
| 7. | Dave Hallsten | 10035 | New York City | New York | 5 | 289.13 | 91.31 |



Overview of Sales Report 2014 -2017

Segment ▾

