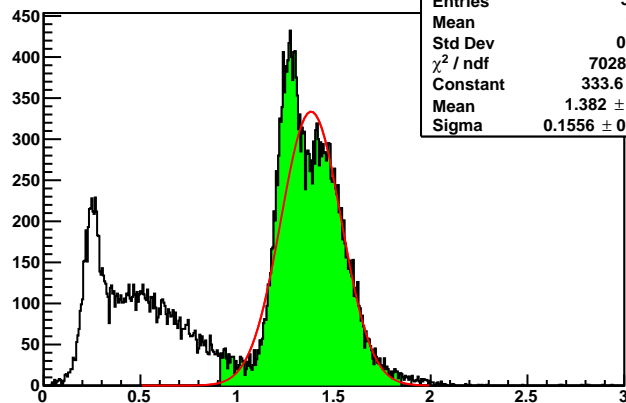
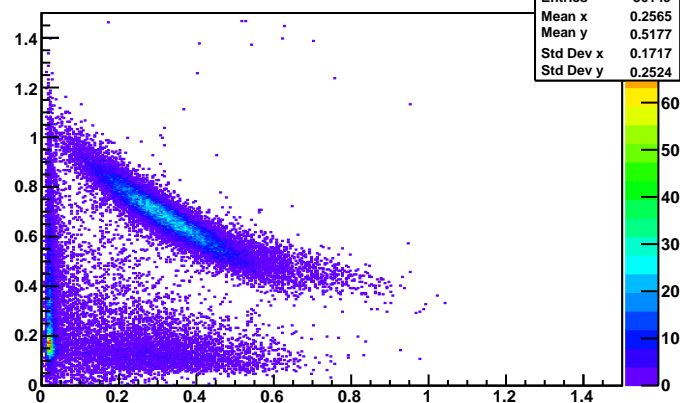
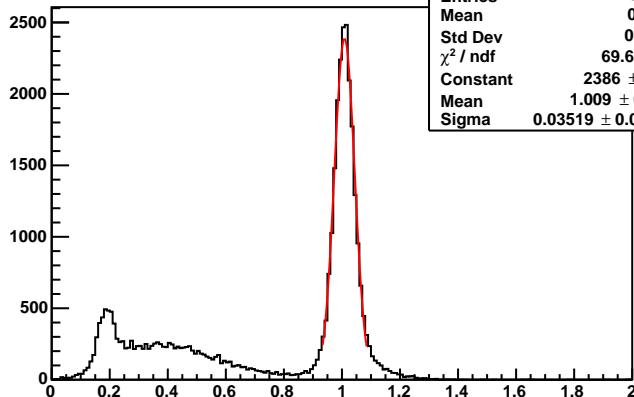


**Edep/P uncalibrated**

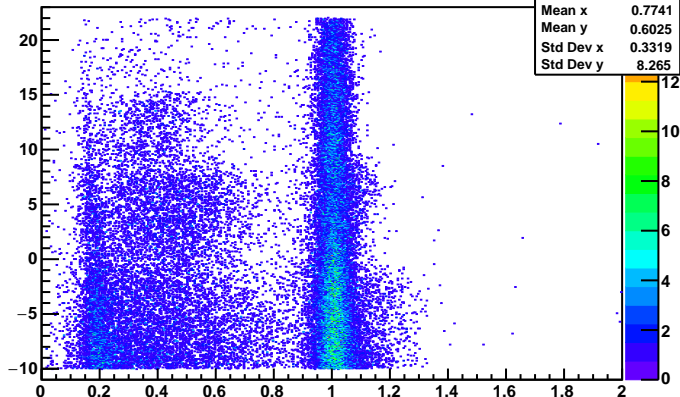
hEunc_copy	
Entries	36149
Mean	1.058
Std Dev	0.4726
$\chi^2 / \text{ndf}$	7028 / 247
Constant	$333.6 \pm 3.0$
Mean	$1.382 \pm 0.001$
Sigma	$0.1556 \pm 0.0009$

 **$E_{\text{SH}}$  versus  $E_{\text{PR}}$** 

hESHvsEPR	
Entries	36149
Mean x	0.2565
Mean y	0.5177
Std Dev x	0.1717
Std Dev y	0.2524

**Edep/P calibrated**

hEcal	
Entries	36149
Mean	0.7741
Std Dev	0.3319
$\chi^2 / \text{ndf}$	69.66 / 13
Constant	$2386 \pm 22.0$
Mean	$1.009 \pm 0.000$
Sigma	$0.03519 \pm 0.00025$

 **$\Delta P$  versus Edep/P**

hDPvsEcal	
Entries	36149
Mean x	0.7741
Mean y	0.6025
Std Dev x	0.3319
Std Dev y	8.265