


## Splash Screen




## 1-Main Scree



2-playing with computer screen

If you choice button "Single player" you move to this screen



### 3- multi player screen

If you choice button "multi player " you move to this screen

Tic Tac Toe " Multi Player"

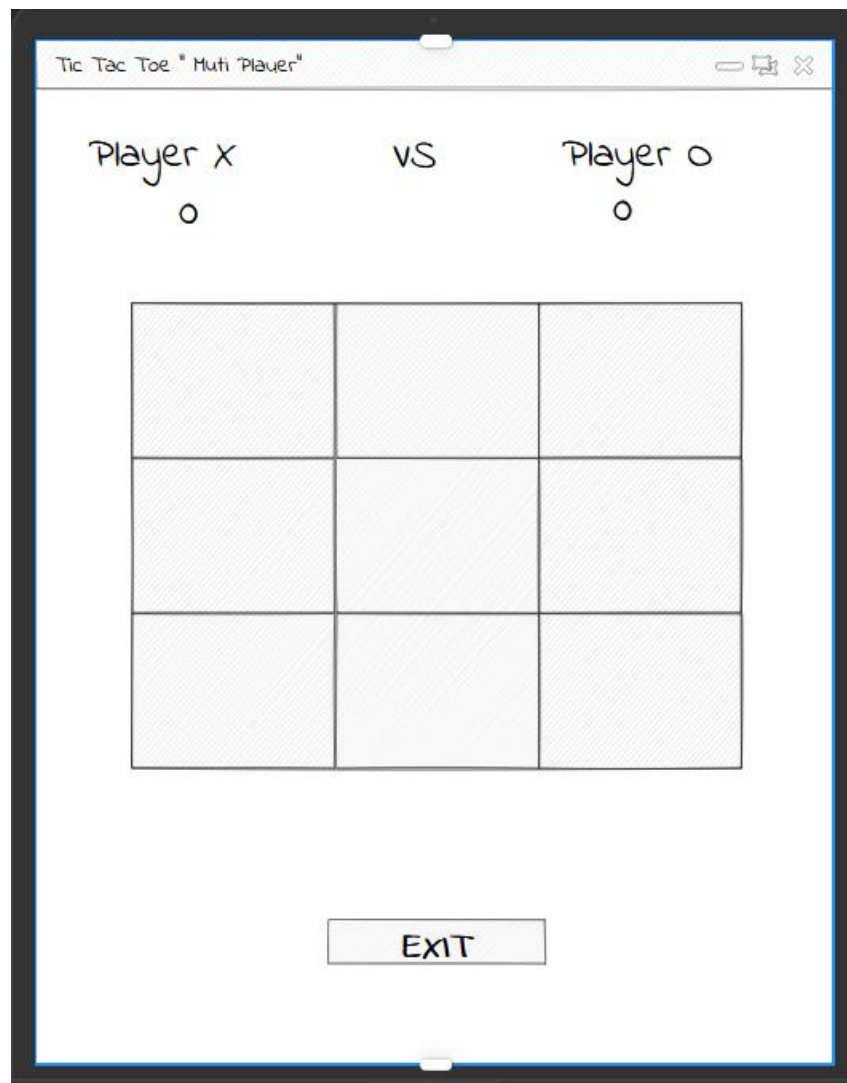
Player X

Player O

BACK START

4-playing with another player screen

If you choose button "start" in previous screen you move to this screen



5-connect screen

To start play online -> if choice button "online " you move to this screen

Tic Tac Toe "online"

Connect To game

Ip

valid

BACK CONNECT

6-way to connect screen

You login or signup to create account



7-login screen

You already have account



Tic Tac Toe "online"

Hello in Tic Tac Toe game  
Login to your account

Email

Password

BACK LOGIN

The image shows a login screen for a game titled "Tic Tac Toe 'online'". The window has a title bar with the game name and standard OS window controls (minimize, maximize, close). The main content area has a white background with a dark border. It displays a greeting "Hello in Tic Tac Toe game" and a prompt "Login to your account". Below this are two input fields: "Email" and "Password". At the bottom, there are two buttons labeled "BACK" and "LOGIN".

8- register screen

Create new account

Tic Tac Toe "online"

Player Name

VS

Player Name

o

o


EXIT

RECORD



9-client screen

Screen to see and choice the player you want to play with you

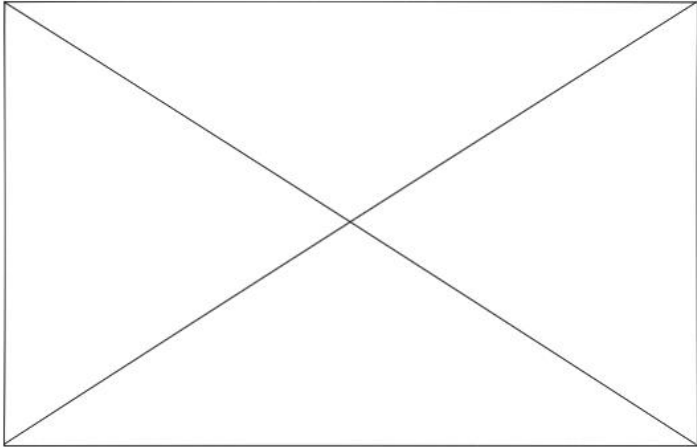
And it is content more details for game

New Screen

Tic Tac Toe "online" — 🖨 ✕

Name : \_\_\_\_\_ Score : \_\_\_\_\_

History Recorded Matches ladder Board



BACK

Available Players

PLAYER NAME	INVAT
PLAYER NAME	INVAT
PLAYER NAME	INVAT
PLAYER NAME	INVAT
PLAYER NAME	INVAT

Players in Game

PLAYER.N VS PLAYER.N
PLAYER.N VS PLAYER.N
PLAYER.N VS PLAYER.N

10- playing online screen

Start game with option record the game

