



# SALES DASHBOARD

2019  
2020

## Months

- ☐ January
- ☐ February
- ☐ March
- ☐ April
- ☐ May

## Weekd...

- ☐ Sunday
- ☐ Monday
- ☐ Tuesday
- ☐ Wednesday
- ☐ Thursday

## Product

Tout

## City

Tout



34,49M

REVENUE



209K

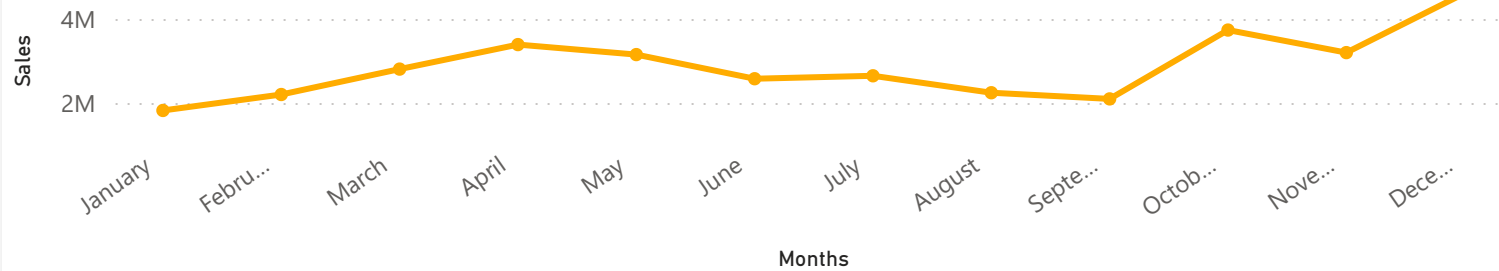
SALES QTY



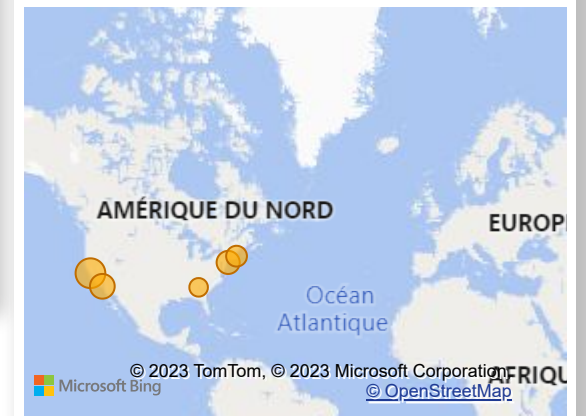
58,8 %

PROFIT MARGIN

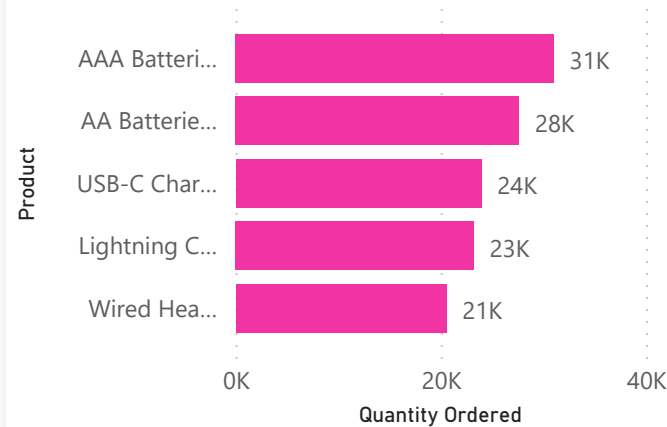
## Sales per Month



## Sales per City



## Top 5 best selling product



## Best selling products



## Sales per days

