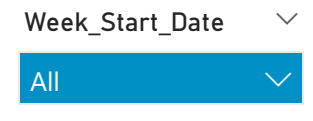



Credit Card Transaction Report



Revenue

57M

Total Interest

8.0M

Transaction Amount

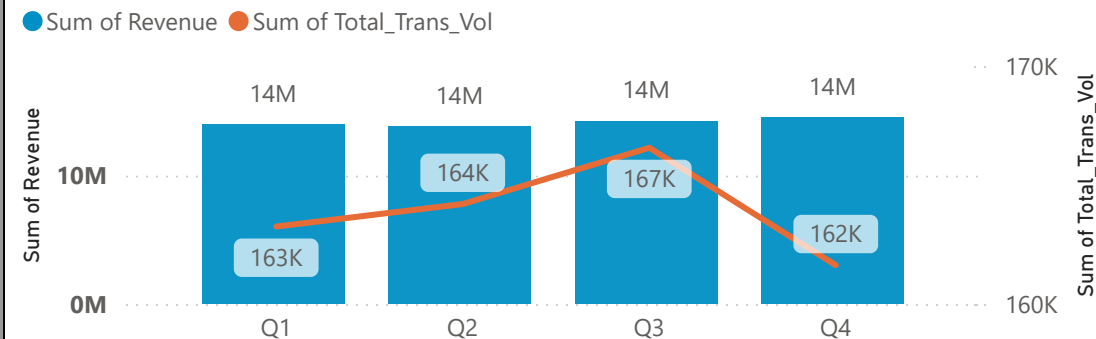
45.5M

Transaction Counts

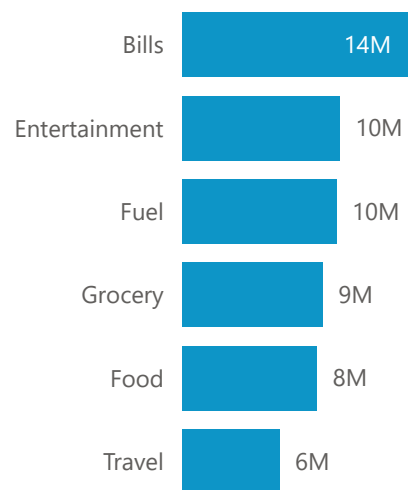
656K

Card_Category	Sum of Revenue	Sum of Interest_Earned	Sum of Total_Trans_Amt	Sum of Total_Trans_Vol
Blue	47188612	6614173	37840749	581338
Silver	5659109	821923	4647596	48599
Gold	2533682	384755	2091362	18224
Platinum	1135608	161629	953314	7490
Total	56517011	7982480	45533021	655651

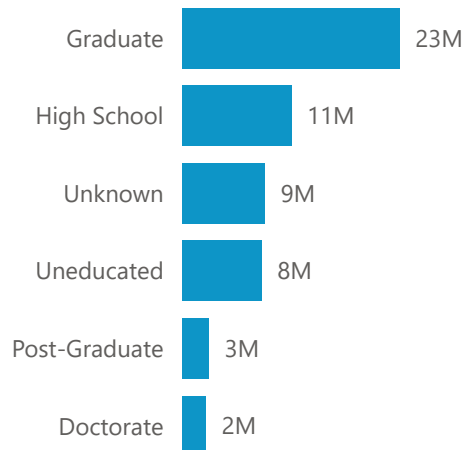
QTR Revenue and Total Transaction Count



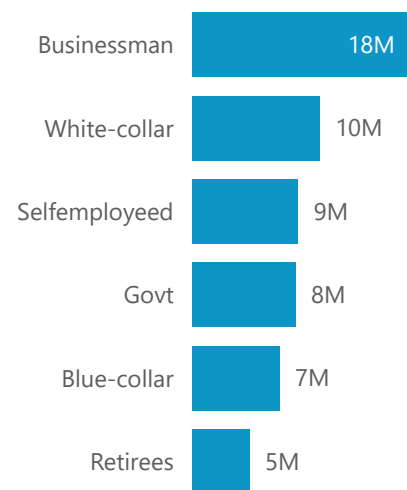
Revenue by Expenditure Type



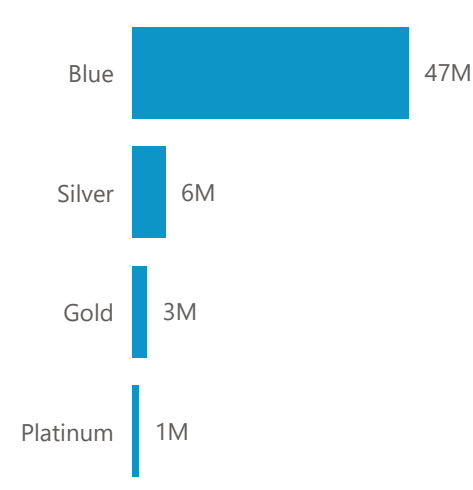
Revenue by Customer Education



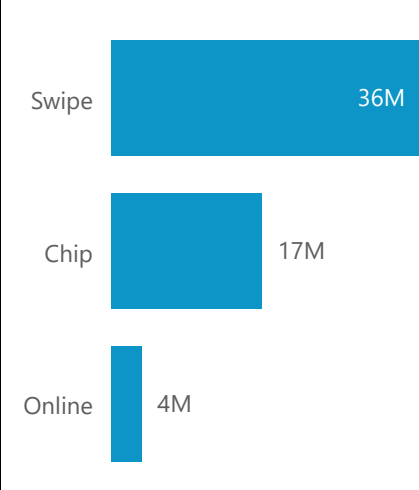
Revenue by Customer Job



Revenue by Card Type



Revenue by Use Chip



Credit Card Customer Report

Q4

Q3

Q2

Q1

M

F

Week_Start_Date

All

Revenue

57M

Total Interest

8.0M

Income

588M

CSS

3.19

Gold

Silver

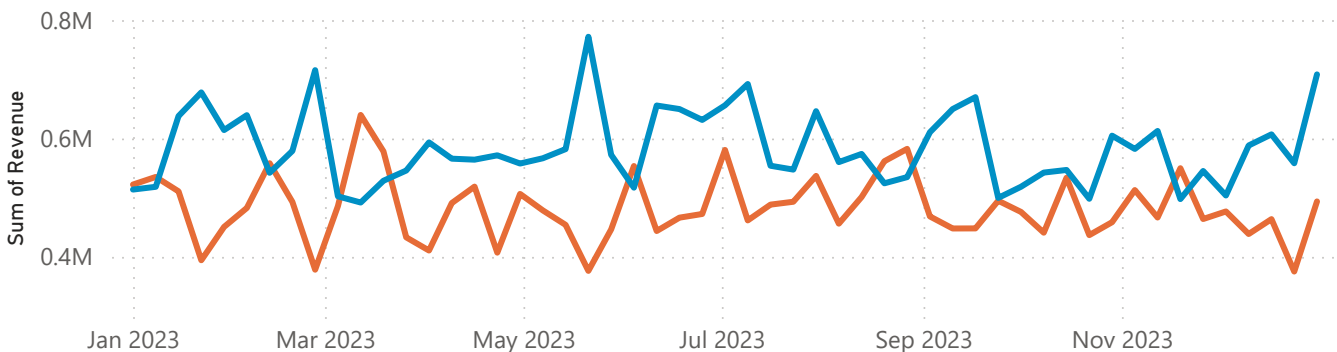
Blue

Platinum

Swipe

Online

Chip



Customer_Job

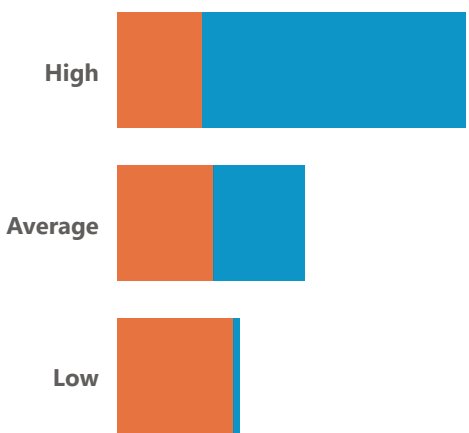
Sum of Revenue

Sum of Income

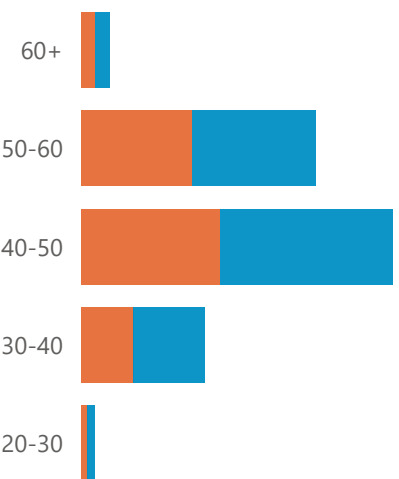
Sum of Interest_Earned

Businessman	17697472	190350431	2584604
White-collar	10283124	105618475	1464691
Selfemployeed	8542826	77659931	1141510
Govt	8335534	90834727	1182231
Blue-collar	7040606	73516911	967751
Retirees	4617448	49619308	641692
Total	56517011	587599783	7982480

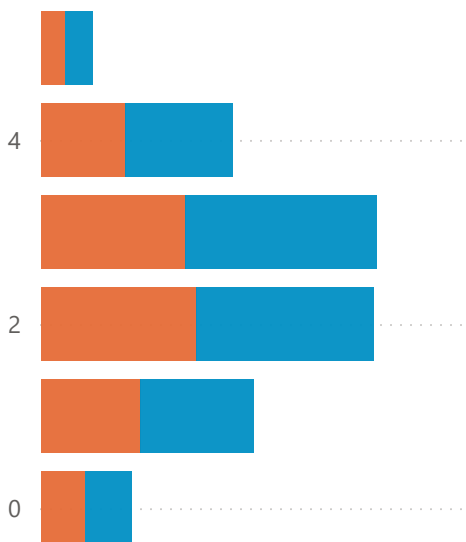
Revenue by Income Type



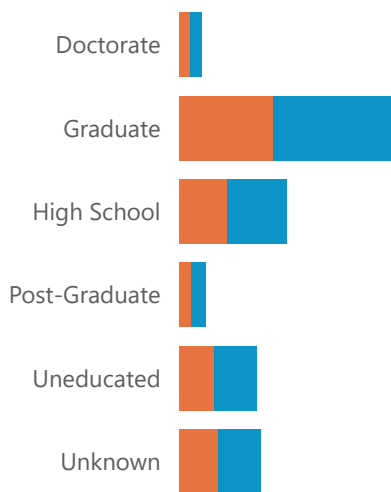
Revenue by Age Group



Revenue by No. of Dependents



Revenue by Education Level



Revenue by Marital Status

