

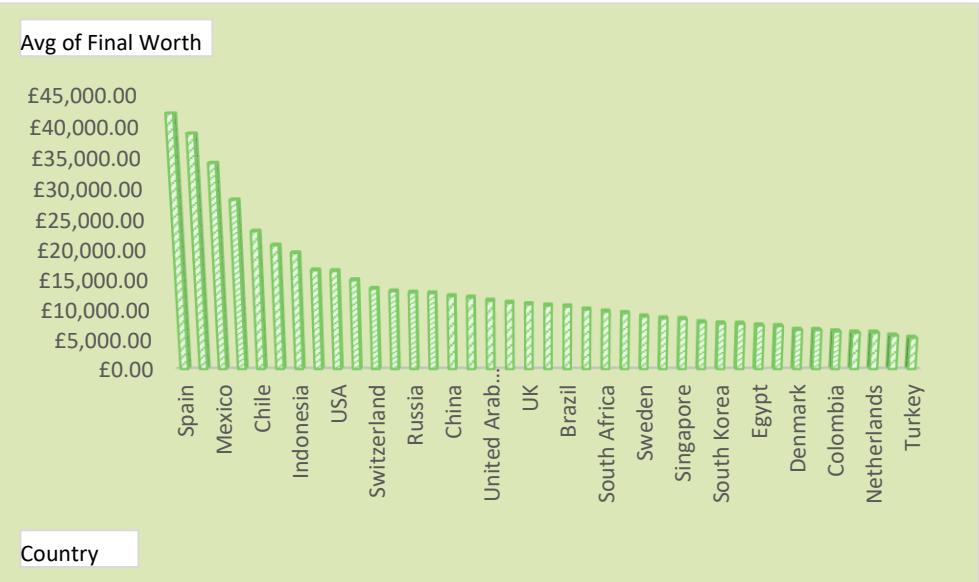
World Billionaires Statistics

Report 1

Average Final Worth of billionaires by Country

All values are in GBP £

Country	Avg of Final Worth
Spain	£42,100.00
Belgium	£38,900.00
Mexico	£34,175.00
France	£28,225.00
Chile	£23,100.00
Japan	£20,800.00
Indonesia	£19,525.00
India	£16,660.00
USA	£16,552.63
Canada	£15,016.67
Switzerland	£13,566.67
Australia	£13,150.00
Russia	£12,935.29
Germany	£12,810.00
China	£12,352.05
Austria	£12,100.00
United Arab Emirates	£11,583.33
Czech Republic	£11,233.33
UK	£10,986.36
Thailand	£10,780.00
Brazil	£10,600.00
Malaysia	£10,100.00
South Africa	£9,750.00
Nigeria	£9,500.00
Sweden	£8,916.67
New Zealand	£8,600.00
Singapore	£8,500.00
Philippines	£7,950.00
South Korea	£7,733.33
Norway	£7,700.00
Egypt	£7,400.00



Israel	£7,300.00
Denmark	£6,650.00
Italy	£6,628.57
Colombia	£6,400.00
Poland	£6,200.00
Netherlands	£6,200.00
Ukraine	£5,700.00
Turkey	£5,300.00

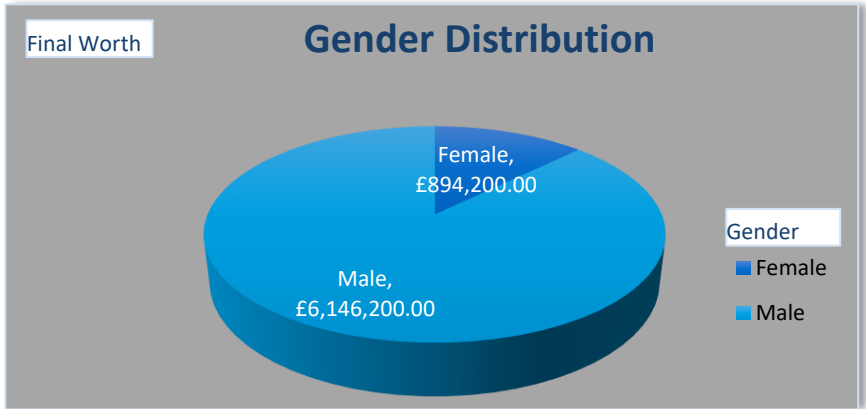
World Billionaires Statistics

Report 2

Gender distribution among the top 100 billionaires

All values are in GBP £

Gender	Final Worth
Female	£894,200.00
Male	£6,146,200.00
Grand Total	£7,040,400.00



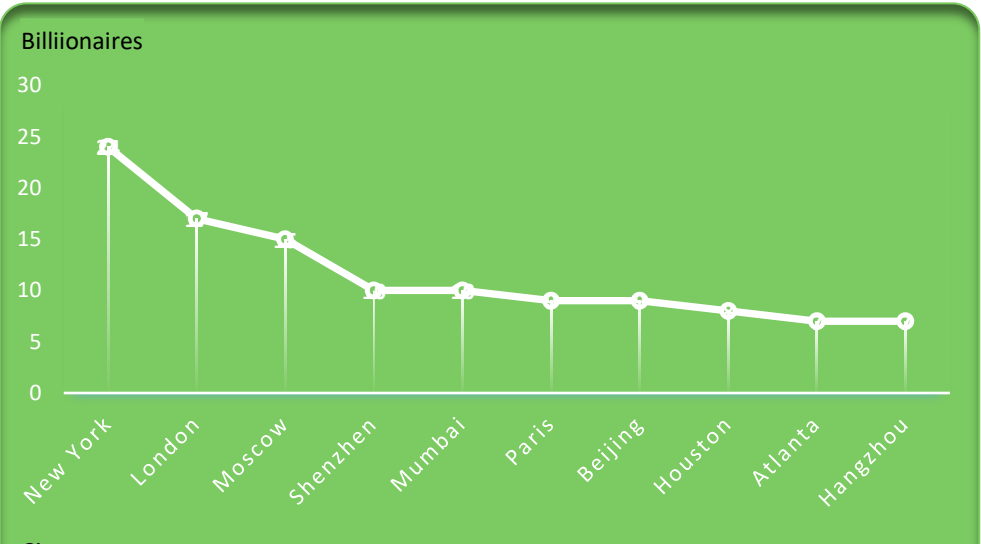
World Billionaires Statistics

Report 3

Top 10 cities with the highest number of billionaires.

All values are in Numbers

City	Billionaires
New York	24
London	17
Moscow	15
Shenzhen	10
Mumbai	10
Paris	9
Beijing	9
Houston	8
Atlanta	7
Hangzhou	7



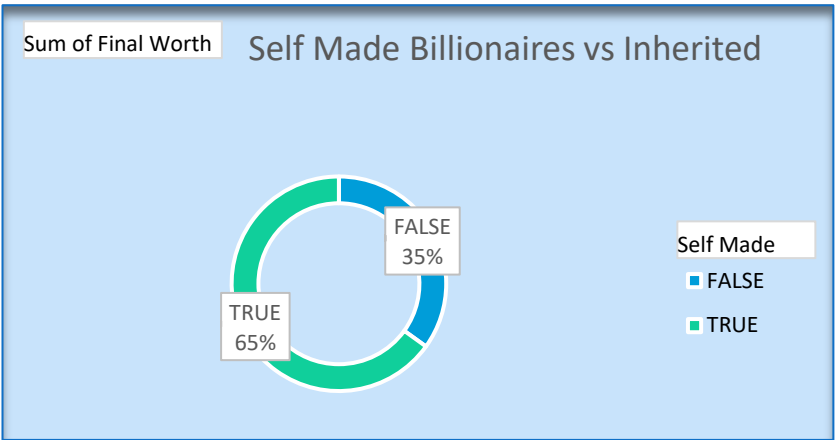
World Billionaires Statistics

Report 4

Self-made versus those who inherited their wealth

All values are in GBP £

Self Made	Sum of Final Worth
FALSE	£2,459,700.00
TRUE	£4,580,700.00
Grand Total	£7,040,400.00



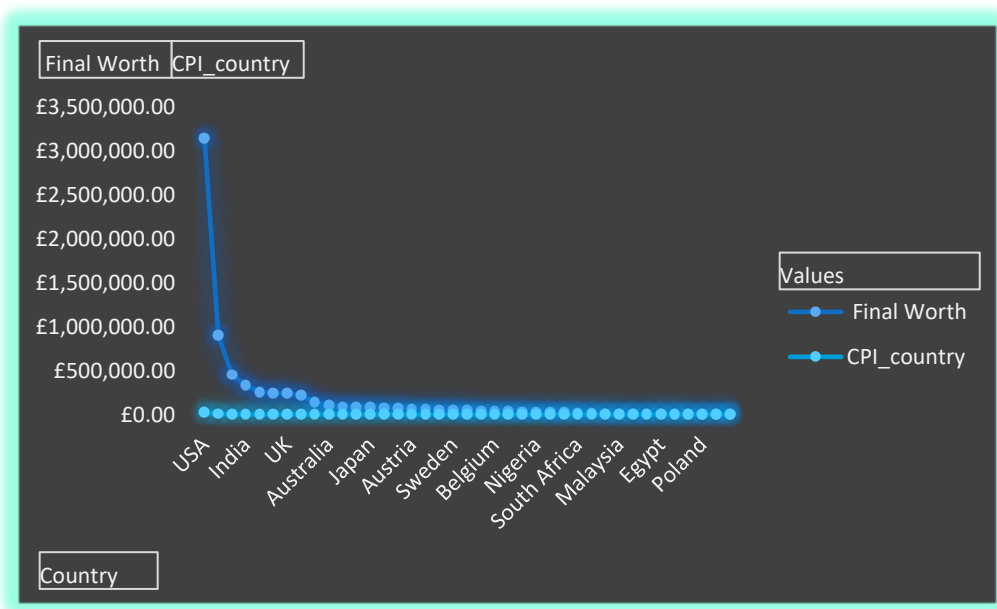
World Billionaires Statistics

Reoirt - 5

CPI_country (Consumer Price Index) relate to the Final Worth of billionaires in different countries

All values are in GBP £

Country	Final Worth	CPI_country
USA	£3,145,000.00	22275.6
China	£901,700.00	9130.84
France	£451,600.00	1760.8
India	£333,200.00	3608.8
Germany	£256,200.00	2257
Switzerland	£244,200.00	1791.9
UK	£241,700.00	2631.64
Russia	£219,900.00	3072.75
Mexico	£136,700.00	566.16
Australia	£105,200.00	958.4
Canada	£90,100.00	700.56
Spain	£84,200.00	221.92
Japan	£83,200.00	421.92
Indonesia	£78,100.00	604.72
United Arab Emirates	£69,500.00	687.12
Austria	£60,500.00	590.3
Singapore	£59,500.00	800.87
Thailand	£53,900.00	566.35



Sweden	£53,500.00	663.06
Italy	£46,400.00	774.34
Denmark	£39,900.00	662.1
Belgium	£38,900.00	117.11
Czech Republic	£33,700.00	349.44
Israel	£29,200.00	432.6
Nigeria	£28,500.00	802.53
South Korea	£23,200.00	345.48
Chile	£23,100.00	131.91
South Africa	£19,500.00	317.86
Philippines	£15,900.00	259.22
Brazil	£10,600.00	167.4
Malaysia	£10,100.00	121.46
New Zealand	£8,600.00	114.24
Norway	£7,700.00	120.27
Egypt	£7,400.00	288.57
Colombia	£6,400.00	140.95
Netherlands	£6,200.00	115.91
Poland	£6,200.00	114.11
Ukraine	£5,700.00	281.66
Turkey	£5,300.00	234.44

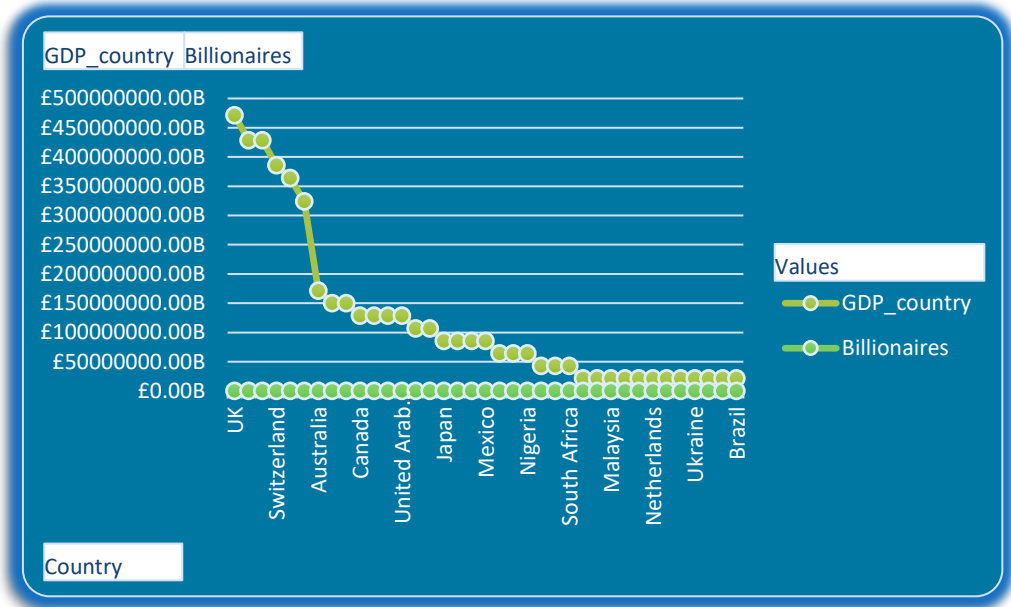
World Billionaires Statistics

Reoirt - 6

A country with the highest GDP_country but the lowest number of billionaires (Less than 70 Billionaires)

All values are in GBP £

Country	GDP_country	Billionaires
UK	£471409400.00B	22
Germany	£428554000.00B	20
India	£428554000.00B	20
Switzerland	£385698600.00B	18
Russia	£364270900.00B	17
France	£324131018.27B	16
Australia	£171421600.00B	8
Singapore	£149993900.00B	7
Italy	£149993900.00B	7
Canada	£128566200.00B	6
Sweden	£128566200.00B	6
Denmark	£128566200.00B	6
United Arab Emirates	£128566200.00B	6
Thailand	£107138500.00B	5
Austria	£107138500.00B	5
Japan	£85710800.00B	4
Indonesia	£85710800.00B	4
Israel	£85710800.00B	4
Mexico	£85710800.00B	4
South Korea	£64283100.00B	3
Czech Republic	£64283100.00B	3
Nigeria	£64283100.00B	3
Spain	£42855400.00B	2
Philippines	£42855400.00B	2
South Africa	£42855400.00B	2



Belgium	£21427700.00B	1
Chile	£21427700.00B	1
Malaysia	£21427700.00B	1
Norway	£21427700.00B	1
Egypt	£21427700.00B	1
Netherlands	£21427700.00B	1
Turkey	£21427700.00B	1
New Zealand	£21427700.00B	1
Ukraine	£21427700.00B	1
Poland	£21427700.00B	1
Colombia	£21427700.00B	1
Brazil	£21427700.00B	1
Grand Total	£4523960218.27B	212

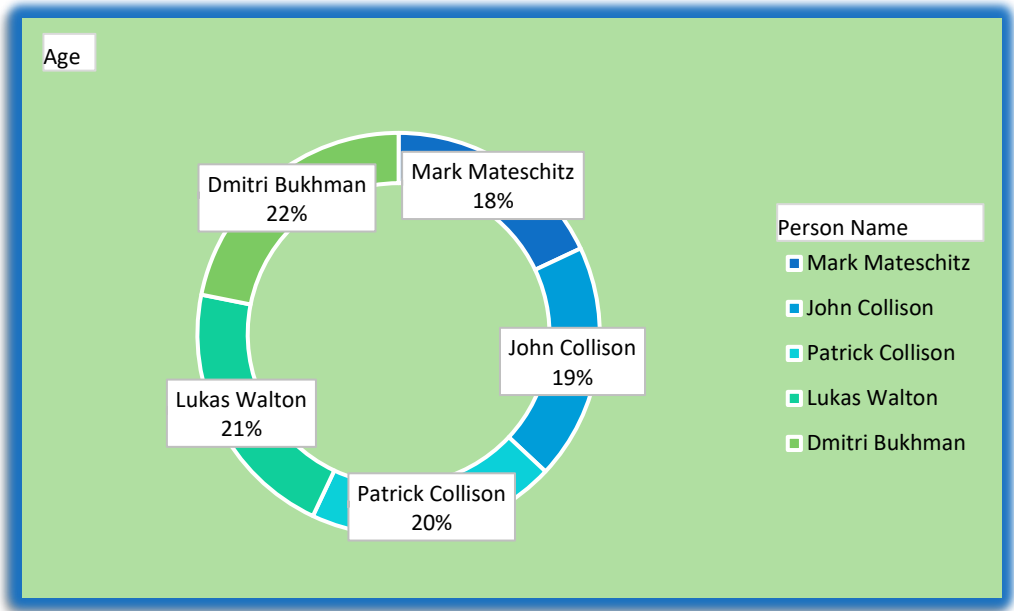
World Billionaires Statistics

Reoirt - 7

Top 5 Youngest Billionaires by Age

All values are in Age

Billionaire	Age
Mark Mateschitz	32
John Collison	34
Patrick Collison	36
Lukas Walton	38
Dmitri Bukhman	39



World Billionaires Statistics

Reoirt - 8

How does the **Source** of wealth differ across the top 10 richest billionaires?

All values are in GBP £

Billionaire Source of Income	Final Worth
Bernard Arnault & family	
Fashion & Retail	£211,000.00
Elon Musk	
Automotive	£180,000.00
Jeff Bezos	
Technology	£114,000.00
Larry Ellison	
Technology	£107,000.00
Warren Buffett	
Finance & Investments	£106,000.00
Bill Gates	
Technology	£104,000.00
Michael Bloomberg	
Media & Entertainment	£94,500.00
Carlos Slim Helu & family	
Telecom	£93,000.00
Mukesh Ambani	
Diversified	£83,400.00
Steve Ballmer	
Technology	£80,700.00
Grand Total	£1,173,600.00

