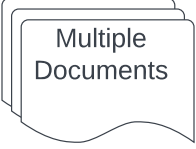
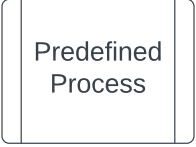

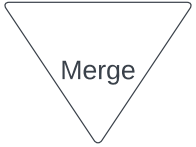


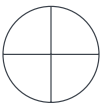



Symbols	Description
	<b>Represents multiple documents in the process</b>
	<b>This shape commonly depicts sub-processes(or subroutines in programming flowcharts)</b>
	<b>Pretty self explanatory - the Document flowchart symbol is for a process step that produces a document.</b>
	<b>Shows the merging of multiple processes or information into one</b>
	<b>Represents material or information entering or leaving the system such as customer order (input) or a product (output).</b>
	<b>Manual Operations flowchart shapes show which process steps are not automated. In data processing flowcharts</b>
	<b>The logical Or symbol shows when a process diverges - usually for more than 2 branches</b>
	<b>Off-Page Connector shows continuation of a process flowchart onto another page</b>

Represents multiple documents in the process