

Hagamos una prueba rápida. Debes responder al menos 7 preguntas de manera correcta para aprobar

[Volver a la ruta de aprendizaje](https://developer.android.com/courses/pathways/android) (https://developer.android.com/courses/pathways/android)


1. What is Jetpack Compose?

- ☒ A Modern toolkit to develop Android UI ✔ ¡Correcto!
- ☐ Toolkit to design libraries
- ☐ Database Interface
- ☐ Plugin to build APK

2. Composable functions are the basic building block of Compose.

- ☒ True ☒ ¡Correcto!
- ☐ False

3. What annotation is used to annotate a Composable function?

- ☐ @Annotation
- ☐ @ComposableFunction
- ☒ @Composable  ¡Correcto!
- ☐ @Preview

4. The three basic standard layout elements in Compose are

Selecciona todas las respuestas que consideres correctas.

☒ Column ☒ ¡Correcto!

☒ Row ☒ ¡Correcto!

☐ Text

☒ Box ☒ ¡Correcto!

5. What is the tool window for importing, creating, managing, and using resources in your app?

☐ Application Manager

☒ Resource Manager ☒ ¡Correcto!

☐ Resource Tool

☐ Layout Manager

6. Which class is an automatically generated class by Android that contains the IDs of all resources in the project.


☐ The `Android` class

☐ The `Resource` class


☒ The `R` Class ☒ ¡Correcto!

☐ The `ResourceID` class

7. Which function is used is to load a drawable image resource.

- ☐ The `stringResource()` function
- ☒ The `painterResource()` function  ¡Correcto!
- ☐ The `ImageResource()` function
- ☐ The `loadResource()` function


8. What is the function parameter used to add accessibility text, used by talkback?

- ☐ `accessibilityText`
- ☐ `contentText`
- ☐ `accessibilityDescription`
- ☒ `contentDescription`  ¡Correcto!

9. The Box layout stacks the UI elements on top of one another.

- ☒ True  ¡Correcto!
- ☐ False

10. What parameter is used to align the child element to the beginning of the parent?


- ☐ `Alignment.End`
- ☐ `Alignment.Begin`
- ☒ `Alignment.Start`  ¡Correcto!
- ☐ `Alignment.Top`

Results

Tu puntuación es **10 de 10**. ¡Felicitaciones! Aprobaste el cuestionario.

¡Obtuviste la insignia **Cómo crear un diseño básico** !

Se agregó la insignia a tu perfil.



Compartir



[Volver a la ruta de aprendizaje](https://developer.android.com/courses/) (https://developer.android.com/courses/

[Ver perfil](https://developers.google.com/profile/u/1062470462273075372) (https://developers.google.com/profile/u/1062470462273075372

<https://developer.android.com/courses/quizzes/android-basics-compose-unit-1-pathway-3/Build-a-basic-layout?hl=es-419&continue=https%3A%2...> 5/5