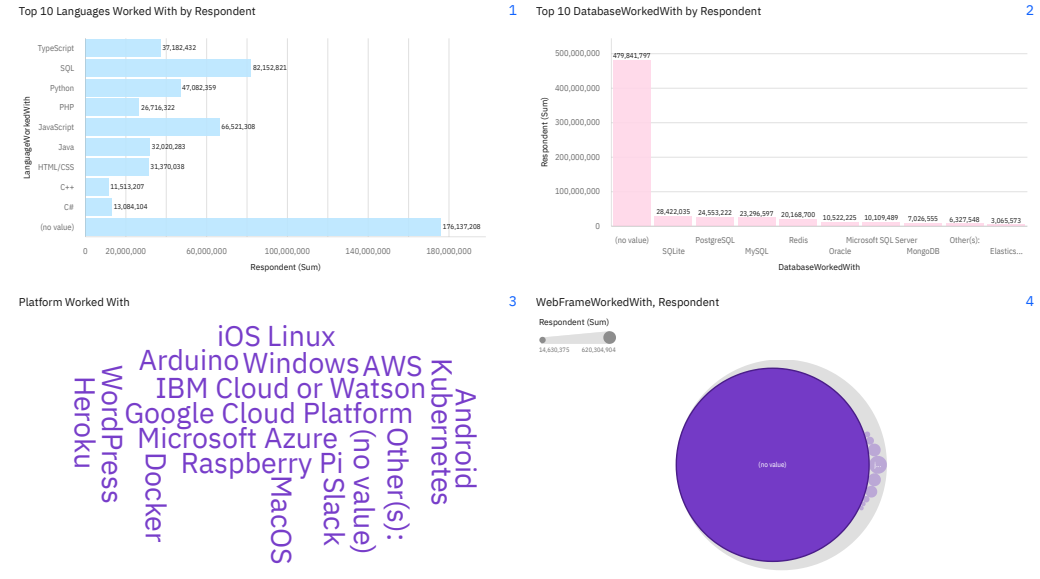


Current Technology Usage



Filter(s) applied to the visualization(s) on the previous page:

Widget 1

WebFrameWorkedWith Includes: (no value)  
Respondent Top 10

Widget 2

WebFrameWorkedWith Includes: (no value)  
Respondent Top 10

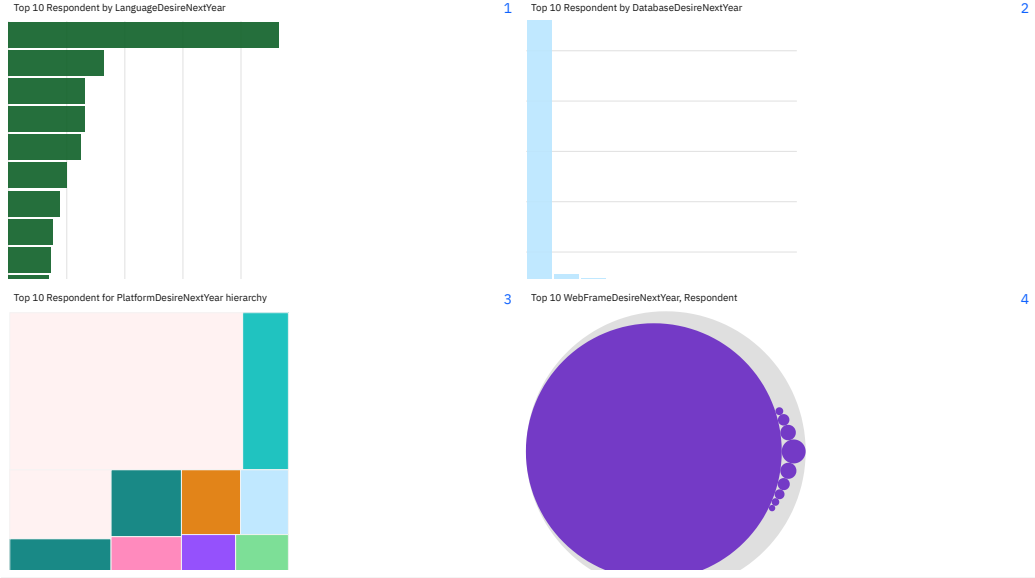
Widget 3

WebFrameWorkedWith Includes: (no value)

Widget 4

WebFrameWorkedWith Includes: (no value)  
Respondent Top 10

Future Technology Trend



Filter(s) applied to the visualization(s) on the previous page:

Widget 1

Respondent Top 10

Widget 2

Respondent Top 10

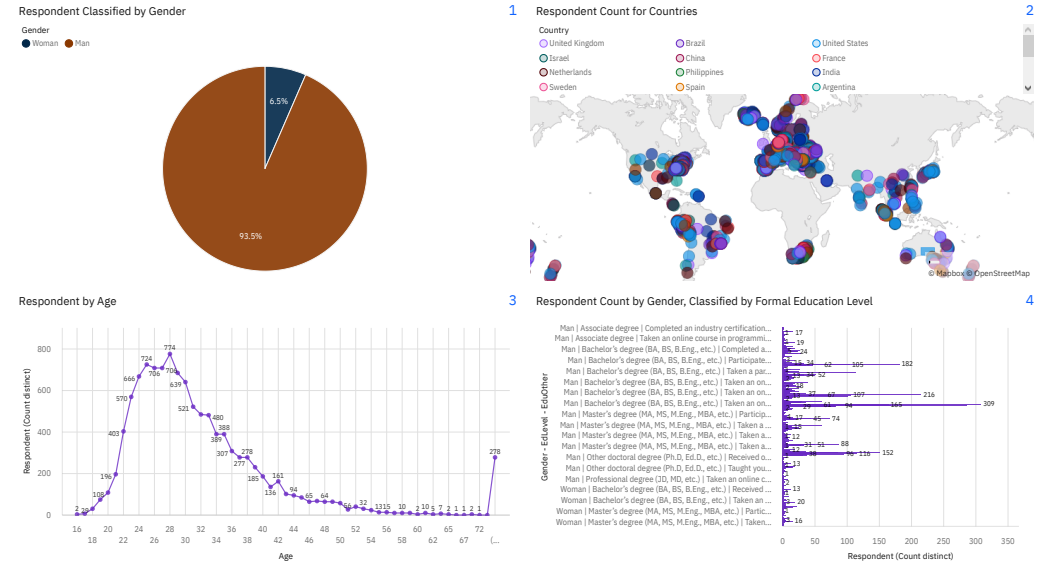
Widget 3

Respondent Top 10

Widget 4

Respondent Top 10

Demographics



Filter(s) applied to the visualization(s) on the previous page:

Widget 1

Gender Includes: Man, Woman

Widget 2

Gender Includes: Man, Woman

Widget 3

Gender Includes: Man, Woman

Widget 4

EdLevel Includes: Bachelor’s degree (BA, BS, B.Eng., etc.), Master’s degree (MA, MS, M.Eng., MBA, etc.), Other doctoral degree (Ph.D, Ed.D., etc.), Professional degree (JD, MD, etc.), Associate degree

Gender Includes: Man, Woman