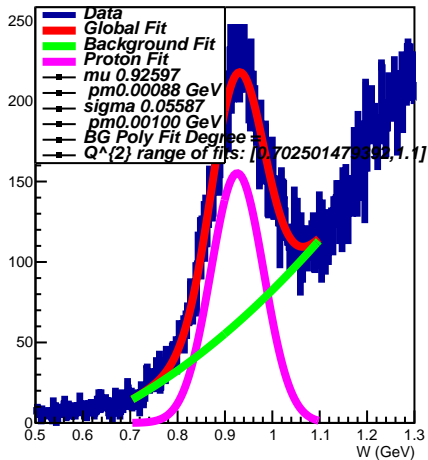
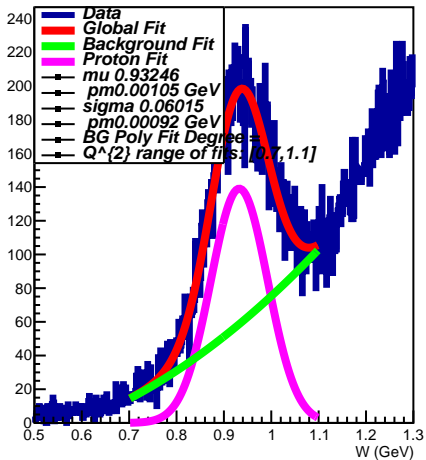
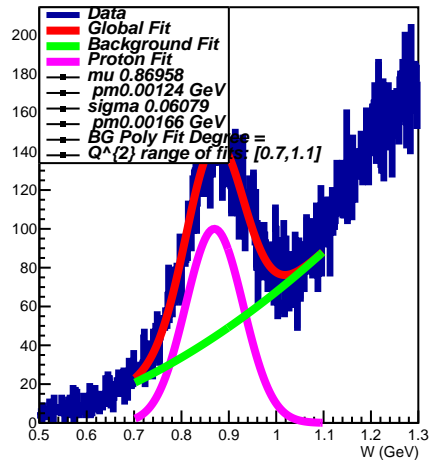
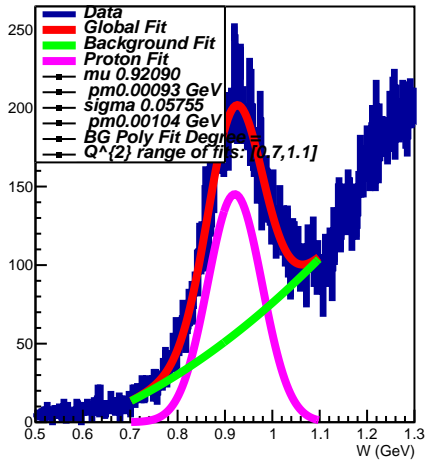
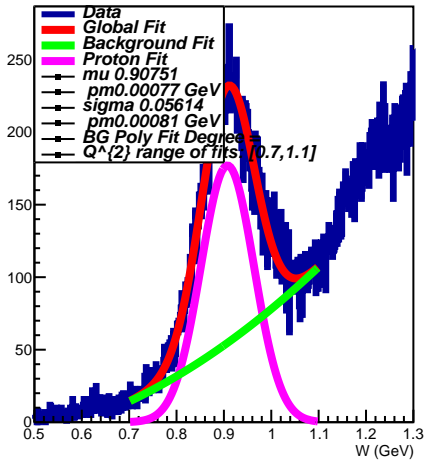


Sector 1 W ( $Q^2$  1-10  $\text{GeV}^2$ )Sector 2 W ( $Q^2$  1-10  $\text{GeV}^2$ )Sector 3 W ( $Q^2$  1-10  $\text{GeV}^2$ )Sector 4 W ( $Q^2$  1-10  $\text{GeV}^2$ )Sector 5 W ( $Q^2$  1-10  $\text{GeV}^2$ )Sector 6 W ( $Q^2$  1-10  $\text{GeV}^2$ )