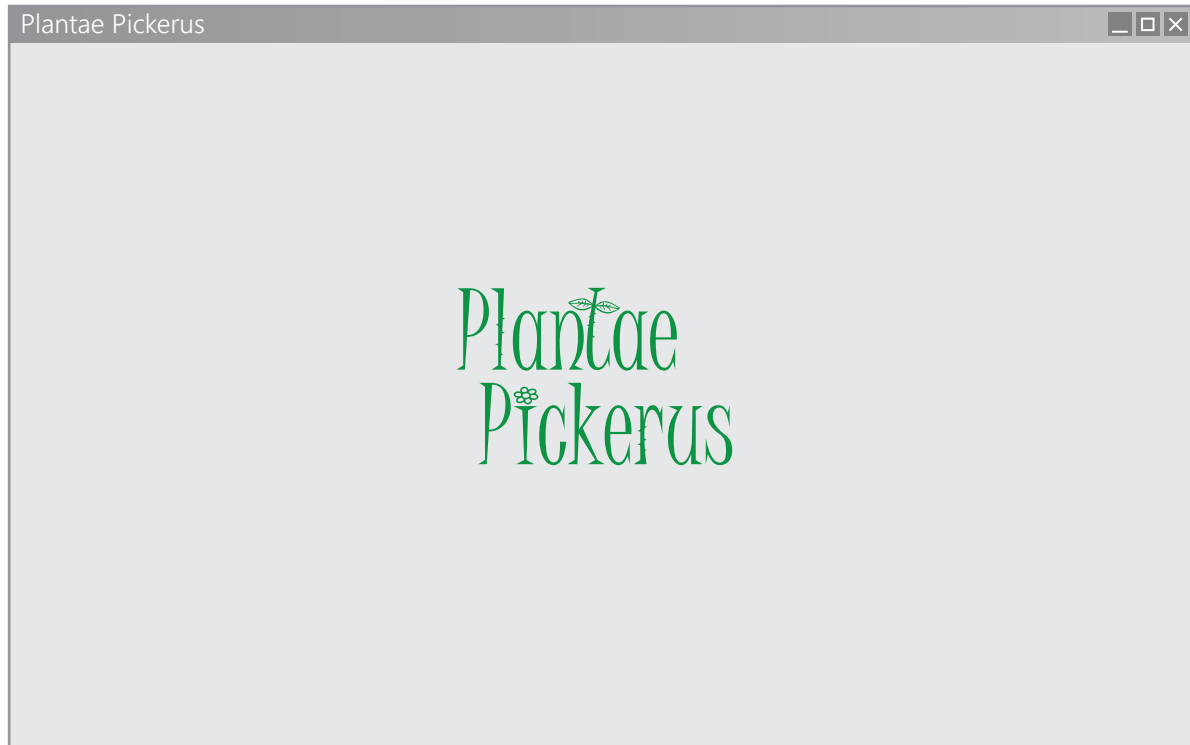


## Splash Screen / Intro



# Login Screen

Plantae Pickerus

— □ ×

Login

username:

password:

Login

No account?

Create an account

## Create an Account

Plantae Pickerus

Create an Account

Enter details below and click "submit"

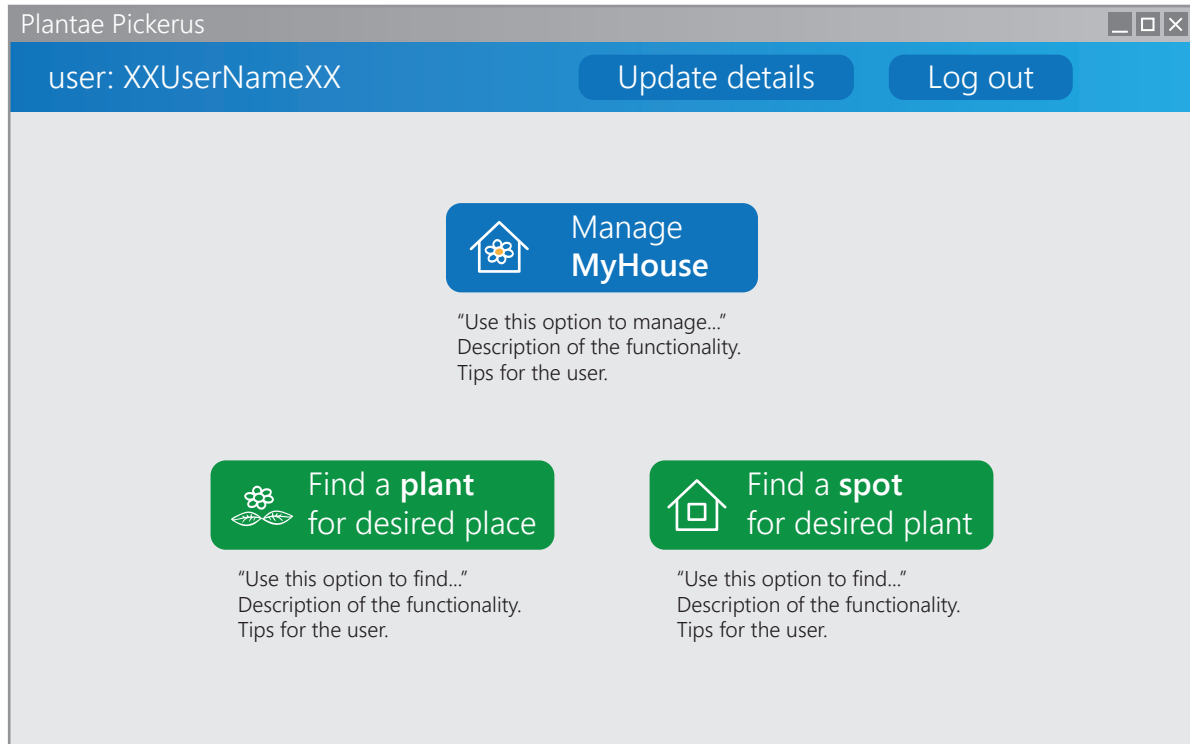
e-mail address:

password:

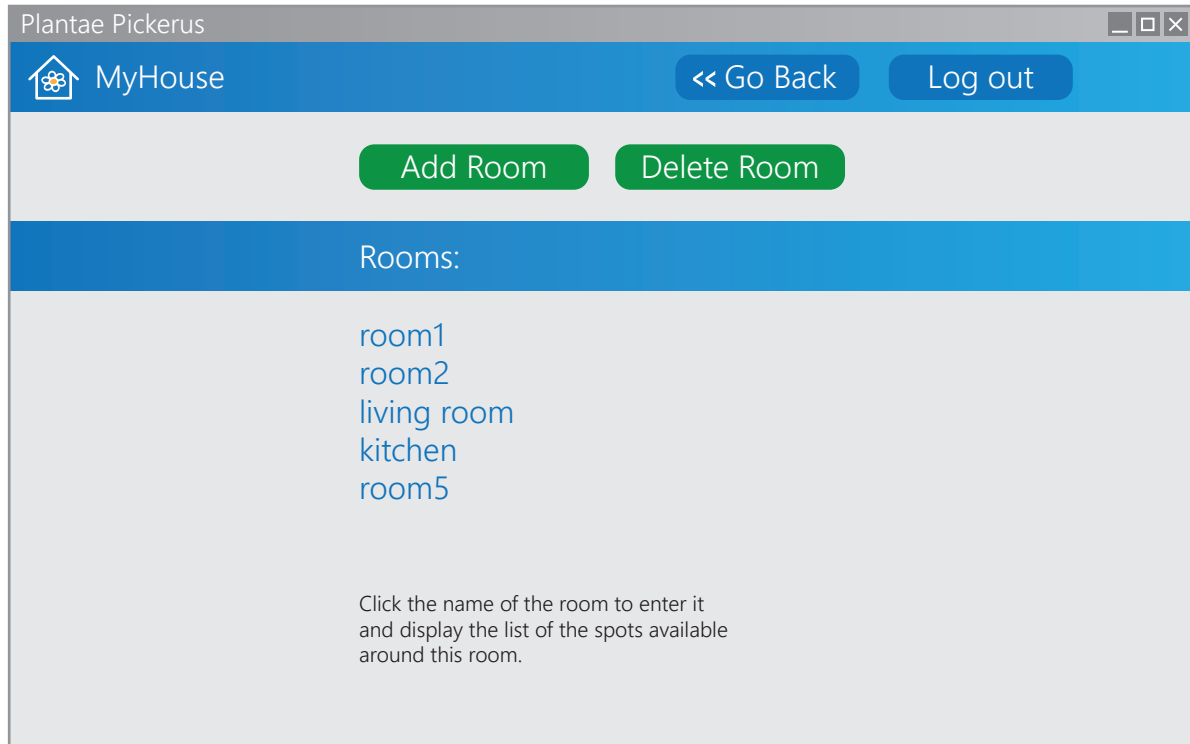
username:

additional details:

# MAIN Screen




# My House



# Room View

Plantae Pickerus

 MyHouse: Room view

<< Go Back

Log out

living room

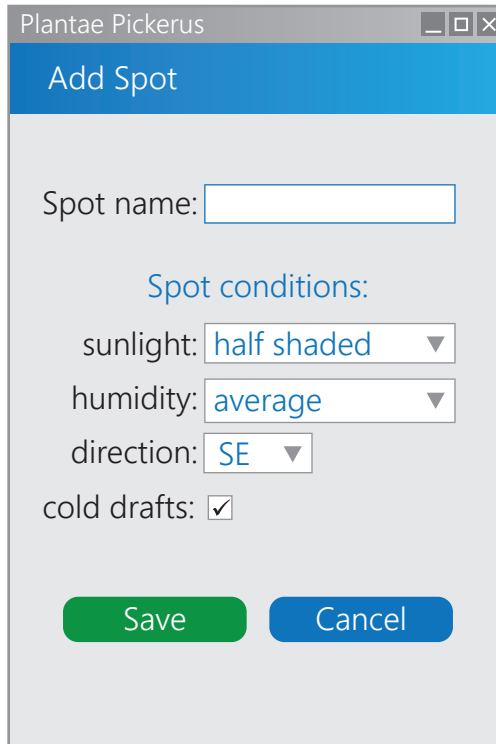
Add Spot

Delete Spot

Spots:

windowsill1	▶	plant1
windowsill2	▶	plant2
windowsill3	▶	(empty)
left corner	▶	(empty)
shelf top	▶	(empty)
shelf bottom	▶	(empty)

## Add Spot pop-up window




The image shows a screenshot of a software window titled "Plantae Pickerus". Inside the window is a sub-window titled "Add Spot". The "Add Spot" window has a light gray background and a blue header bar. It contains the following elements:

- A text label "Spot name:" followed by an empty text input field.
- A section header "Spot conditions:" in blue text.
- A label "sunlight:" followed by a dropdown menu showing "half shaded".
- A label "humidity:" followed by a dropdown menu showing "average".
- A label "direction:" followed by a dropdown menu showing "SE".
- A label "cold drafts:" followed by a checked checkbox.
- At the bottom, there are two buttons: a green "Save" button and a blue "Cancel" button.

## Find a spot (for the plant)


Plantae Pickerus

 Find a **spot** for desired plant


[<< Go Back](#)

[Log out](#)

Enter name of the plant:

 Find

Plantae Pickerus




Sorry, not found.  
Please check the spelling



## Find a plant (for the spot)

Plantae Pickerus

 Find a **plant** for desired place

<< Go Back

Log out

spot: living room: shelf top

Expectations of wanted plant:

type of the plant: small tree

desired size: big

blooming: ☒

growing speed: moderate

Submit