

# Long Title

Subtitle

**Yannis Galanakis**

University of Kent

February 2021

## » Usage

Simply include the following code in your preamble:

```
\usetheme{Nord}
```

By default, the appearance is in dark theme, however you can actively choose a either a light or a dark theme.

```
\usetheme[style=light]{Nord}
```

```
\usetheme[style=dark]{Nord}
```

## » Defined Colors

This is a subtitle

Polar Night NordDarkBlack  
NordMediumBlack NordBrightBlack

Snow Storm NordWhite NordBrightestWhite  
NordBrightestWhite

Forest NordCyan NordBrightCyan  
NordBlue NordBrightBlue

Aurora NordRed NordOrange  
NordYellow NordGreen  
NordMagenta

## » Recommended Free Fonts

Selected Fonts **recommended for this theme**

```
\setmainfont{Yanone Kaffeesatz}  
\setsansfont{Fira Sans}  
\setmonofont{DejaVu Sans Mono}
```

Download <https://www.fontsquirrel.com/>

Install Fonts <https://www.google.com/get/noto/help/install/>

Compilation **compile with Xe<sub>La</sub>TeX to use system-wide fonts**

## » Blocks

This is a Block

$$a^2 + b^2 = c^2$$

This is an Example Block

$$E = m \cdot c^2$$

This is an Alert Block

$$e^{i\pi} + 1 = 0$$

Horizontally-Aligned Block

$$\log \mathbf{x}\mathbf{y} = \log \mathbf{x} + \log \mathbf{y}$$

## » Items

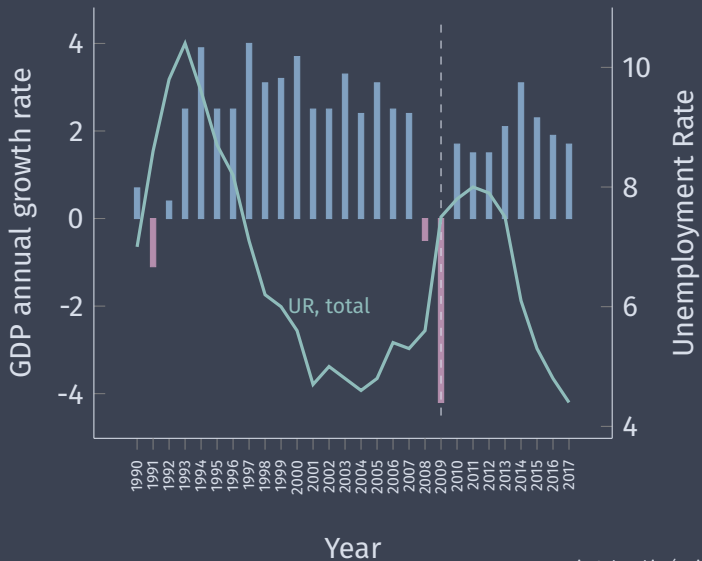
### Itemize

- \* item 1
- \* item 2

### Enumerate


1. item 1
2. item 2


## » UK Economy





# Thank you!

 @YannisGalanakis

 I.Galanakis@kent.ac.uk



» Appendix I

A backup slide