



UNDERGRADUATE FULLTIME DOCUMENTATION

LASU INTEGRATED DATA CENTRE





1. VISIT [HTTP://WWW.LASU.EDU.NG/](http://www.lasu.edu.ng/)


The screenshot shows the Lagos State University website. The top navigation bar includes links for Home, Administration, Faculties & Directorates, ODLRI, Student Services, Library Databases, Resources, and OER. The 'Student Services' dropdown menu is open, showing options like Career Development Centre, Special Programmes, Pre-Studentship Applications, Undergraduate Registration, Postgraduate Student Registration, External Systems, Diploma Student Registration, Payment Services, Transcript Application, and Other Services. The 'Undergraduate Registration' option is highlighted, and its sub-menu is visible, containing 'New Student (Personal Data Update)', 'Course Registration' (highlighted with a red box), 'Add and Delete Courses', 'Re-Print Old Course Form', and 'Check your Matric Number'. The main content area features a 'LASU BULLETIN' section with three news items: '2017/2018 LASUSU GENERAL ELECTION', 'LASU STUDENT GRABS GANI FAWEHINMI ANNUAL SCHOLARSHIP AWARDS...', and '2017 DEPARTMENT OF BUSINESS ADMINISTRATION ANNUAL CONFERENCE'. A 'VC'S DESK' section follows, with a news item about 'INTERNAL CRISES DAMAGED LASU'S IMAGE'. A large red banner on the right side of the page reads 'E NEWLY 018/2019'. A blue button at the bottom of the page says 'Read more: COMMENCEMENT OF PAYMENT OF ACCEPTANCE FEE BY THE NEWLY ADMITTED FULL-TIME UNDERGRADUATE STUDENTS -...'.

Click on the link to Login to your registration Portal



2. LOGIN TO ICT PORTAL.

Returning students


Lagos State University
Lagos, Nigeria

Matric No:

Surname:

Student Type: Undergraduate ▼

Student
Online
Portal



3. ON YOUR DASHBOARD, CLICK ON WIRELESS & EMAIL

Returning Students Online Portal **Lagos State University**
Lagos, Nigeria

Logout Count Left 4963

2017/2018 Session

Welcome [REDACTED]

Department Of [REDACTED]

You have not Registered Your Harmattan Semester Courses

NOTE: ALL 200 LEVEL STUDENTS MUST REGISTER FOR ENT 202

All correspondence should be directed to ict.support@lasu.edu.ng with your official student email **ONLY**.
Click on the Wireless & Email button by the left to view your official email


STUDENTS WILL BE ABLE TO PRINT THEIR COURSE AND EXAMINATION FORMS AFTER REGISTRATION

Course Registration
Student ID Card Form
Transaction
Student Cases
Wireless & Email
Print Main Registration Form
Course Operations
Reprint Old Course Form


Copyright© 2006 Lagos State University Lagos, Nigeria



4. ON YOUR DASHBOARD, CLICK ON WIRELESS & EMAIL



WIRELESS ACCESS
LAGOS STATE UNIVERSITY, P.M.B. 01 OJO,
LAGOS STATE, NIGERIA.



Admissions Office
The Undermentioned Student has
satisfied the university requirements for
Admission and can be allowed to
register.

Bursar's Office
The Undermentioned Student has
satisfied the financial conditions for
registration.

Admissions Office
Date.....

Bursar Office
Date.....

Name: <input type="text"/>	Matriculation Number: <input type="text"/>	
Course of Study: <input type="text"/>	Sex: <input type="text"/>	D.O.B: <input type="text"/>
Please find below your official student email address and temporary password to be used for official correspondence: You are to activate the Email Account on [https://mail.google.com]		
Official E-mail : <input type="text"/>	Temporary Password: <input type="text"/>	
Please find below the user name and password to access the LASU wireless infrastructure:		
Username: 0	Password: 0	

Read the Instruction in green box, copy your Official E-mail and Temporary Password



5. VISIT [HTTPS://MAIL.GOOGLE.COM](https://mail.google.com)

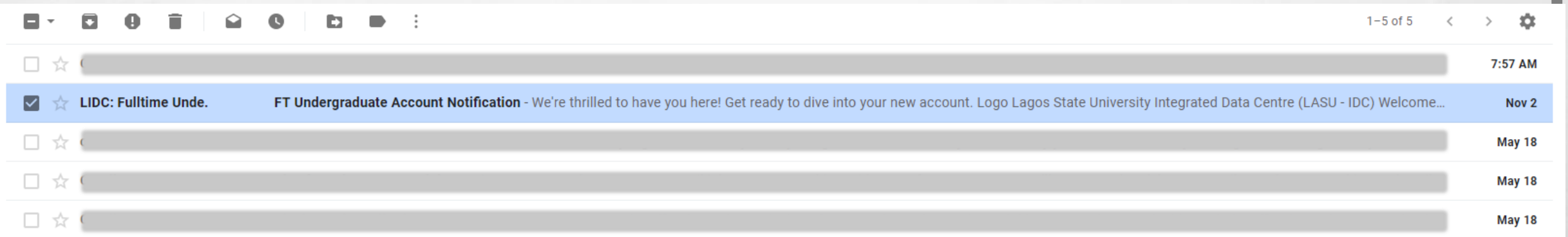
The screenshot shows the Google Sign-in page for Gmail. At the top is the Google logo, followed by the text "Sign in to continue to Gmail". Below this is a text input field labeled "Email or phone". To the left of the input field is a link "Forgot email?". Below the input field is a link "Not your computer? Use a Private Window to sign in. Learn more". At the bottom left is a link "Create account", and at the bottom right is a blue "Next" button. The footer contains "English (United States)" with a dropdown arrow, and links for "Help", "Privacy", and "Terms".

The screenshot shows the Google Welcome page for Gmail. At the top is the Google logo, followed by the text "Welcome". Below this is a dropdown menu showing a person icon and a grey bar. Below the dropdown is a text input field labeled "Enter your password" with a password toggle icon on the right. To the left of the input field is a link "Forgot password?". At the bottom right is a blue "Next" button. The footer contains "English (United States)" with a dropdown arrow, and links for "Help", "Privacy", and "Terms".

Login with your Official E-mail and Temporary Password



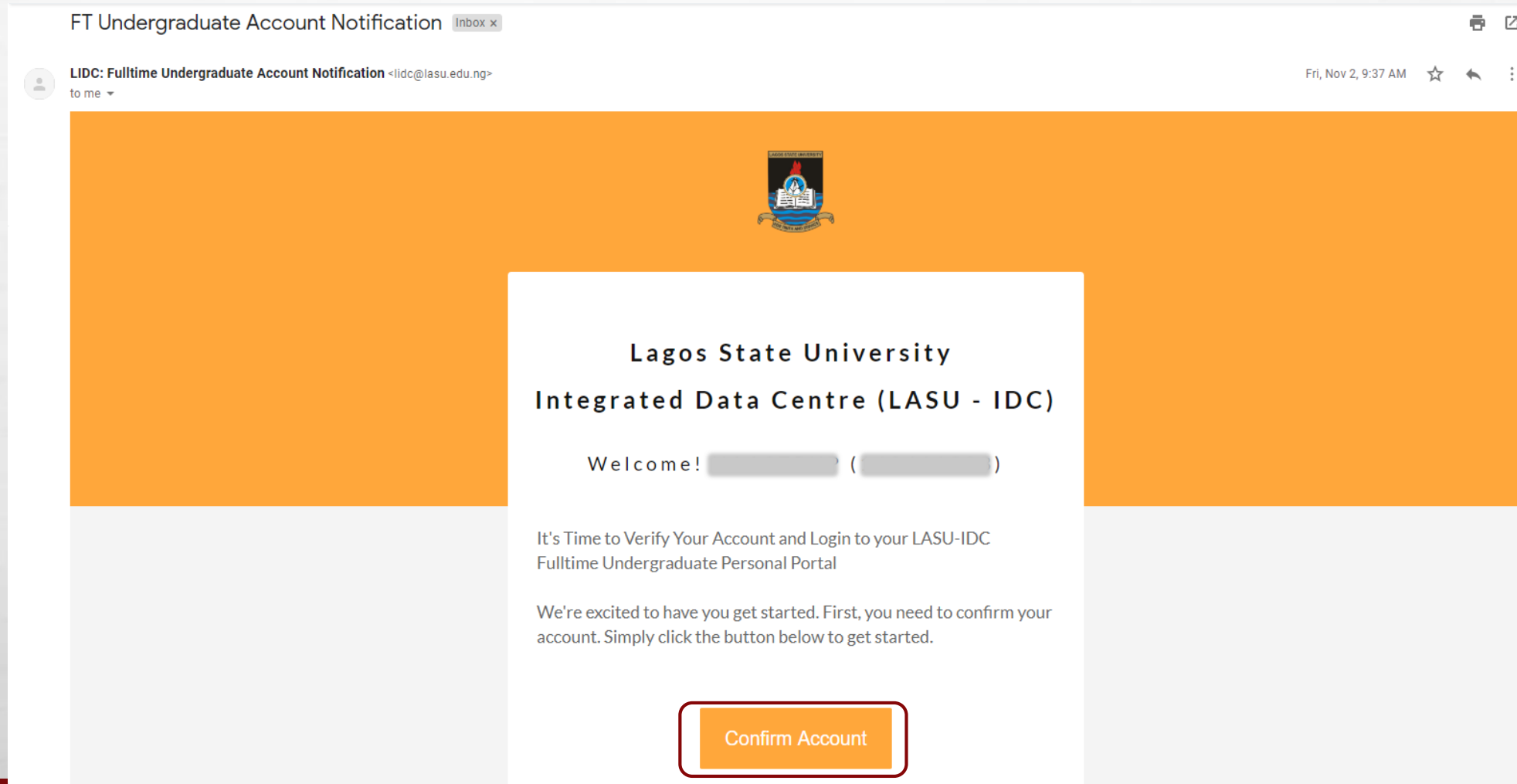
6. OPEN LIDC: FULLTIME EMAIL IN YOUR INBOX



Click on the Mail from LIDC to see the Activation Link



7. OPEN LIDC: FULLTIME EMAIL IN YOUR INBOX



Click on Confirm Account for activation



8. INFORMATION TO HAVE ON GROUND BEFORE ACCOUNT ACTIVATION

1. Your Name and Contact Information
2. Your Passport Photograph (between 20 KB to 30 KB), on a white background.
3. Your Heath Centre Number
4. Your Bursary Number
5. Your Parent's/Guardian's Phone Number
6. Security Details (Strong Password)

NB: It is your SOLE RESPONSIBILITY to protect your password. We also recommend changing your password often. While it might be inconvenient to remember a new password, it's well worth the extra effort to maintain your account's security.

A strong password:

has at least 10 characters;
has lowercase letters;
is not like your previous passwords;

has uppercase letters;
has numbers;
is not a dictionary word;

is not your name;
is not your Matriculation Number;
is not a common name.

With all of these, you're good to go.



9. FILL THE FORM

Fulltime Undergraduate Students Sign In

Welcome! [Redacted]

Kindly Provide the following Information to Update Your Record With Us.

Personal Email Address

Nigeria Mobile Number

Date of Birth

Please Select Your Gender

Profile Picture No file chosen

LASU-IDC. © 2018, All Rights Reserved.
[Privacy Policy](#) | [Terms of Service](#)



Fulltime Undergraduate Students Sign In

Welcome! [Redacted]

Kindly Provide the following Information to Update Your Record With Us.

[Redacted]

Phone Number Must be 11 Characters Long.

[Redacted]

Nigeria

[Redacted]

LASU-IDC. © 2018, All Rights Reserved.
[Privacy Policy](#) | [Terms of Service](#)



Fulltime Undergraduate Students Sign In

Welcome! [Redacted]

Kindly Provide the following Information to Update Your Record With Us.

[Redacted]

[Redacted]

Nigeria

[Redacted]

☒ I AGREE to [Terms & Conditions](#)

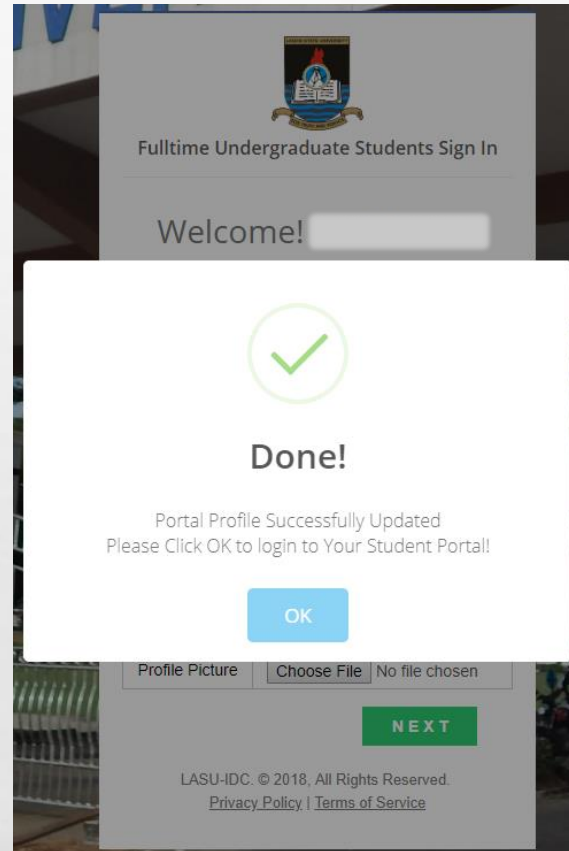
☐ Subscribe to our News Letter

LASU-IDC. © 2018, All Rights Reserved.
[Privacy Policy](#) | [Terms of Service](#)

**Fill the form Appropriately, following the instruction provided by each label.
Avoid suspicious (bad) parameters/characters AND make your passport size between 20kb and 30kb.**




10. SUCCESS PAGE




Click OK after Successful Submission of your request
You will be redirected to login page




10. LOGIN PAGE



Fulltime Undergraduate Students Sign In





Log In

HOME

[CLICK HERE to Download your Academic Profile if you Graduated on/before 2016/2017 Academic Session](#)


Forget your Password ?
[CLICK HERE to Reset Your Password.](#)

LASU-IDC. © 2018, All Rights Reserved.
[Privacy Policy](#) | [Terms of Service](#)

Login with your Matriculation Number and your New Password



10. WELCOME TO YOUR PERSONAL PORTAL



Support: lidc (at) lasu (dot) edu (dot) ng

MY ACCOUNT | LOGOUT

Dashboard

Profiles

Courses

Biodata


Blog

Q

Student Portal | Dashboard

Student / Portal / Dashboard

Welcome!



Academic Profiles

Current Result

New

Academic Profiles

Un-Official Transcript

New

Course Profile

>

Predictive Analytics

>

Advising and Academic Support


>

My Account

New


Logout

Academic Profile




Current Semester Result

View Result




All Results (Profile)

Download Profile



Un-Official Transcript


View Transcript



Final Clearance


View Progress

Course Profile



Courses

View my Courses




Course Catalog

View Listings

Click on View Result to Download Your Profile



10. WELCOME TO YOUR PERSONAL PORTAL









Lagos State University
Integrated Data Centre (LASU - IDC)

Dear [redacted] Nice to have you on board

This is the secured and personalized undergraduate portal you've been waiting for.

Make the most of your Experience

- 
Course Catalog
- 
Un-Official Transcript
- 
Grade Point Simulator
- 
What-If Scenario
- 
e-Final Clearance
- 
Unlimited Support

[Our Home Page](#) — [LASU-IDC Community](#) — [LIDC Help Centre](#) — [Market Place](#)

You'll receive a confirmation Mail upon a successful signup.



THANK YOU

FOR ANY INQUIRY, COMPLAINT OR SUGGESTION, SEND US A MAIL AT

LIDC@LASU.EDU.NG

We are LASU, We are Proud.