



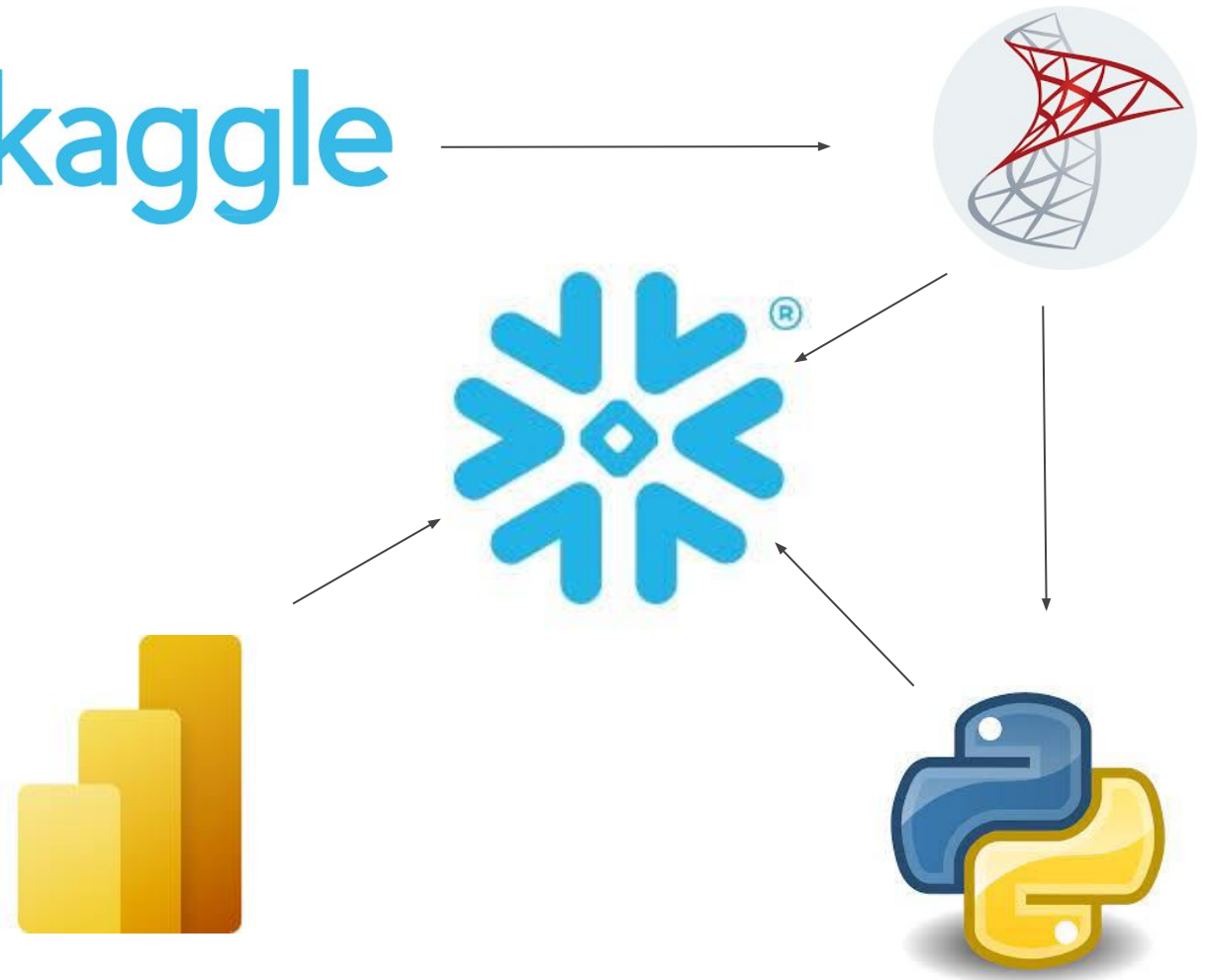
New York November 2021

- Bawkat Mazengya
- Gal Hadad
- Ziva Einav Grushka

Process

- Download data
- Warehouse
- Analyze
- Dashboards
- Recommendations

kaggle



EDA

```
select COLUMN_NAME from INFORMATION_SCHEMA.COLUMNS
where TABLE_NAME= 'JUNDATYSTPROJECT'
```

Results Messages

COLUMN_NAME	
id	36
listing_url	37
scrape_id	38
last_scraped	39
name	40
description	41
neighborhood_overview	42
picture_url	43
host_id	44
host_url	45
host_name	46
host_since	47
host_location	48
host_about	49
host_response_time	50
host_response_rate	51
host_acceptance_rate	52
host_is_superhost	53
host_thumbnail_url	54
host_picture_url	55
host_neighbourhood	56
host_total_listings_count	57
host_verifications	58
beds	59
amenities	60
price	61
minimum_nights	62
maximum_nights	63
minimum_minimum_nights	64
maximum_minimum_nights	65
minimum_maximum_nights	66
maximum_maximum_nights	67
minimum_nights_avg_ntm	68
maximum_nights_avg_ntm	69
has_availability	70
availability_30	71
availability_60	72
availability_90	73
availability_365	74
calendar_last_scraped	75
number_of_reviews	76
number_of_reviews_ltm	77
number_of_reviews_l30d	78
first_review	79
last_review	80
review_scores_rating	81
review_scores_accuracy	82
review_scores_cleanliness	83
review_scores_checkin	84
review_scores_communication	85
review_scores_location	86
review_scores_value	87
license	88
instant_bookable	89
calculated_host_listings_count	90
calculated_host_listings_count_entire_homes	91
calculated_host_listings_count_private_rooms	92
calculated_host_listings_count_shared_rooms	93
reviews_per_month	94

--- list records

```
select
count(id)
from JUNDATYSTPROJECT
-- 37,713
```

--hosts

```
select
count(distinct host_id)
from JUNDATYSTPROJECT
--25,912 hosts
```

--num lists not available

```
select count(id)num_id
from JUNDATYSTPROJECT
where availability_365 = 0
```

```
try:
    import snowflake.connector
except ImportError:
    # install the required packages and dependencies
    !pip install --upgrade snowflake-connector-python
    !pip install --upgrade --force-reinstall pandas
    !pip install --upgrade --force-reinstall pyarrow
    !pip install --upgrade --force-reinstall snowflake-connector-python
    !pip install --upgrade --force-reinstall sqlalchemy
    !pip install --upgrade --force-reinstall snowflake-sqlalchemy

    print('Stopping RUNTIME! Please run again.')

    # restart runtime (required for using the installed packages and dependencies)
    # note: will crash the session so the next step should be executed manually after session restart
    import os
    os.kill(os.getpid(), 9)
```

Users\User\anaconda3\lib\site-packages\snowflake\connector\options.py:96: UserWarning: You have an incompatible version of 'pyarrow' installed (7.0.0), please install a version that adheres to: 'pyarrow<6.1.0,>=6.0.0; extra == "parquet-incompatible-dep"

```
import math
import datetime
import numpy as np
import pandas as pd
import snowflake.connector
from snowflake.sqlalchemy import URL
from sqlalchemy import create_engine
```

```
engine = create_engine(URL(
    account = 'hz32324.uae-north.azure',
    user = 'BAWKAT',
    password = 'Bawkat123456',
    database = 'TST_DB',
    schema = 'PUBLIC',
    warehouse = 'COMPUTE_WH'#,
    #role = customer name
```

37.713K

Listings

79

Property Types

14.732K

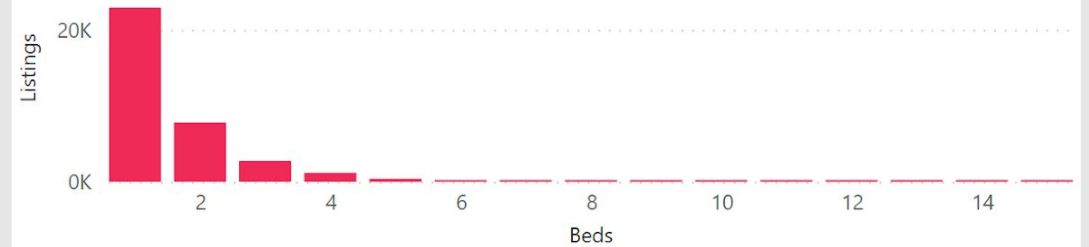
Listings Fully Booked

7

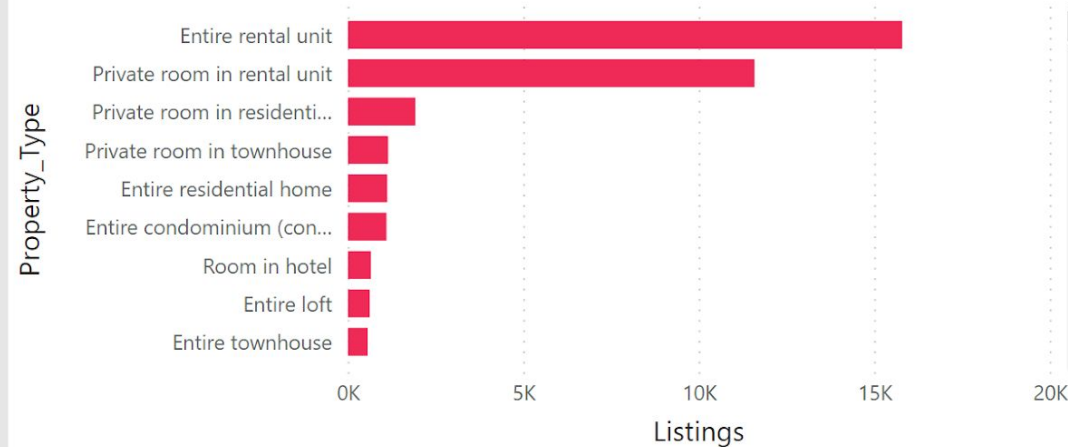
Average of BEDROOMS

BOROUGH	NUM_LISTS	PCT_RUNNING_TOTAL	SUM_RUNNING_TOTAL	LIST_PERCENT
Manhattan	16,625.00	44.08	16,625.00	44.08
Brooklyn	14,512.00	82.56	31,137.00	38.48
Queens	5,178.00	96.29	36,315.00	13.73
Bronx	1,059.00	99.10	37,374.00	2.81
Staten Island	339.00	100.00	37,713.00	0.90
Total	37,713.00			100.00

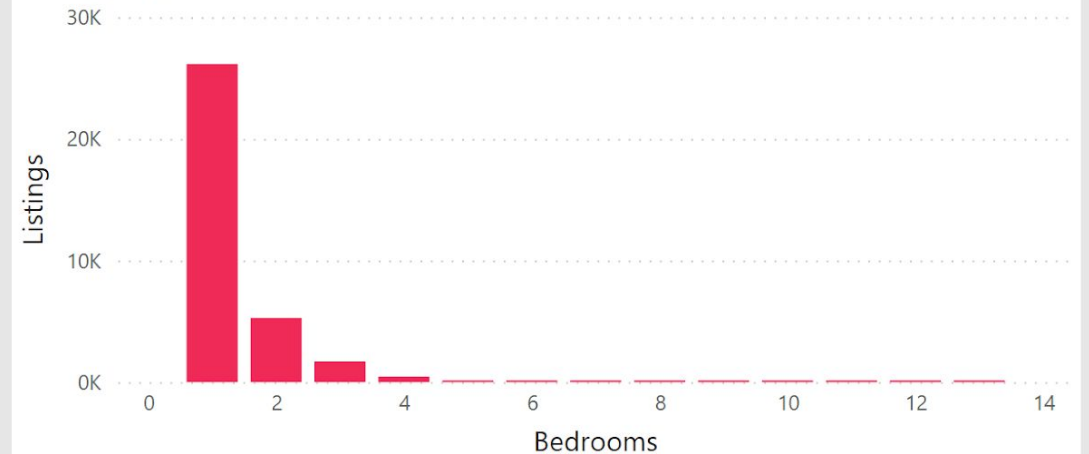
Listings by Number of Beds



Listings by Property Type



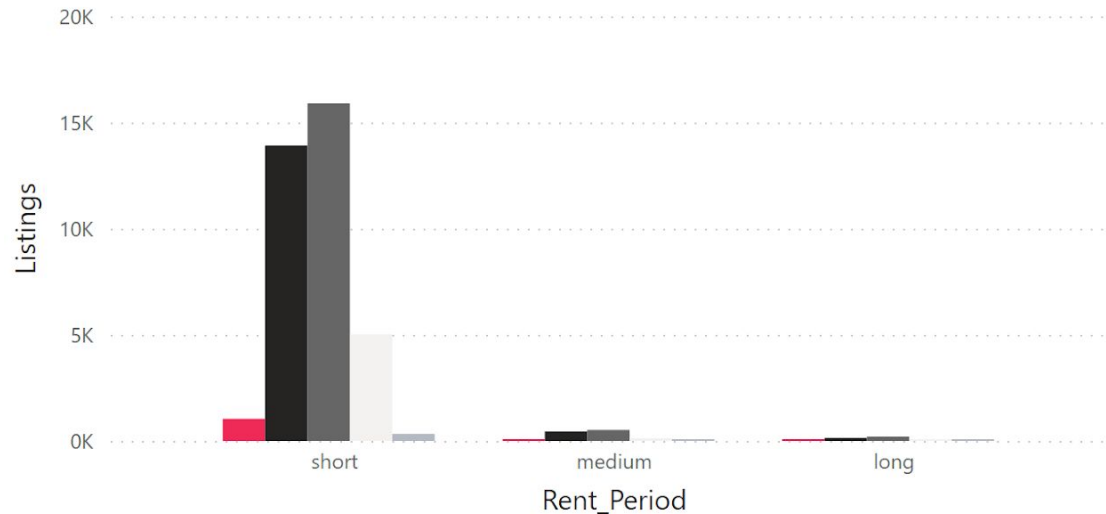
Listings by Bedrooms





Listings by Rent_Period and BOROUGH

BOROUGH ● Bronx ● Brooklyn ● Manhattan ● Queens ● Staten Island



14.732K

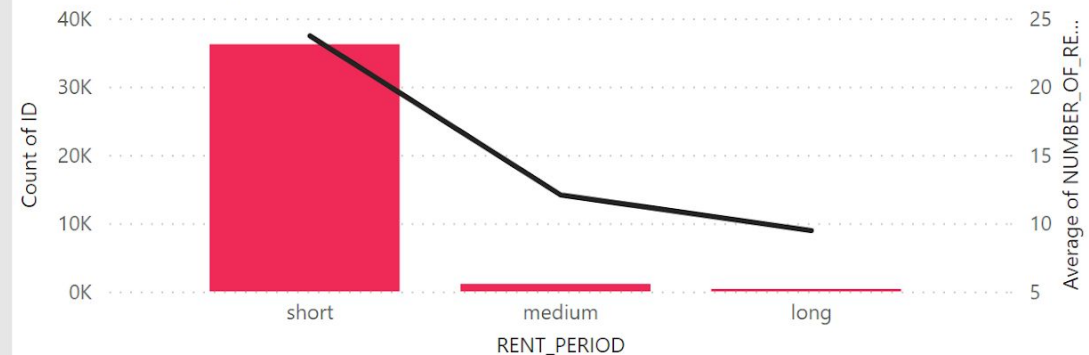
Listinas Fully Booked

7

AVG BEDROOMS

Num Lists by RENT_PERIOD

● Count of ID ● Average of NUMBER_OF_REVIEWS

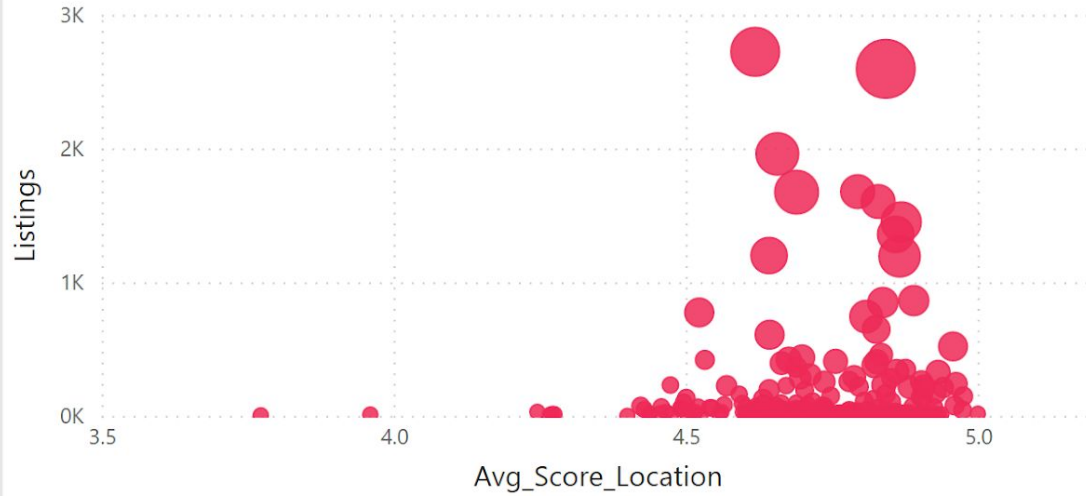


pct_fully_booked by Bedrooms



BOROUGH	PROPERTY_TYPE	FULLY_BOOKED	NUM_LISTINGS
Manhattan	Entire rental unit	3,650.00	8,696.00
Brooklyn	Private room in rental unit	2,787.00	5,152.00
Brooklyn	Entire rental unit	2,522.00	5,520.00
Manhattan	Private room in rental unit	2,300.00	4,718.00
Queens	Private room in rental unit	479.00	1,372.00
Queens	Entire rental unit	398.00	1,211.00
Queens	Private room in residential home	204.00	905.00
Queens	Private room in townhouse	190.00	558.00
Brooklyn	Private room in residential home	185.00	699.00
Manhattan	Entire condominium (condo)	167.00	602.00
Brooklyn	Entire loft	142.00	349.00
Brooklyn	Entire residential home	140.00	530.00
Brooklyn	Entire condominium (condo)	138.00	394.00
Total		14,732.00	37,713.00

Avg_Score_Location by Listings and Fully Booked



70.49

Ava Listinas Fullv Booked

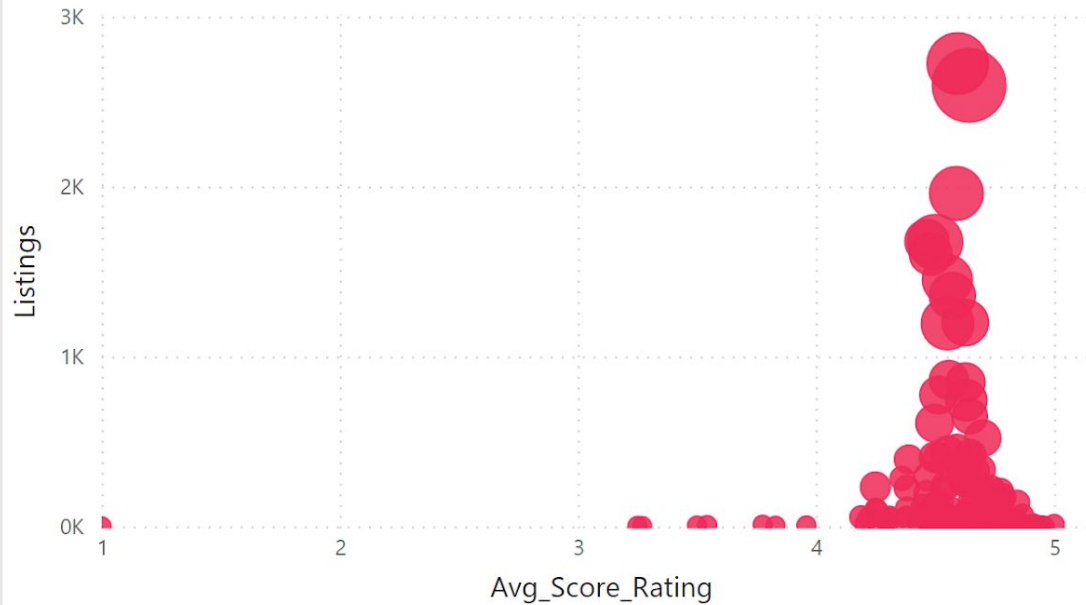
4.61

Ava Score Rating

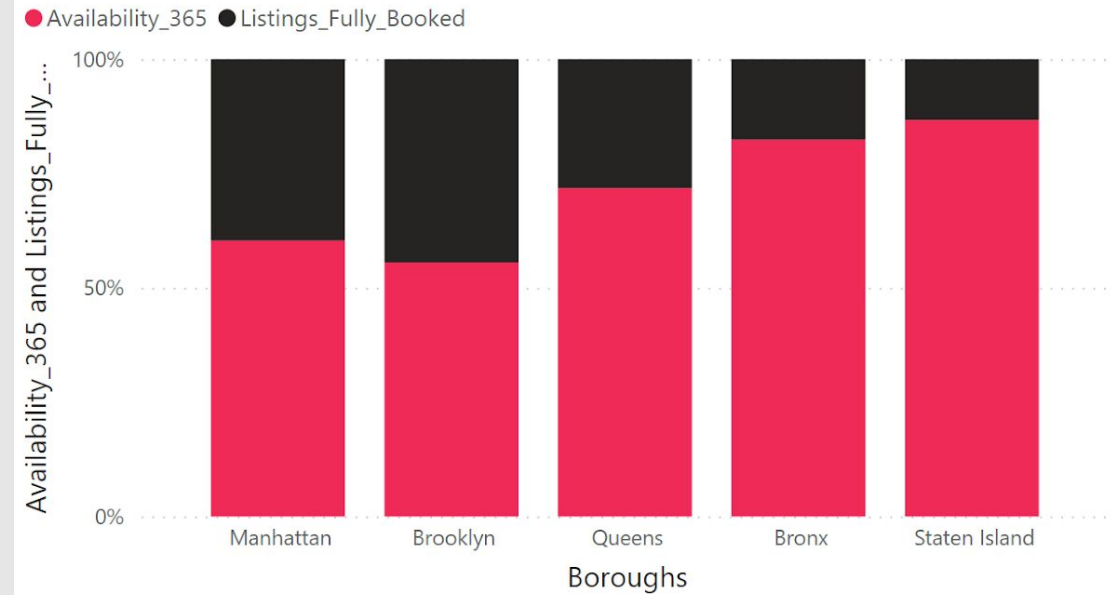
4.73

Ava Score Location

Avg_Score_Rating by Listings and Fully_Booked



Availability_365, Listings_Fully_Booked by Boroughs

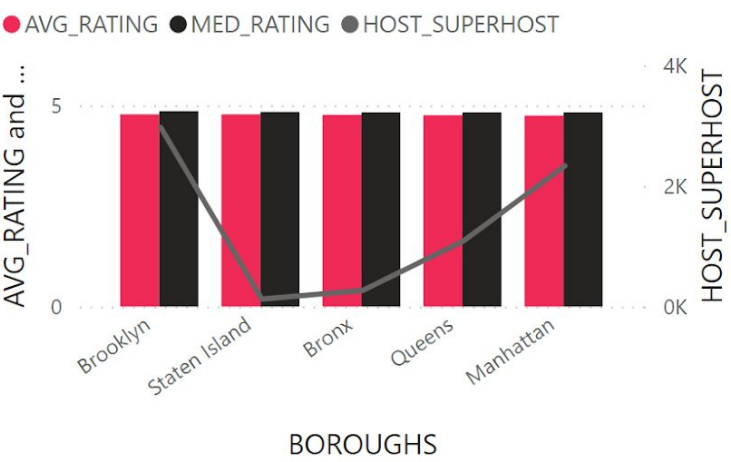


Listings with the highest total rating (between 4 and 5), broken-down by boroughs

AVG_RATING by BOROUGH



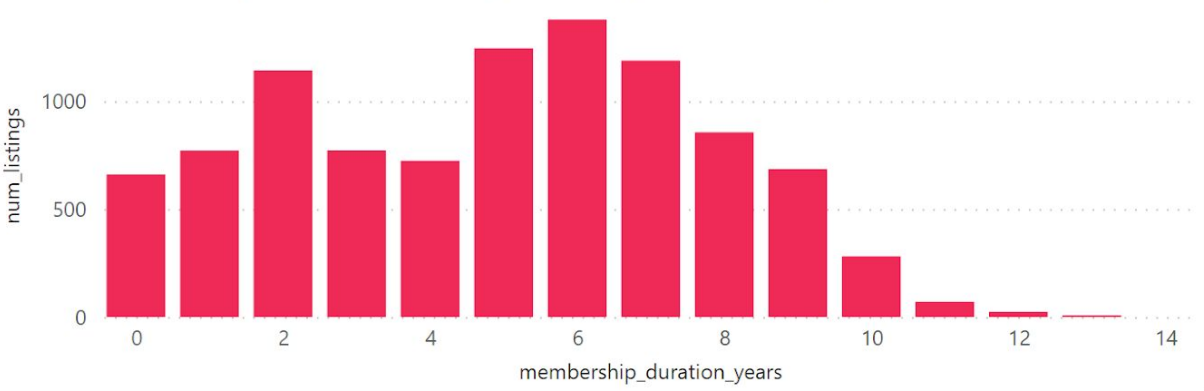
AVG_RATING, MED_RATING, HOST_SUPERHOST by BOROUGH



BOROUGH NUM_LISTINGS

Bronx	770.00
Brooklyn	10,835.00
Manhattan	11,114.00
Queens	3,726.00
Staten Island	279.00
Total	26,724.00

Number of listings without a rating score by Membership Duration

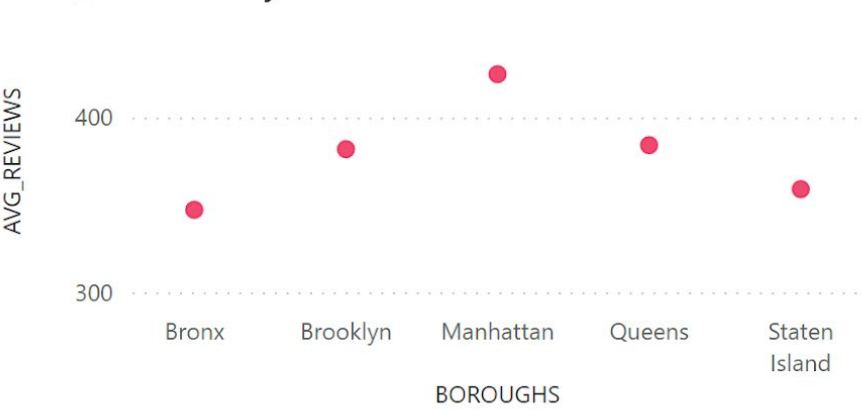


Listings without a rating score

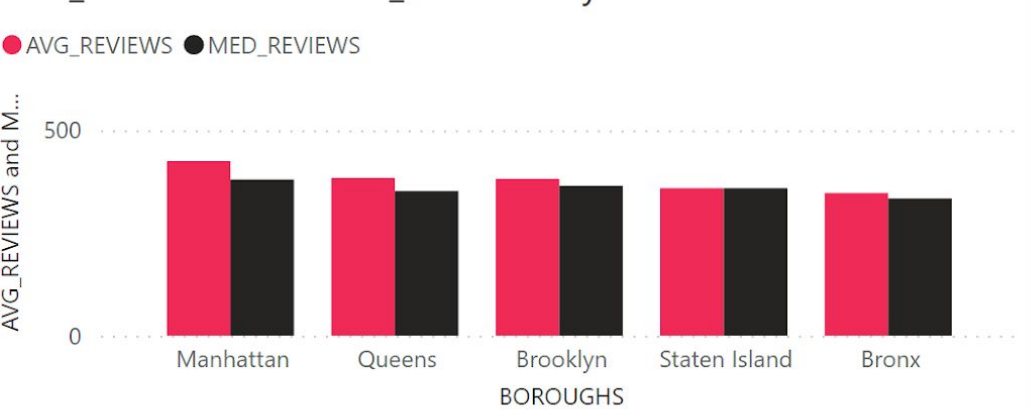


Listings with the most number of reviews (300 and above), broken-down by boroughs

AVG_REVIEWS by BOROUGH



AVG_REVIEWS and MED_REVIEWS by BOROUGH

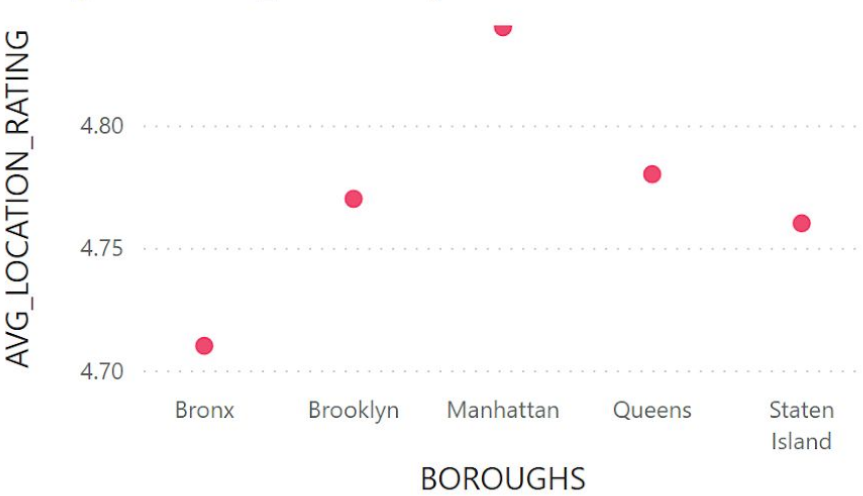


BOROUGH NUM_LISTINGS

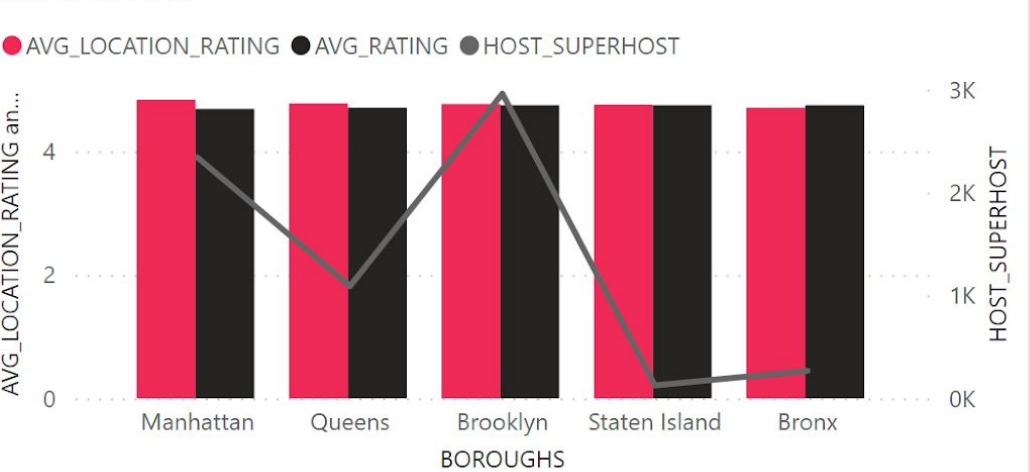
BOROUGH	NUM_LISTINGS
Bronx	7.00
Brooklyn	65.00
Manhattan	67.00
Queens	41.00
Staten Island	1.00
Total	181.00

Listings with the highest location rating (between 4 and 5), broken-down by

AVG_LOCATION_RATING by BOROUGH



AVG_LOCATION_RATING, AVG_RATING, HOST_SUPERHOST by BOROUGH

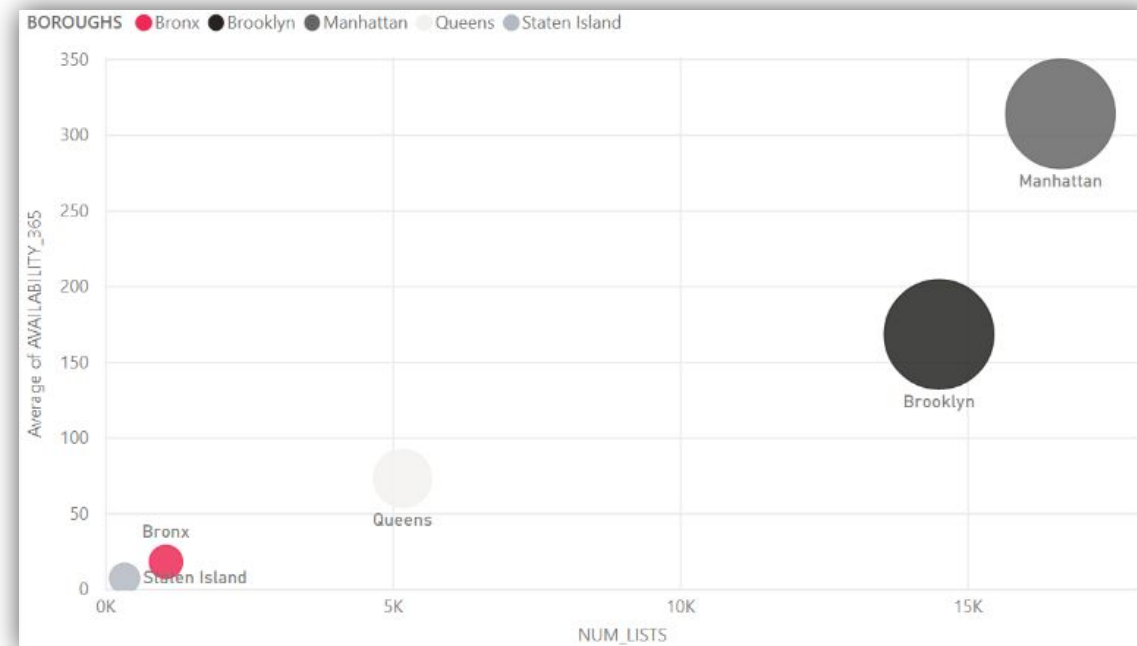


BOROUGH NUM_LISTINGS

BOROUGH	NUM_LISTINGS
Staten Island	284.00
Queens	3,796.00
Manhattan	11,440.00
Brooklyn	10,895.00
Bronx	763.00
Total	27,178.00

Distribution of properties by neighborhoods

Bronx		
1,059.00	14.53	
NUM_LISTS	Average of AVAILABILITY_30	
Brooklyn		
14,512.00	119.52	
NUM_LISTS	Average of AVAILABILITY_30	
Manhattan		
16,625.00	220.06	
NUM_LISTS	Average of AVAILABILITY_30	
Queens		
5,178.00	58.22	
NUM_LISTS	Average of AVAILABILITY_30	
Staten Island		
339.00	5.21	
NUM_LISTS	Average of AVAILABILITY_30	

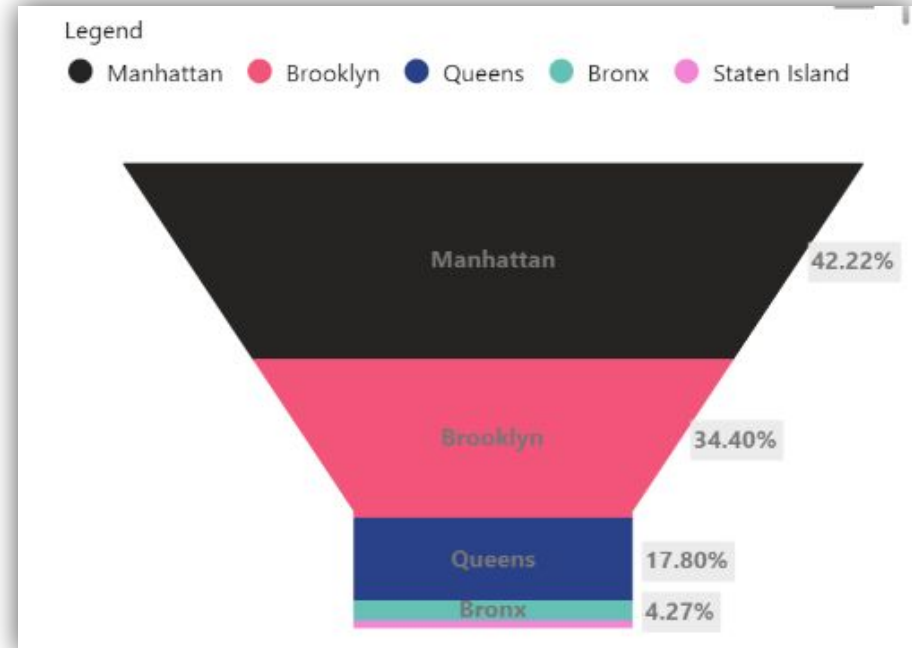


Neighborhoods	Number of listings	Average price for listing
5	37.71K	125.40

Superhost
classification by
neighborhood



Monthly availability by neighborhood



Thank You!

