

Participate on Social Media using #UiPathSkillathon2022

UiPath Citizen Developer **SKILL-A-THON 2022**

Student Learning Guide



Participate on Social Media using #UiPathSkillathon2022

About UiPath



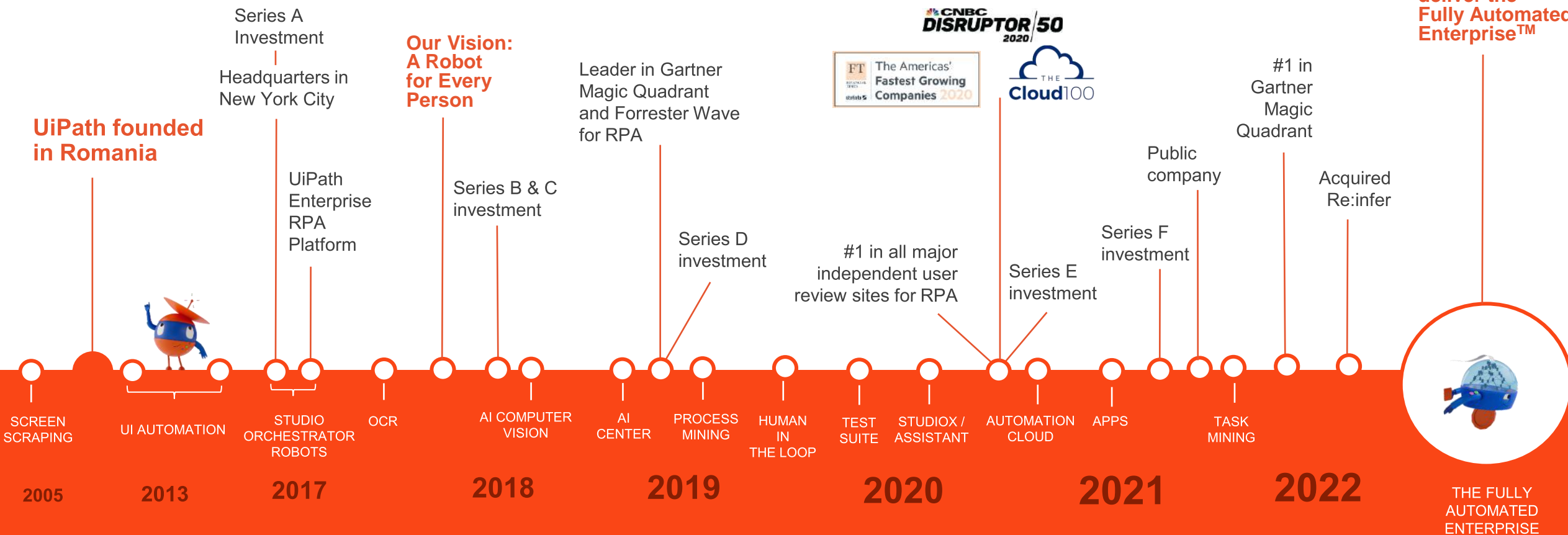
Automation & us

Evolving with speed to accelerate human achievement



Participate on Social Media using
#UiPathSkillathon2022

Our Mission: To deliver the Fully Automated Enterprise™



Today: global coverage, local expertise





The automation software company

HUMBLE

BOLD

IMMERSED

FAST

Our Culture

Analysts: UiPath leads in product, vision, strategy and execution

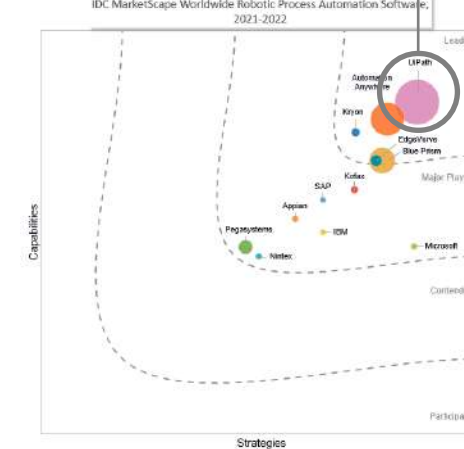
Gartner



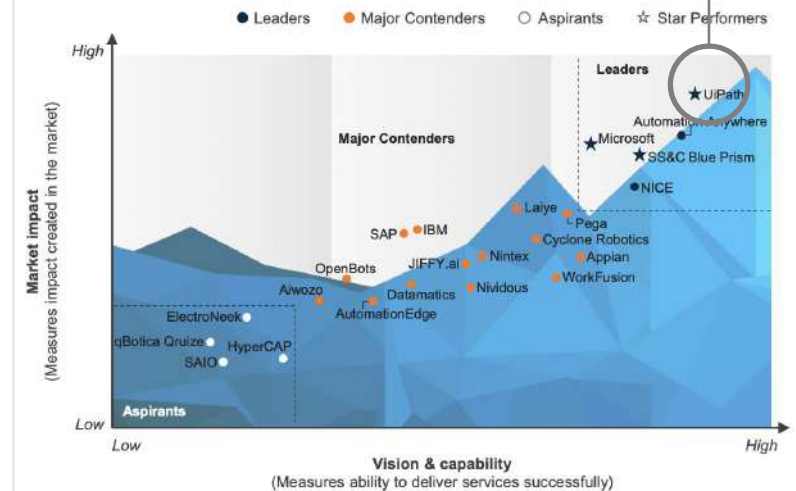
Forrester



IDC



Everest



Users: The UiPath Platform is **top-rated**



G2

4.6 out of 5
Aggregate rating 2022

Leader in RPA:



Leader in Low-Code

Leader in Test Automation



**Gartner Peer
Insights**

4.5 out of 5
Aggregate rating
since inception



**Customers' Choice
Winner, 2021**



Peer Spot

Peer Spot Award
2021



Trust Radius

Top-Rated RPA Software
2021



SoftwareReviews

Top-Rated RPA Solution
2021

**Winner 2021 Emotional
Footprint Award**

**#1 Value for Price
(in RPA category)**

A Leader in the 2022 Gartner Magic Quadrant for Robotic Process Automation

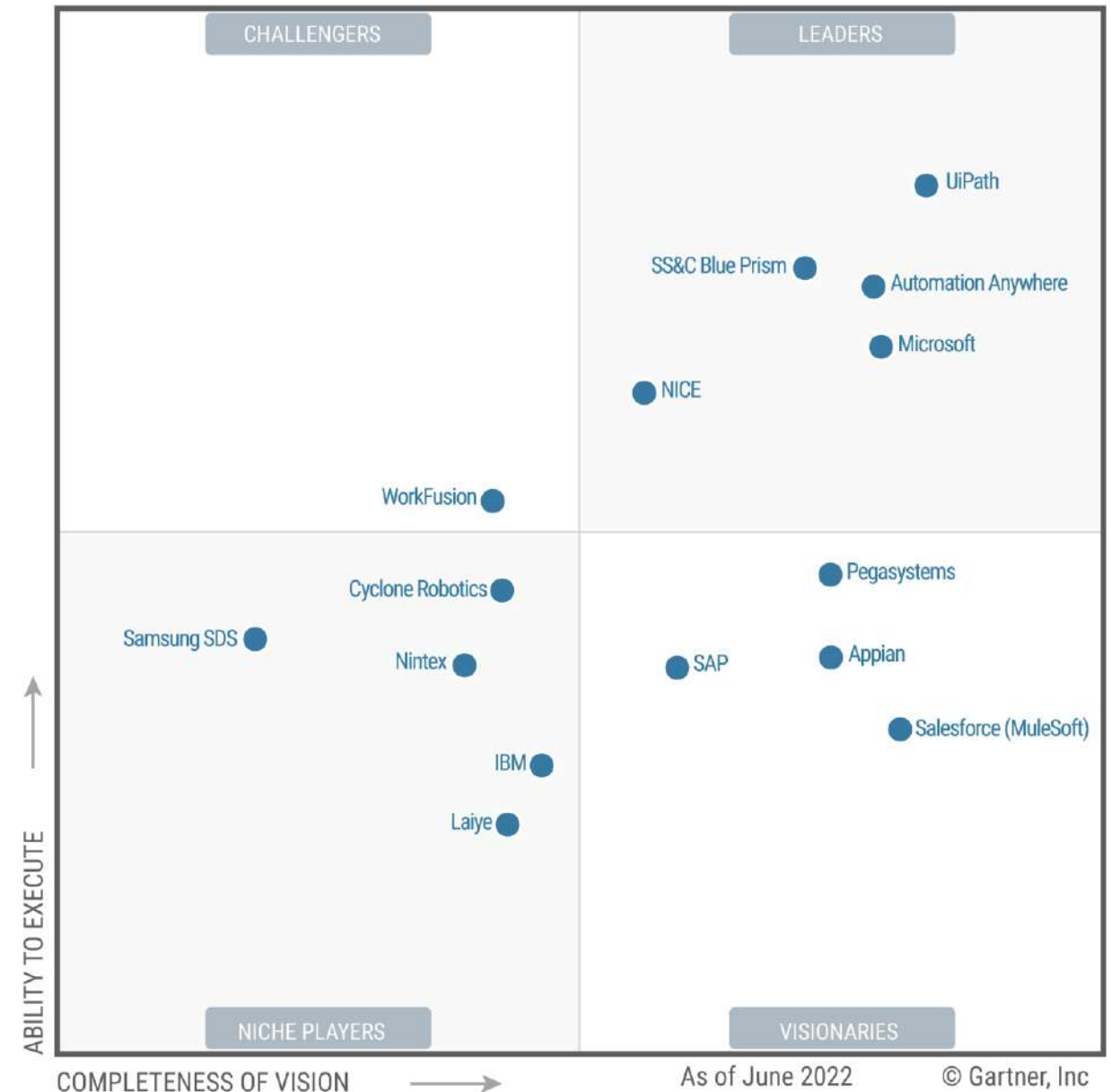
Leader for the third year in a row and remains the top vendor for the ability to execute

"A lot has changed in the year since Gartner published the last Magic Quadrant for RPA, but one thing that hasn't is our commitment to lead the enterprise automation category by offering the only end-to-end, enterprise-ready automation platform that can grow with customers on their digital transformation journeys."

Daniel Dines, UiPath co-founder and CEO

*Source: Gartner, Magic Quadrant for Robotic Process Automation Q1 2022

Figure 1: Magic Quadrant for Robotic Process Automation



Source: Gartner (July 2022)

A Forrester Wave Leader

Participate on Social Media using
#UiPathSkillathon2022

Highest ranking in Current
Offering, Strategy, and RPA
Market Presence categories

“[UiPath]...offers an enterprise-grade and innovative RPA solution augmented by a large ecosystem of partners, making it a good fit for large, global enterprises with demanding needs for support and governance.”

The Forrester Wave™: Robotic Process
Automation, Q1 2021

Forrester Wave™: Robotic Process Automation, Q1 2021

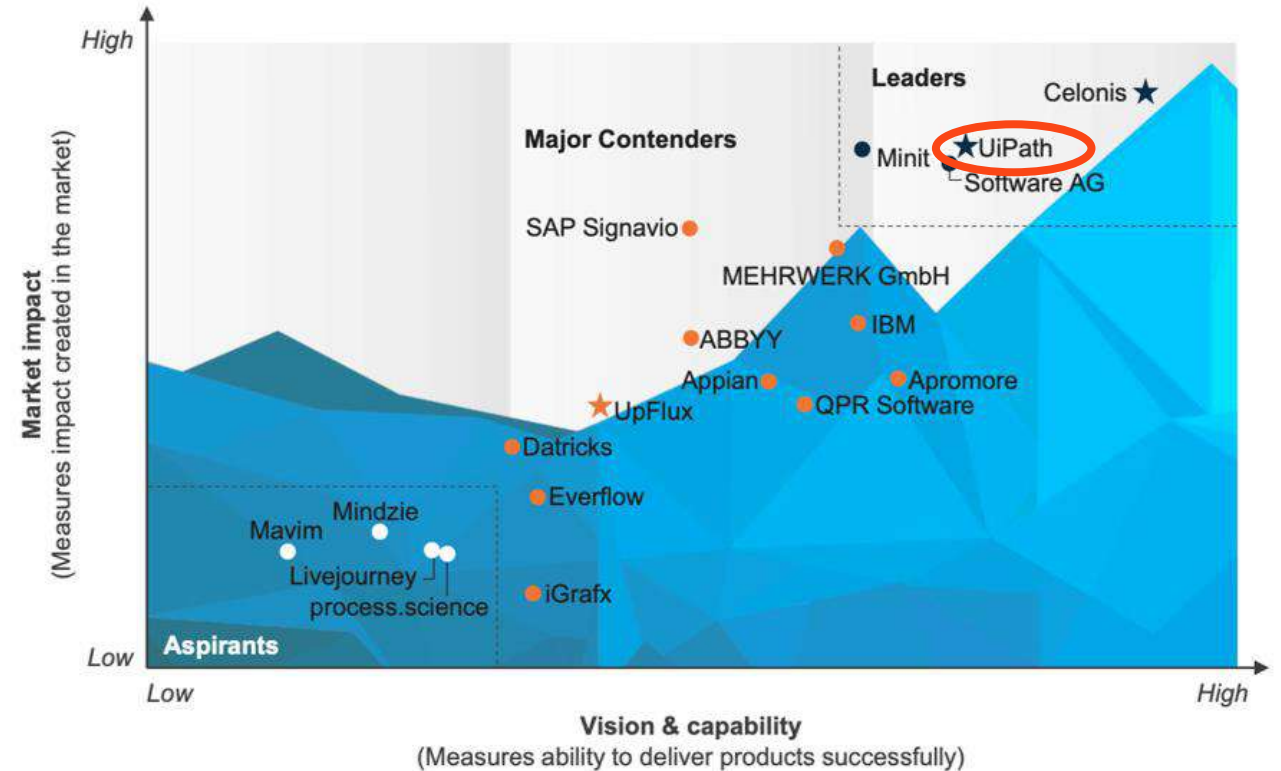


A Process Mining Leader for 3rd Consecutive Year

Everest Group PEAK Matrix® for Process Mining Technology Vendors 2022



“Strong year-over-year growth in its process mining revenue and client base, substantial improvements in value delivered to its clients, enhanced integration with its broader automation platform, addition of a cloud solution, and continuous focus on customer success and thought leadership are some of the key factors that contributed to its position as a Leader and Star Performer on the Everest Group Process Mining Products PEAK Matrix.”



UiPath independent recognition

Participate on Social Media using
#UiPathSkillathon2022



<https://www.gartner.com/reviews/market/robotic-process-automation-software/vendor/uiopath/product/uiopath>. UiPath has been named 2020 Customers' Choice for Robotic Process Automation, <https://www.gartner.com/reviews/customers-choice/robotic-process-automation-software>. The GARTNER PEER INSIGHTS CUSTOMERS' CHOICE badge is a trademark and service mark of Gartner, Inc., and/or its affiliates, and is used herein with permission. All rights reserved. Gartner Peer Insights Customers' Choice constitute the subjective opinions of individual end-user reviews, ratings, and data applied against a documented methodology; they neither represent the views of, nor constitute an endorsement by, Gartner or its affiliates.

Global Service Integrators: Building automation practices around UiPath

(They're also **using UiPath internally**)

 accenture

 Capgemini

 CGI

 Cognizant

 Deloitte.

 EY

 HCL

 Infosys

 pwc

 TCS TATA
CONSULTANCY
SERVICES

ACCENTURE

“Increased collaboration with UiPath will help our clients realize **more benefits from automation.**”

Paul Daugherty, Group Chief Executive—Technology; Chief Technology Officer

CAPGEMINI

“We have made a **significant commitment to UiPath technology** as part of our end-to-end automation platform and associated assets.”

Ashish Patharkar, Head of Group Industrialization & Automation

PWC

“In our first year of using the UiPath Platform, **we automated about five million hours** of non-value-added work.”

Kevin Kroen, Partner, Intelligent Automation & Digital Upskilling Leader, PwC U.S.

Global and regional partner ecosystem

(Selected partners/market)

Global



Americas



Japan



EMEA



India



Asia Pacific



Global & regional customer ecosystem

Banking, Financial Services, and Insurance



Telecom, Media, and Entertainment



Retail and Consumer Goods



Industrial and High-Tech



Energy



Health Care and Life Sciences



Services




Federal / Public Sector



Participate on Social Media using #UiPathSkillathon2022

Background

UiPath Skillathon 2022



What is Robotic Process Automation (RPA)

What is robotic process automation?

Robotic process automation (RPA) is a software technology that makes it easy to build, deploy, and manage software robots that emulate humans actions interacting with digital systems and software. Just like people, software robots can do things like understand what's on a screen, complete the right keystrokes, navigate systems, identify and extract data, and perform a wide range of defined actions. But software robots can do it faster and more consistently than people, without the need to get up and stretch or take a coffee break.



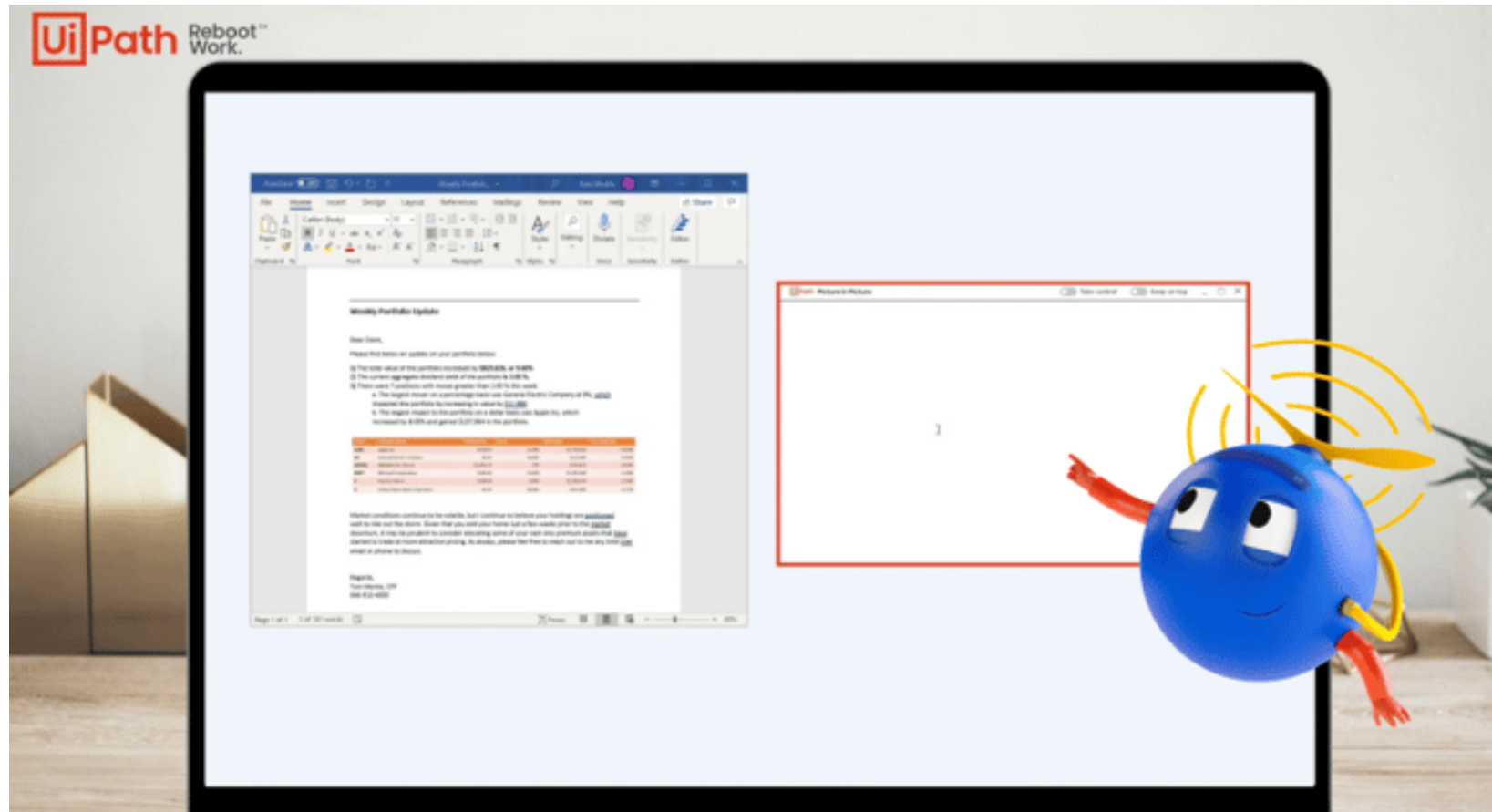
What are the business benefits of RPA?

Robotic process automation streamlines workflows, which makes organizations more profitable, flexible, and responsive. It also increases employee satisfaction, engagement, and productivity by removing mundane tasks from their workdays.


RPA is noninvasive and can be rapidly implemented to accelerate digital transformation. And it's ideal for automating workflows that involve legacy systems that lack APIs, virtual desktop infrastructures (VDIs), or database access.

Here's an example of a software robot hard at work reading and evaluating resumes

What is a UiPath Software Robot?



Watch video - <https://youtu.be/3R67RGjZoOM>



Imagine if every employee could work with a digital assistant

Give your people the freedom to work:



Faster



More creatively & collaboratively



With better accuracy




On higher value tasks

By working with robots, employees save time – unlocking capacity at scale

Estimated time savings by providing a digital assistant to **one employee**

240 hours per year



1 hour per day
20 hours per month

Estimated time savings by providing a digital assistant to **15k employees**


3.6M+ hours per year



cit·i·zen de·vel·op·er

/'sidizən, 'sidisən/ /də'veləpər/

A non-technical user that creates simple automations for themselves and their departments.



“

Future citizen-developed applications will leverage IT investments below the surface, allowing IT to focus on deeper architectural concerns, while end users focus on wiring together services into business process and workflows.

”

Eric Knipp, Senior Research Analyst, Gartner

Profile of a UiPath Citizen Developer



Who

Tech-savvy employees developing automation for themselves and their departments

Skills needed

- Business user eager to automate manual and tedious tasks, enjoys learning new technology
- Have essential analytical thinking and a basic understanding of formulas
- Can break a process down into smaller logical units
- Can draw a basic process diagram
- Proficient in Excel (can use functionalities like pivot tables, complex formulas, vlookup, can use macros but not necessarily write macros)
- Programming knowledge NOT required



UiPath Skills help free up employees across departments for more creative and productive tasks.



Participate on Social Media using
#UiPathSkillathon2022

Singtel NCS OPTUS

View profile

Home Our Story Singtel Group Companies SG & Emerging Tech View All Jobs

System Engineer*

Date: 01-Oct-2021

Location: Singapore

Company: Singtel Group

Systems Engineer

Systems Engineer who will be responsible for monitoring and administering the operation computer systems & networks. The job involves monitoring computer networks, hardware, software, and other related systems, performing disaster recovery operations, providing technical support, and reducing faulty hardware components when necessary. Singtel will also be working closely with vendors, issues and to ensure systems are in accordance with the specifications & service level.

Responsibilities include:

1. Monitoring and administering computer systems and networks, including servers, databases, and other related systems.

2. Design and implement IT infrastructure in data centers, including servers, storage, and networking.

3. Respond promptly to incident, troubleshoot, and coordinate with vendors for the replacement of hardware components.

Role – Systems Engineer Skills

- 2 years comparable working experience in any of the following areas: SCCM, Bigfix, Sharepoint Bomgar, HPSM, ServiceNow, **UiPath**, backup & storage solution

Senior Manager

Date: 07-Dec-2022

Location: Singapore, Singapore

Company: Singtel Group



At Singtel, we believe in the strength of a vibrant, diverse, innovative and create strong connections with our customers based work culture that is diverse, inclusive and collaborative.

Job Responsibilities

- Performing more complex data analysis work.
- Helping to educate and encourage rest of team to use DA.

Role – Data Scientist Skills

- Bachelors or Masters' Degree, preferably in the field of statistics, data science or artificial intelligence.
- At least 6 to 8 years' experience in BI, data visualization, machine learning and AI.
- Solid understanding of Machine Learning and Artificial Intelligence
- Hands-on experience in SQL, Tableau / Power BI, R / Python and **UiPath**

Procurement Data Analyst

Date: 17-Dec-2022

Location: Singapore, Singapore

Company: Singtel Group



At Singtel, we believe in the strength of a vibrant, diverse, innovative and create strong connections with our customers.

Role – Procurement Data Analyst Skills

- Support the **UiPath** bot automation to automate manual reports for the Singtel Group

Associate, Credit Management (Debt Recovery)

Date: 16-Dec-2022

Location: Singapore, Singapore

Company: Singtel Group



At Singtel, we believe in the strength of a vibrant, diverse, innovative and create strong connections with our customers based work culture that is diverse, inclusive and collaborative. Join us and experience what it's like to be with an Employer of Choice. Together, let's create a brighter digital future for all. *Awarded at the HR Fest Awards 2020.

Role – Associate, Credit Management (Debt Recovery)

Skills

- Work on Tableau, **UiPath**, Power Automate, Power BI and other software to improve reporting and automation.

Senior Manager

Date: 07-Dec-2022

Location: Singapore, Singapore

Company: Singtel Group



At Singtel, we believe in the strength of a vibrant, diverse, innovative and create strong connections with our customers based work culture that is diverse, inclusive and collaborative.

Role – Senior Manager

Skills

- Good knowledge in telecommunication and networking (CCNA certification will be an added advantage).
- Good experience with database, data analysis, and automation tool, e.g. **UiPath**, Python, etc.

UiPath Citizen Developers or Skills are becoming a Life skill for various departments, including IT, Finance & Accounting, HR, Supply chain, Contact Centres, Legal & Compliance and QA/Testing.

Participate on Social Media using #UiPathSkillathon2022

UiPath Citizen Developer **SKILL-A-THON 2022**

Get started



Student Journey – SKILL-A-THON 2022

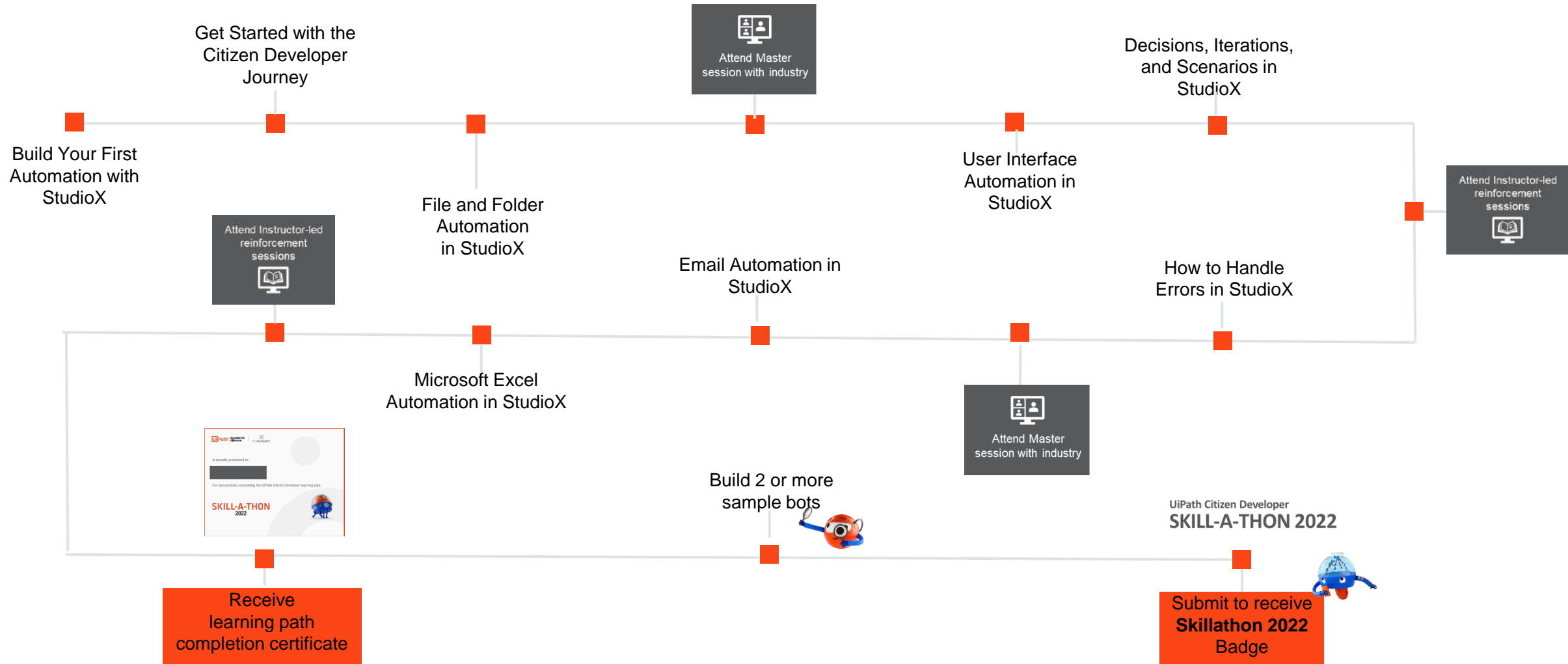


To be eligible for the badge, students should sign in and complete the required learning paths during Skillathon 2022 timeline.

UiPath Skillathon 2022 -

Complete self-learning modules on UiPath Academy along with Expert mentoring sessions

Participate on Social Media using
#UiPathSkillathon2022



Completed so far

On the ICT Academy event site (<https://www.ictacademy.in/skillathon/>)

- Institution registration by college SPOC
- Student Registration

Please ensure the same email id is used for registering on ICT Academy's page & UiPath Academy / Download Academic Alliance version.

Next Step → Start your journey to earning the Skillathon 2022 Badge.

Summary

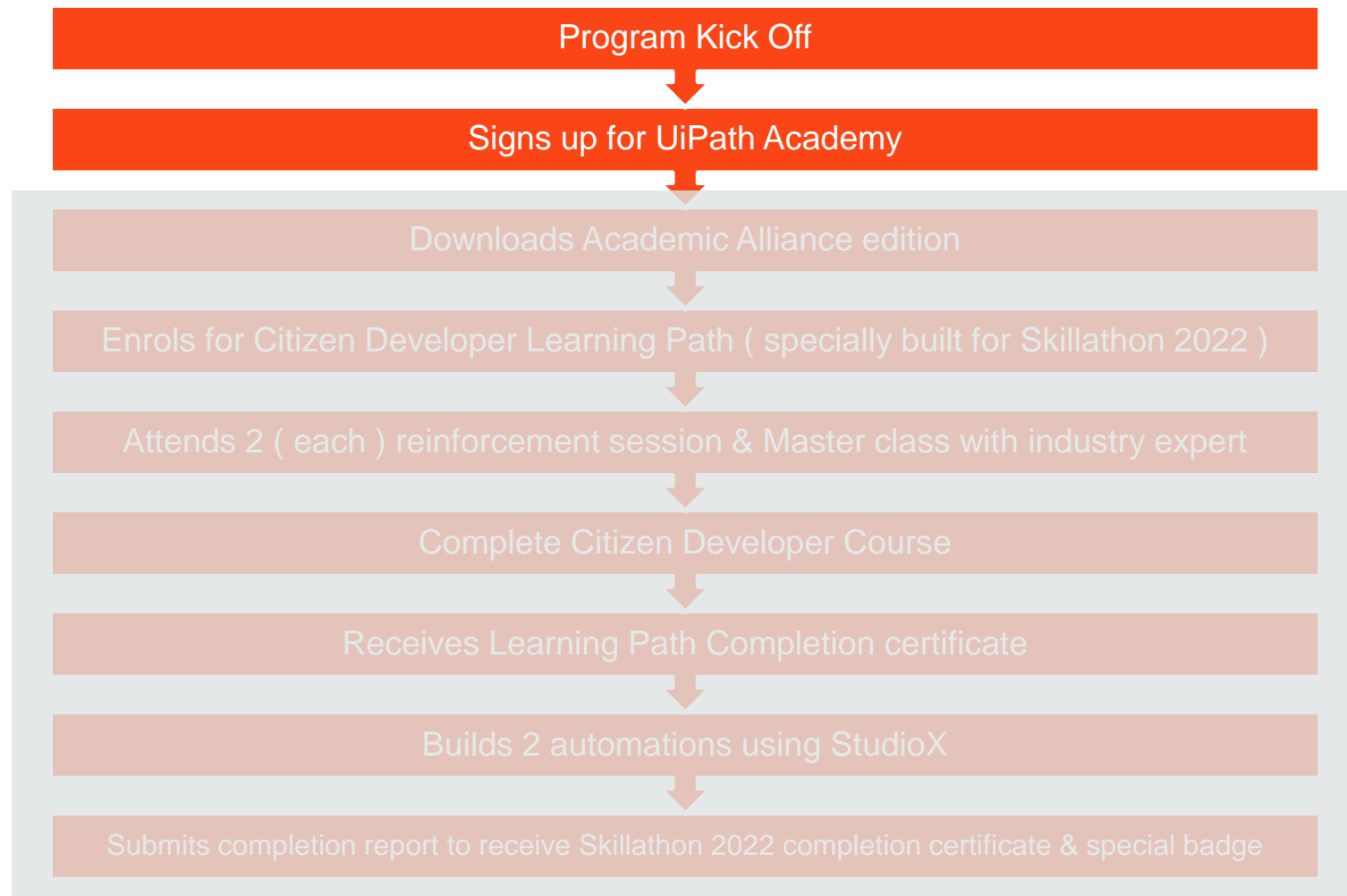
- 01** Step 1 – Sign up for UiPath Academy
- 02** Step 2 – Download UiPath Studio - Academic Alliance Edition
- 03** Step 3 – Enroll and Complete UiPath Citizen Developer Learning Path
- 04** Step 4 - Celebrate your success by sharing on social media (all Diploma's and Skillathon completion certificate)
- 05** Step 5 – Build 2 or more sample bots to apply the knowledge gained
- 06** Step 6 – Submit your report – Get a special UiPath Badge and recognition for top performers

Summary

01

Step 1 – Sign up for UiPath Academy

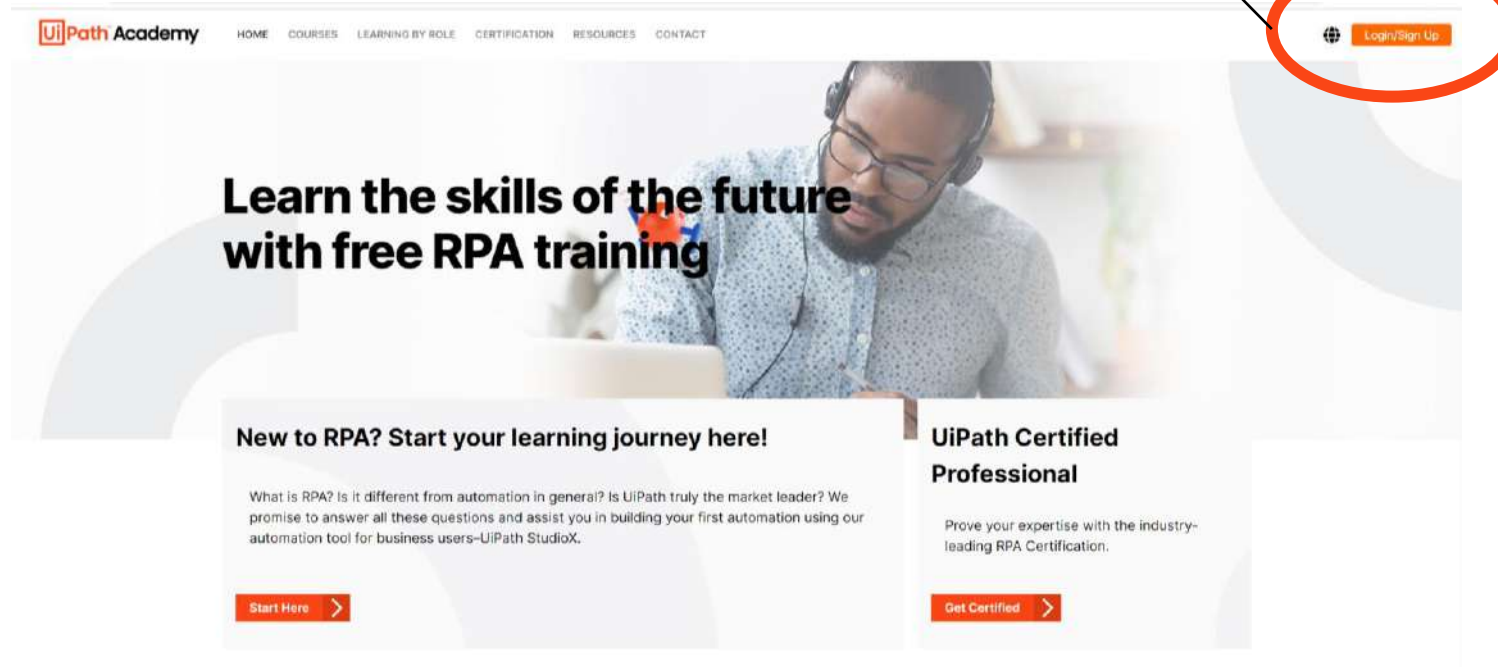
Student Journey – SKILL-A-THON 2022



To be eligible for the badge, students should sign in and complete the required learning paths during Skillathon 2022 timeline.

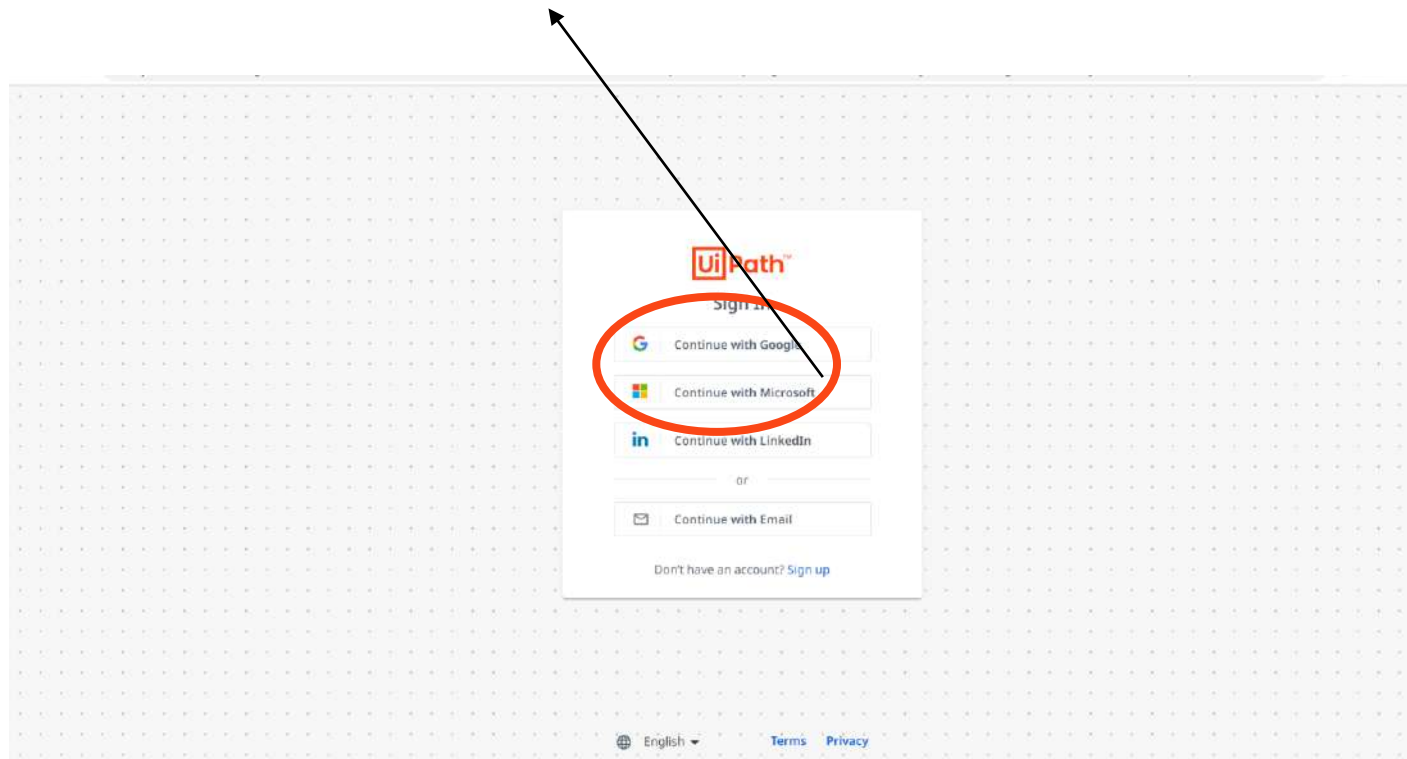
Sign up for UiPath Academy

1. Sign up - <https://academy.uipath.com/>



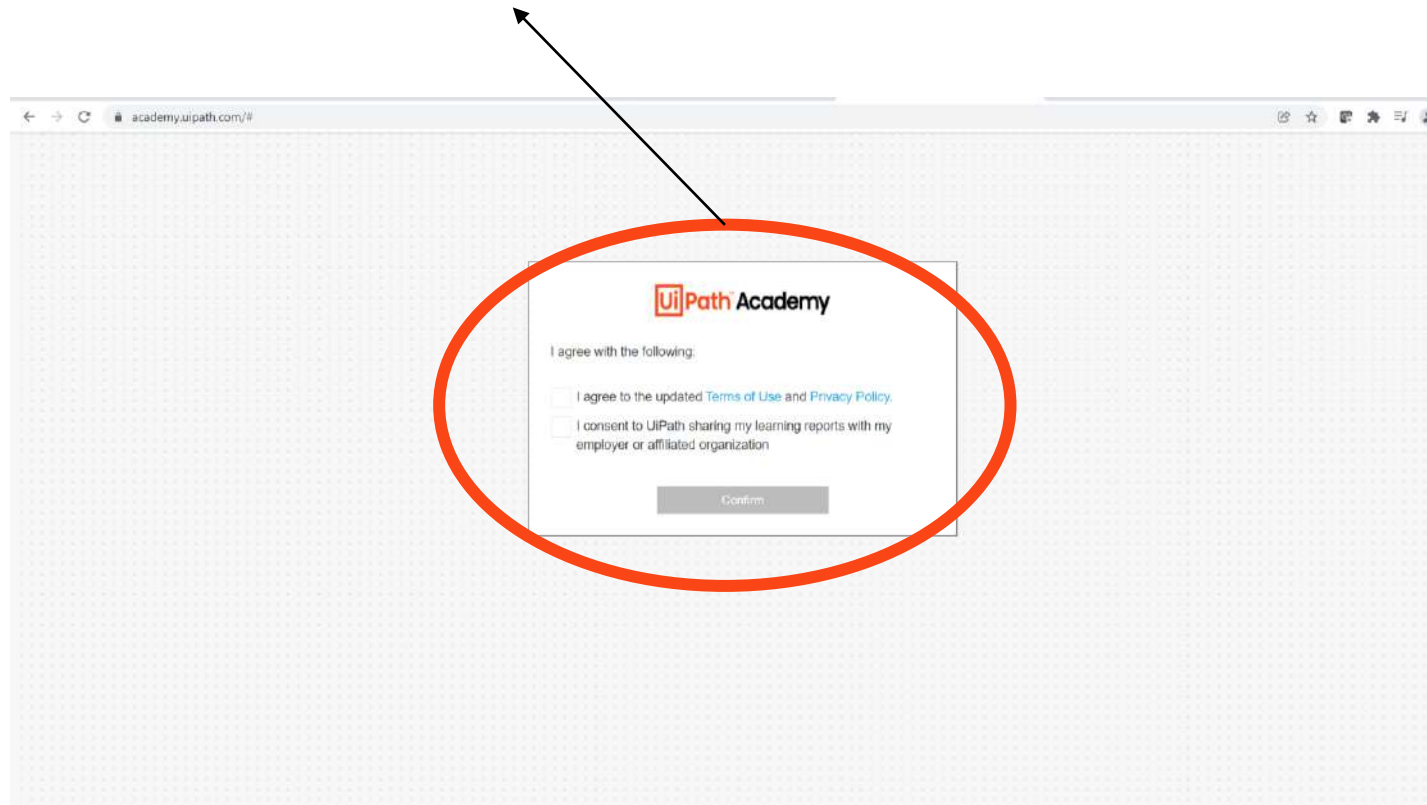
Sign up for UiPath Academy

2. Sign up using email or social profiles



Sign up for UiPath Academy

3. Agree to terms of use



The screenshot shows a web browser window with the address bar displaying 'academy.uipath.com/#'. The main content area features a white modal box with the UiPath Academy logo at the top. Below the logo, the text 'I agree with the following:' is displayed. There are two checkboxes: the first is 'I agree to the updated [Terms of Use](#) and [Privacy Policy](#).' and the second is 'I consent to UiPath sharing my learning reports with my employer or affiliated organization'. A 'Confirm' button is located at the bottom of the modal box. A red oval highlights the entire modal box, and a black arrow points from the text '3. Agree to terms of use' to the top of the oval.

Sign up for UiPath Academy

4. Update account

UiPath Academy

HOME MY DASHBOARD COURSES LEARNING BY ROLE CERTIFICATION RESOURCES CONTACT

Account settings

Update

Account settings

It is required to complete the mandatory fields before you can get full access to the platform

First Name *

Last Name

Username *

Primary Email *

Employment Status *

Company

Job Title

Country/Region *

Portal Language

Preferred Learning Language

English

English

Fill in

1. First Name * - << Fill in Name >>
2. Last Name - << Fill in Name >>
3. Username - << Fill in your username >>
4. Employment Status * - << Select **STUDENT** >>
5. Company - << Fill in **COLLEGE NAME** >>
6. Job Title - << Select **STUDENT** >>
7. Country/Region * - << Select **INDIA** >>

Press update

Mandatory
Please fill your college full name

Familiarise yourself with UiPath Academy by signing up for an intro course on RPA (Robotic Process Automation) ** technology

Learn RPA basics via **Step into RPA v4 course**

<https://academy.uipath.com/courses/step-into-rpa>

For Practice & preparation only

The screenshot shows the UiPath Academy website. The main heading is 'Step into Robotic Process Automation v4.0'. Below it, a description states: 'The course assumes no prior knowledge of RPA and takes a use-case-based approach. The student has an option to choose between Studio and StudioX to complete the course.' It also mentions '61382 enrolled students' and 'In progress'. At the bottom, there is a 'START LEARNING NOW' button and a 'FAVORITE' button.

Enrol and start learning

About UiPath StudioX (for Citizen Developers)

(<https://www.youtube.com/watch?v=PpNQp2M4JNM>)

For Practice &
preparation only

UiPath™ StudioX



Watch the **Story of Work** animation video playlist to understand what software automation is.

https://youtube.com/playlist?list=PLG3LgE4atuv9_tNY3-u9McxS1nyJkT0hK



Search



For Practice &
preparation only

The Story of Work

UiPath

5 videos • 5,785 views • Last updated on Feb 9, 2021

≡+ ↗

▶ Play all ↻ Shuffle

This is the Story of Work: how it began, how humans created too much of it, and how UiPath RPA is changing it for good. It's time to Reboot

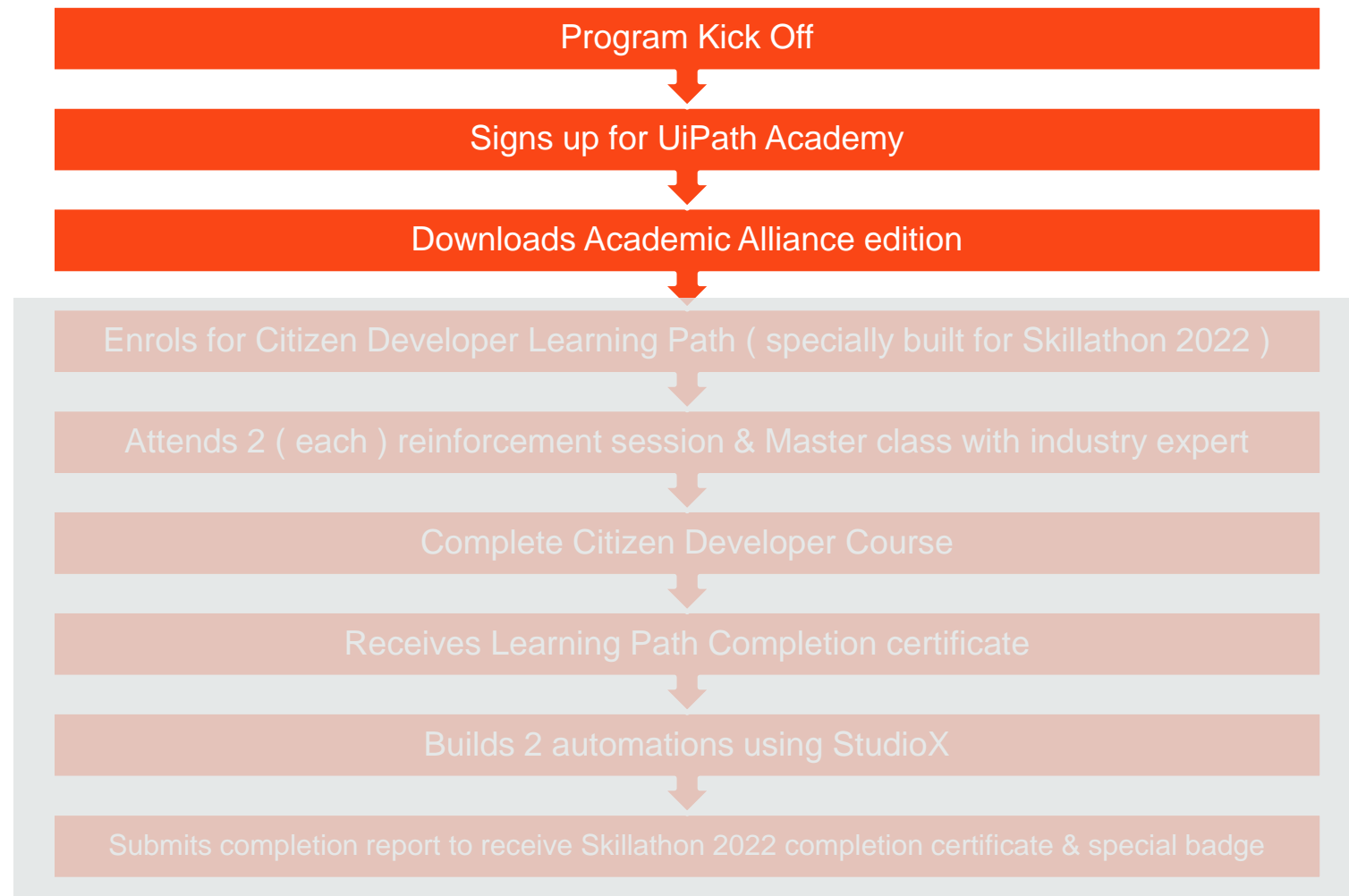
- 1 **the STORY of WORK**
UiPath • 78K views • 3 years ago
2:27
- 2 **INNOVATION**
UiPath • 20K views • 3 years ago
1:22
- 3 **The Story of Work: UiPath Academy**
UiPath • 6.6K views • 3 years ago
1:17
- 4 **The Story of Work: Scaling with your Imagination**
UiPath • 5.7K views • 3 years ago
1:15
- 5 **UiPath "Together": Automation in a Fast-Changing World**
UiPath • 119K views • 2 years ago
1:53

Summary

01 Step 1 – Sign up for UiPath Academy

02 Step 2 – Download UiPath StudioX - Academic Alliance Edition

Student Journey – SKILL-A-THON 2022



To be eligible for the badge, students should sign in and complete the required learning paths during Skillathon 2022 timeline.

Step 2 – Download UiPath StudioX - Academic Alliance Edition

1. Sign up on <https://www.uipath.com/landing/academic-studio-download>

The screenshot shows the 'Download UiPath Studio for students and educators' form. The form is titled 'Download UiPath Studio for students and educators' and includes the following fields and options:

- First Name *** and **Last Name *** (text input fields)
- Email *** (text input field)
- Your Role *** (radio buttons for ☐ Student / Learner and ☐ Educator / Trainer)
- Country *** (dropdown menu with 'Select...' and a downward arrow)
- Your institution / organization name *** (dropdown menu with 'Select...' and a downward arrow)
- Field of study / work *** (text input field)
- RPA Course start:** (calendar icon and 'dd-mm-yyyy' text)
- RPA Course end:** (calendar icon and 'dd-mm-yyyy' text)
- ☐ I would like to receive communications about UiPath tailored to my interests and preferences, including latest news about products, services, events and promotions. For more information, please see our [Privacy Policy](#).
- ☐ I declare that I have read and I agree with the [License Agreement](#)*
- Request now** (red button)

Below the form, there is a section titled 'Download instructions' which states: 'Download free UiPath Studio—Academic Alliance Edition. It includes support for students and educators through the Community Forum and Documentation Portal.' It also includes a 'Please note:' section with the following points:


- Your organization has agreed to licensing terms as part of the partnership agreement.
- This software does not come with phone or email support.
- Can't find your organization in the drop down? Please fill in [this form](#) and our team will get back to you.

Instructions

- Fill in name and Email
- Select Role – Student
- Country – India
- Institution name – India - < Your college name (will show in drop down)
- If you institution name is not there, please select first option – I can't find my institution in the list and manually fill college name
- Agree to terms
- Press – Request Now

Step 2 – Download UiPath StudioX - Academic Alliance Edition

2. Receive the email with License keys



UiPath Academic Alliance Edition Studio 2021.10

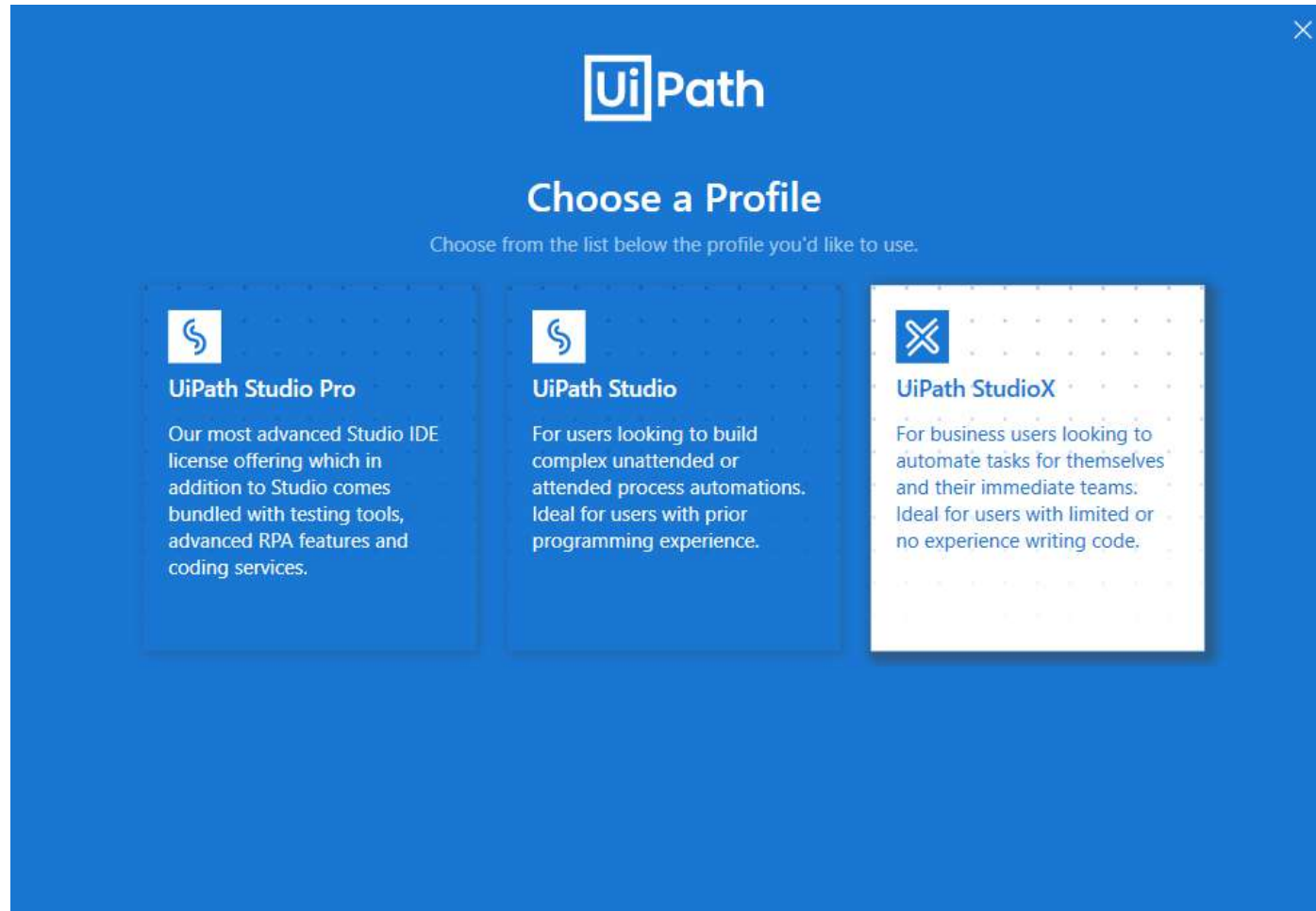


Download the software and activate the
license online
(as per instructions provided)

Installing Academic Alliance edition

Select StudioX as the profile

- Installation document, please download via https://drive.google.com/file/d/1_7cvEK_-HpoN3Abtrl8E6oAlwnOmnxbL/view?usp=sharing
- Configuration document - <https://drive.google.com/file/d/1dpX8FU9BQe0HI5tKfFW3PV1Zfl8I3U2N/view?usp=sharing>



Bookmark UiPath StudioX documentation

<https://docs.uipath.com/studiox/v2021.10/>

UiPath™ v2021.10 Product Lifecycle Submit Product Feedback Log In

The UiPath StudioX Guide

UiPath StudioX > English > v2021.10 > Home ▾ Search for...

Release Notes

2021.10.3

Getting Started

Introduction
Install Studio
Install the Excel Add-in
View All 8

Tutorials

Tutorials

Automation Projects

About Automation Projects
Managing Activities Packages
About Workflow Analyzer
View All 6

Creating Automations

Automation Basics
Object Repository
Automation Best Practices
View All 15

Subscribe

[Terms of Use](#) [Contact Us](#) [Our Ecosystem](#) [Academy](#) [Forum](#) [Start Trial](#)

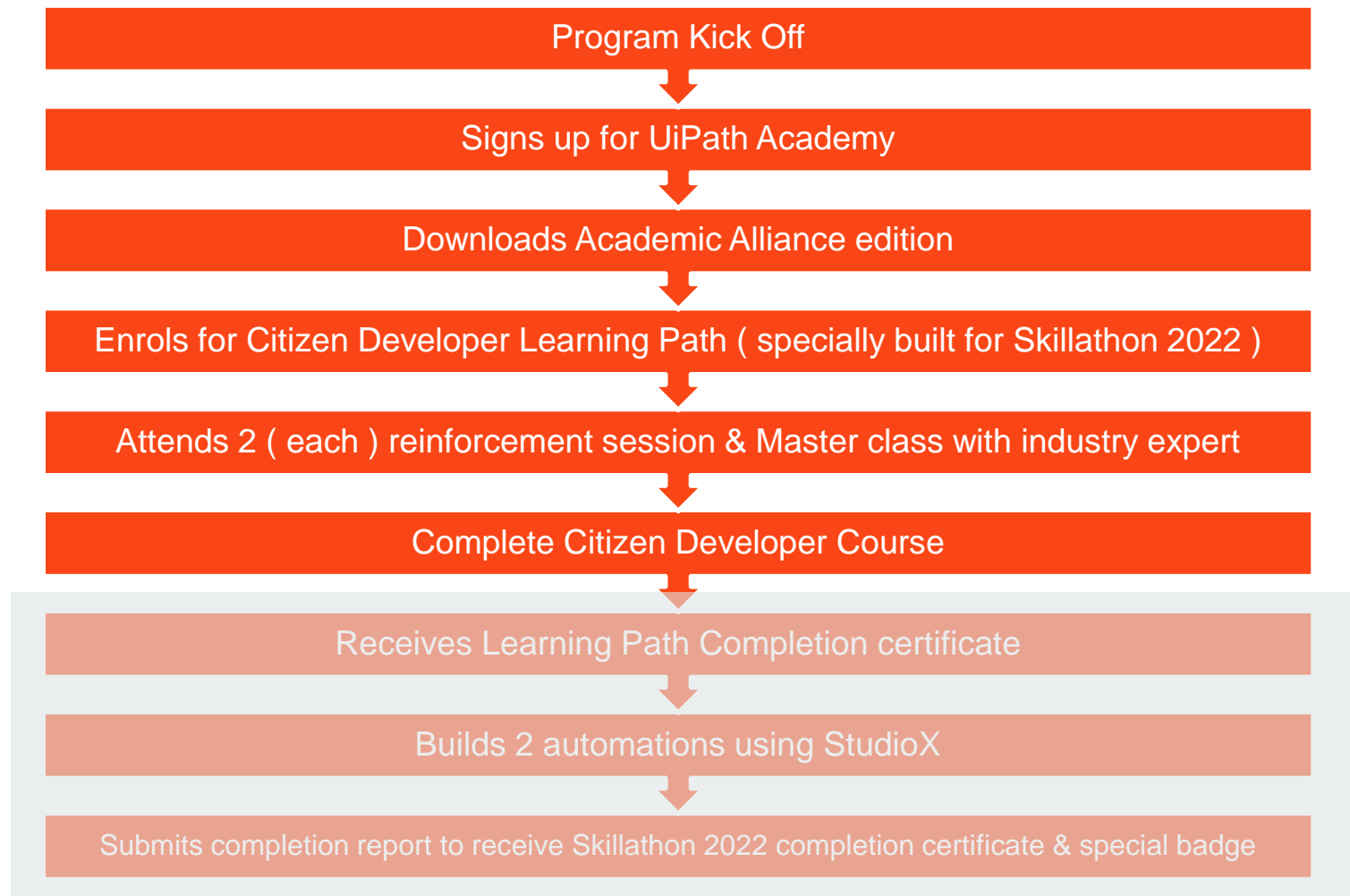
Summary

01 Step 1 – Sign up for UiPath Academy

02 Step 2 – Download UiPath Studio - Academic Alliance Edition

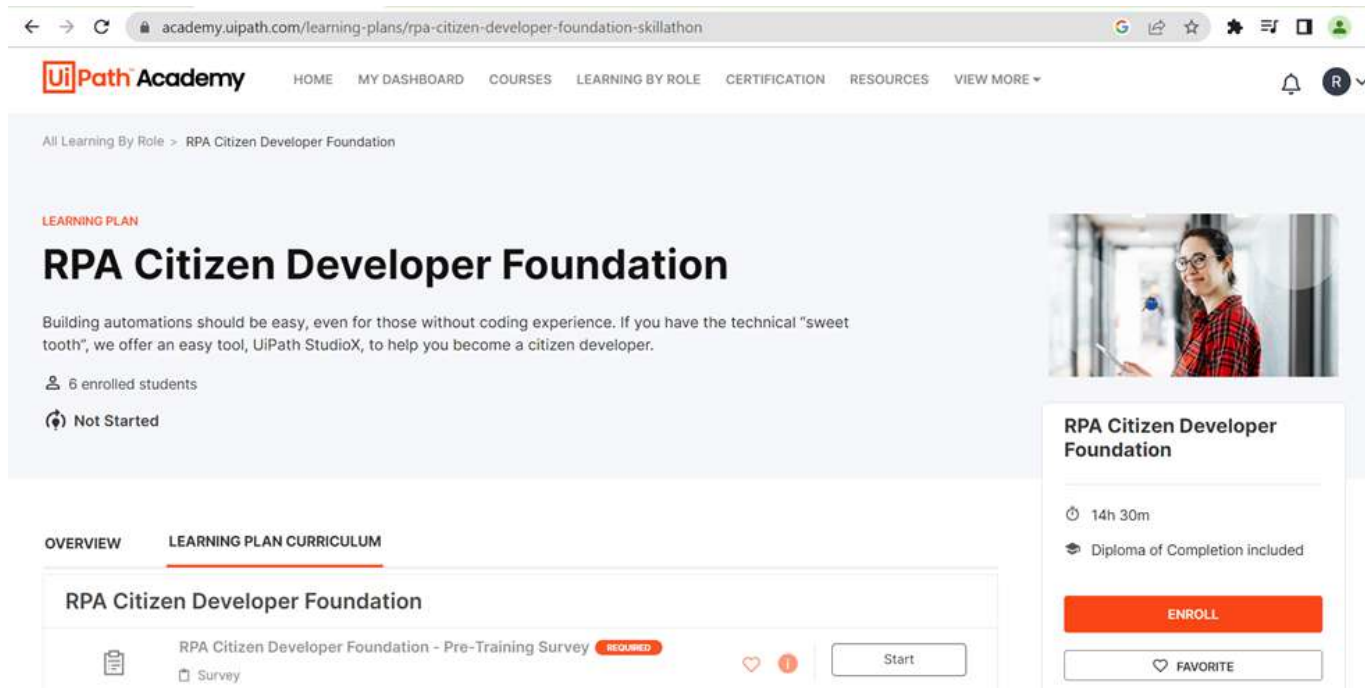
03 Step 3 – Enroll and Complete UiPath Citizen Developer Learning Path along with expert mentor sessions

Student Journey – SKILL-A-THON 2022



To be eligible for the badge, students should sign in and complete the required learning paths during Skillathon 2022 timeline.

Enroll and Complete UiPath Citizen Developer Learning Path



The screenshot shows the UiPath Academy website interface. The browser address bar displays the URL: academy.uipath.com/learning-plans/rpa-citizen-developer-foundation-skillathon. The page header includes the UiPath Academy logo and navigation links: HOME, MY DASHBOARD, COURSES, LEARNING BY ROLE, CERTIFICATION, RESOURCES, and VIEW MORE. Below the header, the breadcrumb trail reads "All Learning By Role > RPA Citizen Developer Foundation". The main content area features a "LEARNING PLAN" section for the "RPA Citizen Developer Foundation". It includes a description: "Building automations should be easy, even for those without coding experience. If you have the technical 'sweet tooth', we offer an easy tool, UiPath StudioX, to help you become a citizen developer." It also states "6 enrolled students" and "Not Started". To the right of the text is a photo of a woman. Below the photo, a summary box for the "RPA Citizen Developer Foundation" shows a duration of "14h 30m" and "Diploma of Completion included", with an orange "ENROLL" button and a "FAVORITE" button. At the bottom, the "LEARNING PLAN CURRICULUM" tab is active, showing a list of items. The first item is "RPA Citizen Developer Foundation - Pre-Training Survey" marked as "REQUIRED" with a "Start" button.

- Enrol to Skillathon learning plan via <https://academy.uipath.com/learning-plans/rpa-citizen-developer-foundation-skillathon>
- The course link will not work if you are not signed into UiPath Academy

Enroll and Complete UiPath Citizen Developer Learning Path

The screenshot shows the UiPath Academy website. The browser address bar displays the URL: academy.uipath.com/learning-plans/rpa-citizen-developer-foundation-skillathon. The website header includes the UiPath Academy logo and navigation links: HOME, MY DASHBOARD, COURSES, LEARNING BY ROLE, CERTIFICATION, RESOURCES, and VIEW MORE. Below the header, the page title is "All Learning By Role > RPA Citizen Developer Foundation". The main content area features a "LEARNING PLAN" section for the "RPA Citizen Developer Foundation". It includes a description: "Building automations should be easy, even for those without coding experience. If you have the technical 'sweet tooth', we offer an easy tool, UiPath StudioX, to help you become a citizen developer." Below this, it states "6 enrolled students" and "Not Started". To the right of the text is a photo of a woman. Below the photo is a summary box for the "RPA Citizen Developer Foundation" course, which lists a duration of "14h 30m" and "Diploma of Completion included". A prominent orange "ENROLL" button is visible, along with a "FAVORITE" button. At the bottom, there is a table with the heading "RPA Citizen Developer Foundation" and one row for the "RPA Citizen Developer Foundation - Pre-Training Survey" marked as "REQUIRED" with a "Start" button.

Click Enrol and start learning

<https://academy.uipath.com/learning-plans/rpa-citizen-developer-foundation-skillathon>

Enroll and Complete UiPath Citizen Developer Learning Path

The screenshot shows the UiPath Academy website with the URL academy.uipath.com/learning-plans/rpa-citizen-developer-foundation-skillathon. The page title is "RPA Citizen Developer Foundation". It lists several modules, each with a "Start Learning Now" button. An arrow points from the "Start Learning Now" button of the "Build Your First Automation with StudioX" module to a callout box.

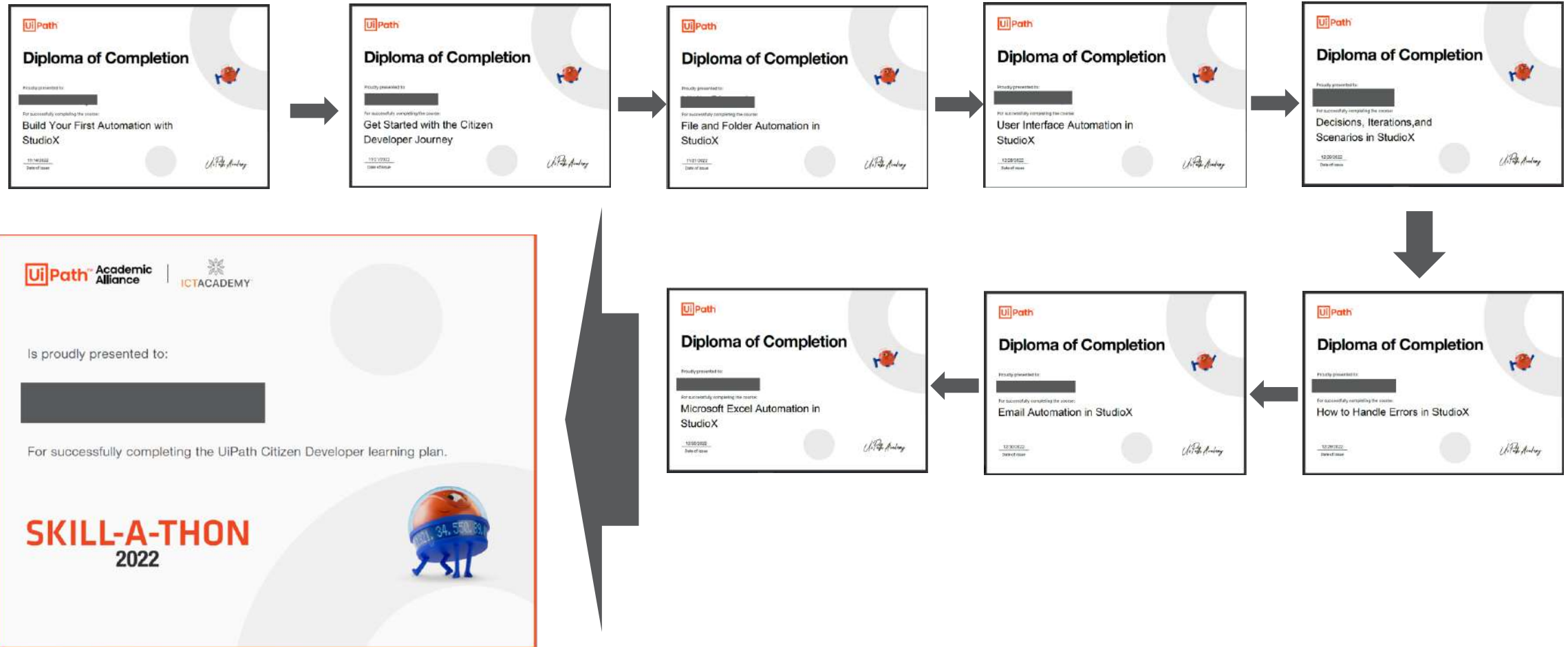
Module Name	Duration	Start Learning Now
RPA Citizen Developer Foundation - Pre-Training Survey	Survey	Start
Build Your First Automation with StudioX	1 Modules, 2h 30m	Start Learning Now
Get Started with the Citizen Developer Journey	1 Modules, 1h	Start Learning Now
File and Folder Automation in StudioX	1 Modules, 1h	Start Learning Now
User Interface Automation in StudioX	1 Modules, 2h	Start Learning Now
Decisions, Iterations, and Scenarios in StudioX	1 Modules, 2h	Start Learning Now
How to Handle Errors in StudioX	1 Modules, 1h 20m	Start Learning Now
Email Automation in StudioX	1 Modules	Start Learning Now

- The learning path has modules, and each module will issue a **Diploma of Completion**.
- Please collect all **Diploma of Completion** and complete the learning plan to receive your **Completion certificate**

<https://academy.uipath.com/learning-plans/rpa-citizen-developer-foundation-skillathon>

UiPath Skillathon 2022 -

Collect all Diploma of Completions on UiPath Academy, before building your bot



Complete UiPath Citizen Developer Learning Path

The screenshot shows the UiPath Academy website with the URL academy.uipath.com/learning-plans/rpa-citizen-developer-foundation-skillathon. The navigation bar includes links for HOME, MY DASHBOARD, COURSES, LEARNING BY ROLE, CERTIFICATION, RESOURCES, and VIEW MORE. The main content area lists five modules, each with a 'REQUIRED' tag and a 'Start Learning Now' button:

- How to Handle Errors in StudioX (1 Modules, 1h 20m)
- Email Automation in StudioX (1 Modules, 1h)
- Microsoft Excel Automation in StudioX (1 Modules, 2h 40m)
- Automation Bootcamp with StudioX (1 Modules, 1h 30m)
- RPA Citizen Developer Foundation Assessment (Scorm, 30m)

At the bottom, a 'Diploma of completion' section is visible, indicating that the user must 'Complete the Learning Plan to unlock' the certificate.

Is proudly presented to:

For successfully completing the UiPath Citizen Developer learning plan.

SKILL-A-THON
2022

A cartoon character wearing a blue and red helmet with a digital display showing '34.58.89' is running.

Receive learning path completion certificate

Complete 2 Instructor-led reinforcement sessions (recorded)

Session 1

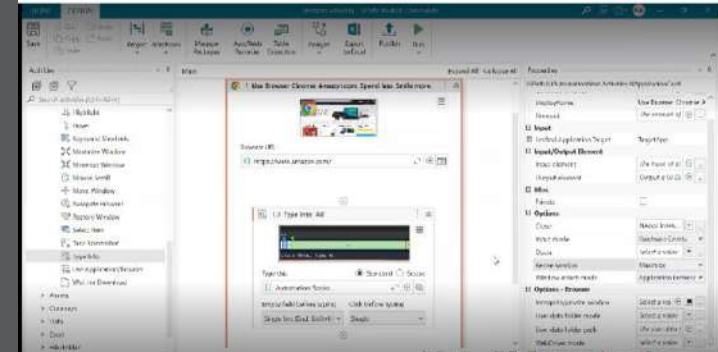
Video Link - <https://youtu.be/VCaSh677fPA>



After earning a Diploma Of Completion for the module -
Decisions, Iterations, and Scenarios in StudioX

Session 2

Video Link - <https://youtu.be/dIM7hH6OtEQ>



After earning a Diploma Of Completion for the module -
Microsoft Excel Automation in StudioX

Attend two live Master sessions with Industry experts

10 Jan 2023



17 Jan 2023



<< Please contact your faculty SPOC for event details >>

Summary

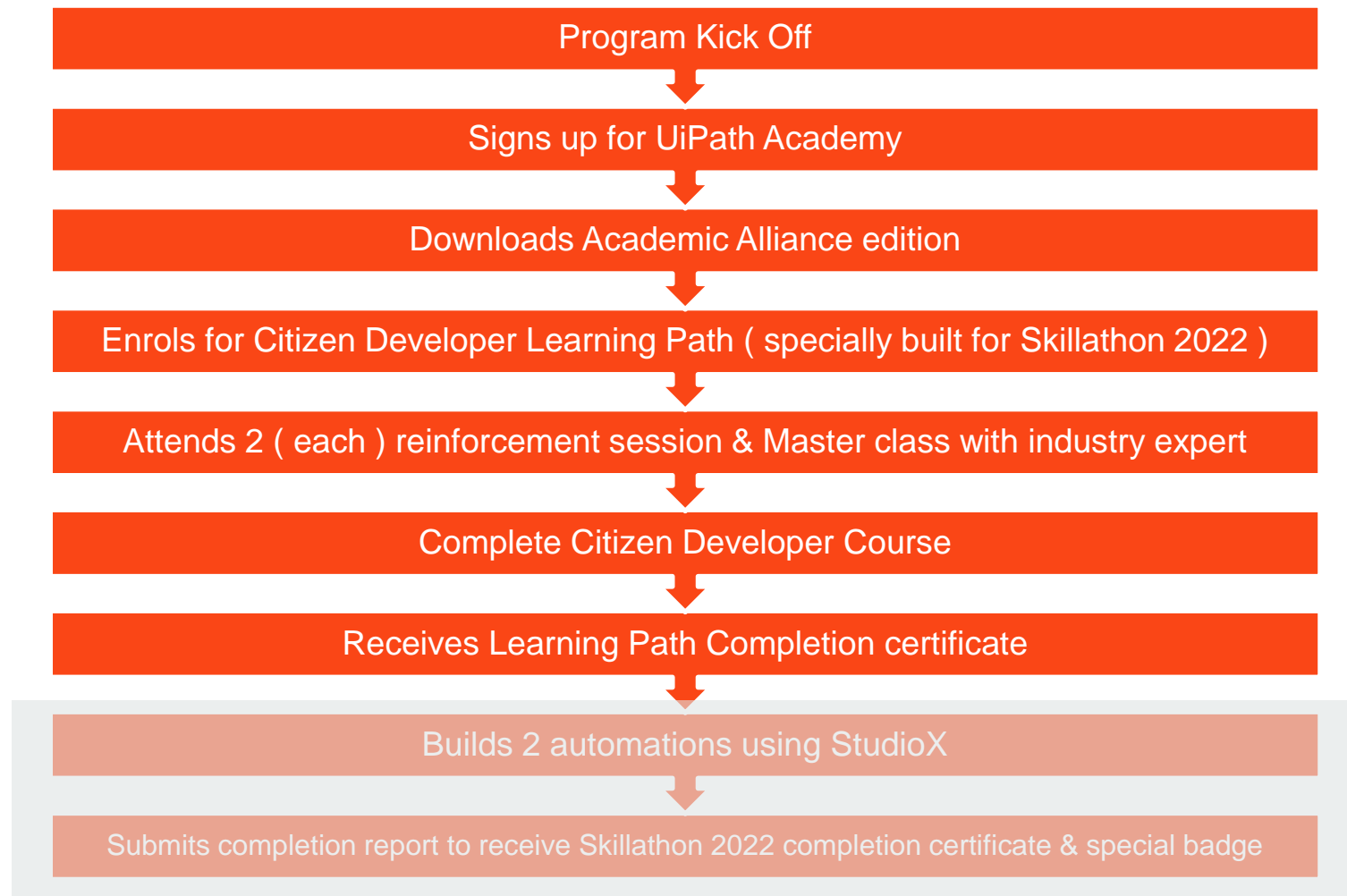
01 Step 1 – Sign up for UiPath Academy

02 Step 2 – Download UiPath Studio - Academic Alliance Edition

03 Step 3 – Enroll and Complete UiPath Citizen Developer Learning Path along with expert mentor sessions

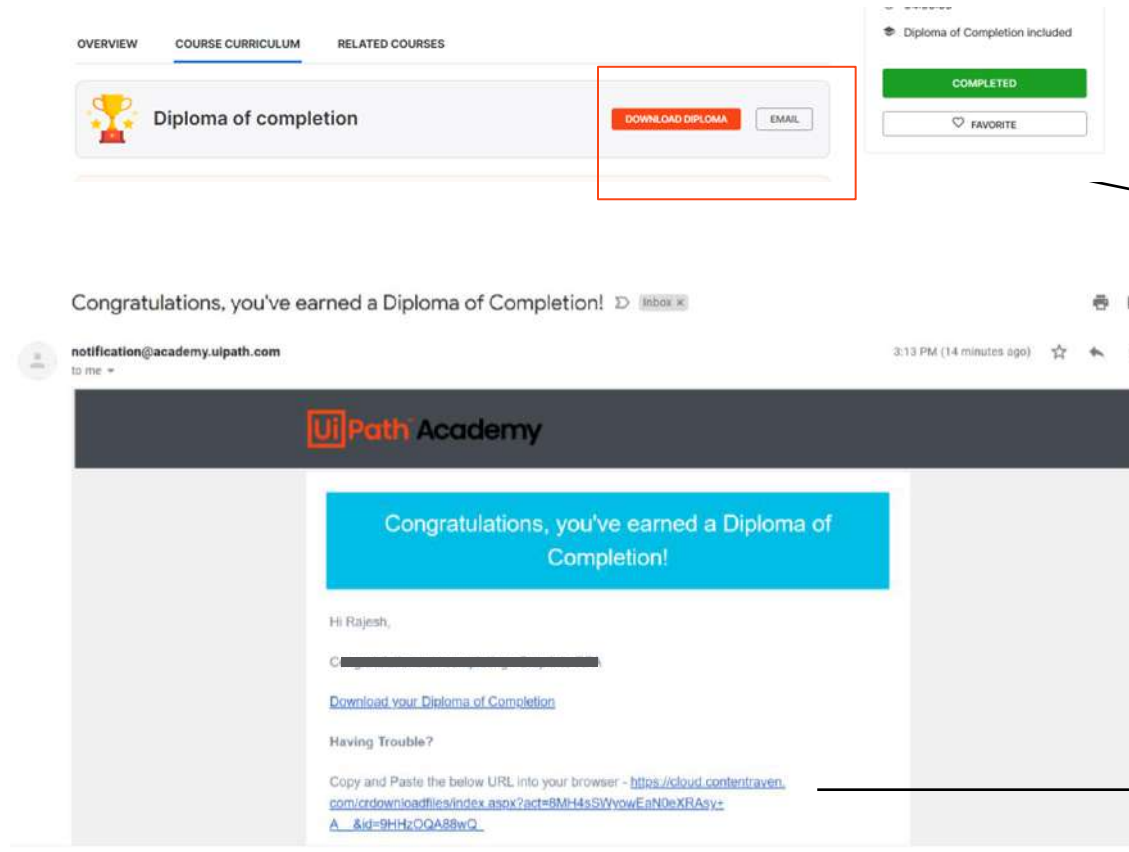
04 Step 4 - Celebrate your success by sharing on social media (all Diploma's and Skillathon completion certificate)

Student Journey – SKILL-A-THON 2022



To be eligible for the badge, students should sign in and complete the required learning paths during Skillathon 2022 timeline.

Step 4 - Celebrate your success by sharing on social media (all Diploma and Skillathon completion certificates)



Download or Email the same
For all modules or learning plan

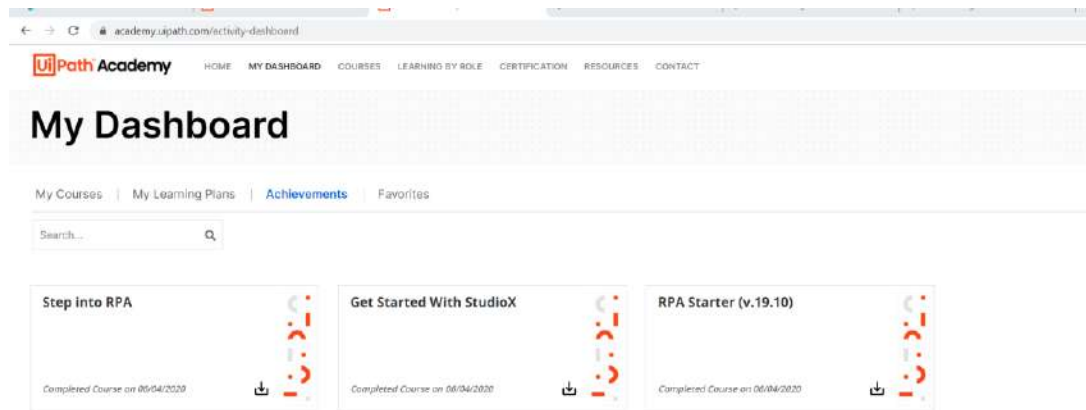
Copy this URL for validating the
certificate

Sample certificate link

https://cloud.contentraven.com/crdownloadfiles/index.aspx?act=8MH4sSWyowEaN0eXRAsy+A_&id=9HHzOQA88wQ_

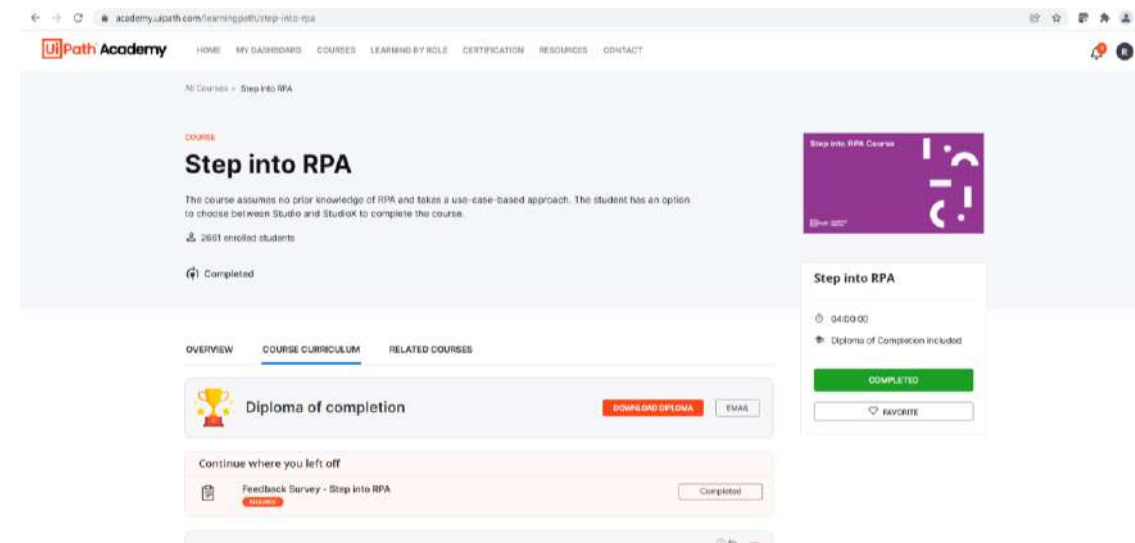
Step 4 - Celebrate your success by sharing on social media (all Diploma and Skillathon completion certificates)

Download any certificate –
My Dashboard >> Achievements



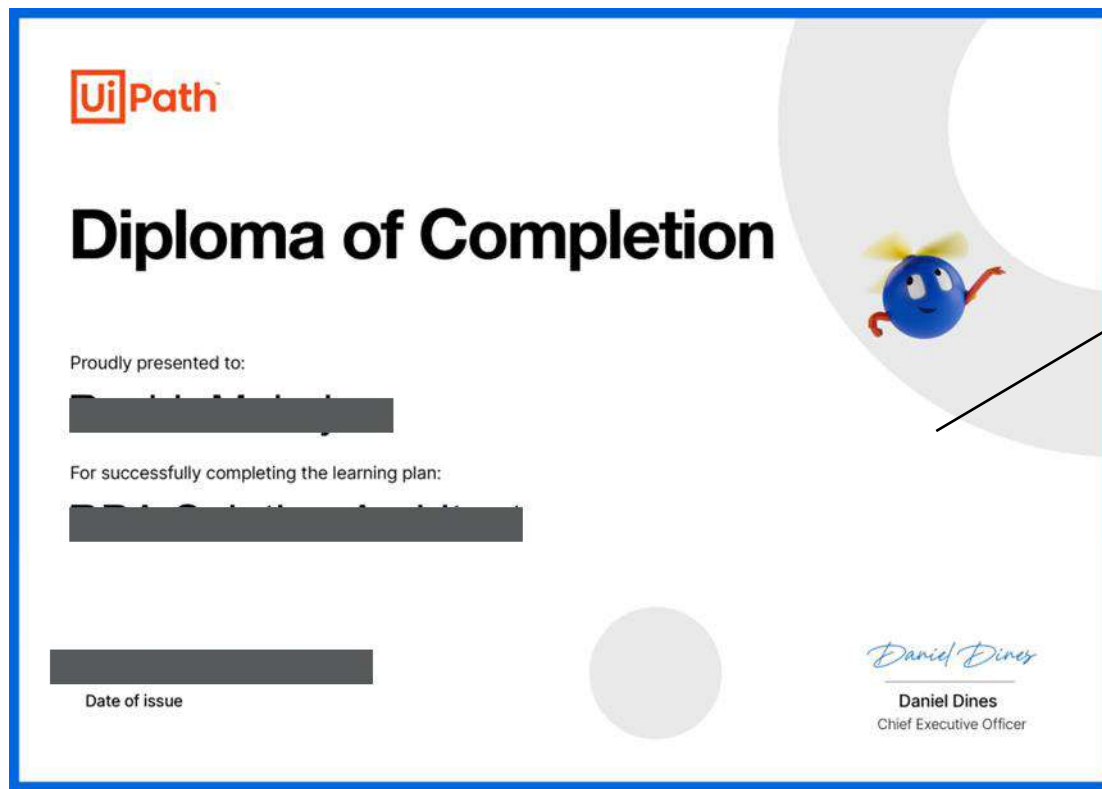
or

Click on course URL to see the Diploma of completion
Like <https://academy.uipath.com/learningpath/step-into-rpa>



Step 4 - Celebrate your success by sharing on social media (all Diploma and Skillathon completion certificates)

Celebrate your success on Social Media



Share certificate screenshots on LinkedIn, Facebook, Twitter and other social media platforms

Join the conversation using

Primary # hashtag
#UiPathSkillathon2022

Tag
@UiPath @ictacademyindia

Secondary # hashtag
#RPASkills #RPACitizenDeveloper #IndiaSkills2022

Summary

- 01** Step 1 – Sign up for UiPath Academy

- 02** Step 2 – Download UiPath Studio - Academic Alliance Edition

- 03** Step 3 – Enroll and Complete UiPath Citizen Developer Learning Path along with expert mentor sessions

- 04** Step 4 - Celebrate your success by sharing on social media (all Diploma's and Skillathon completion certificate)

- 05** Step 5 – Build 2 or more sample bots to apply the knowledge gained

Student Journey – SKILL-A-THON 2022



To be eligible for the badge, students should sign in and complete the required learning paths during Skillathon 2022 timeline.

Important Message

Now that you have completed the UiPath Citizen Developer learning plan, it is time to apply your knowledge.

Our instructor has shared five scenarios and how he has built the solution using StudioX. Please find videos and sample solution files for reference.

We recommend exploring and building the bot based on the instructions provided.

Please record your video of the bot running (give your voice to share step-by-step instructions) on Youtube and title as - **#UiPathSkillathon2022 Bot Building Exercise**


Please don't limit your creativity to the five examples (recommended) but also try exploring it to real life use cases (things which you may do on a day-to-day basis)

Sample Bot 1 - Zodiac Sign Finder

Code a Robot in UiPath StudioX to display an individual's sun sign by entering the Date of birth of an individual and produce the output in the message box.

Open the URL("<https://astrologyfutureeye.com/astro-calculators/sun-sign-calculator>") using a Browser Activity

- Enter the 'Date', 'Months' and 'Years' in the drop-down box
- Click on the Calculate button to the zodiac sign details.
- From the details page, fetch the sun sign and display it to the user using a message box.



Bot video demo -

<https://www.youtube.com/watch?v=kyl1VFEiTmw>




Sample Solution File

<https://drive.google.com/file/d/1vwmYm46hBODX3QnlgJ9YuJdW6KsGZ3ik/preview>

Sample Bot 2 - UiPath Careers

Code a Robot in UiPath StudioX that will navigate to the UiPath careers page and export a list of all UiPath careers to an Excel document.

- Open the URL("<https://careers.uipath.com/careers/jobs>") using a Browser Activity
- Scrape the **Job Role**, **Location**, and **Categories** from the careers page using Table Extraction functionality.
- Save the scraped data in the **UiPath Jobs Details.xlsx** file present in the project directory.



Building video demo -
https://www.youtube.com/watch?v=Vr02OE0_i9k




Sample Solution File
https://drive.google.com/file/d/1U6HTno0z_WRU4jDaA-AcIR1IBHa-Ei5-/preview

Sample Bot 3 - Participation Certificate


Code a Robot in UiPath StudioX that generates a certificate of participation for all the participants who attended the workshop.

- Read the **CERTIFICATE OF PARTICIPATION.pptx** file to enter the participant's name
- Replace **XYZ** with the participant's name present in the **Participants Details.xlsx** file
- Save the edited certificate file as the participant's name in **PDF** format.
- Repeat the steps for all the participants



Input Files for building the bot

https://drive.google.com/file/d/1bp0_7MkpdY0YRJEV_MHcH9EyYH9oG4IG/view?usp=sharing



Building video demo -

<https://www.youtube.com/watch?v=UF54HLR1GyM>




Sample Solution File

<https://drive.google.com/file/d/11rPTBCxctPu3mOjOzL7HKBldsPa9Y9tR/view?usp=sharing>

Sample Bot 4 - IMDB Movie Rating

Code a Robot in UiPath StudioX to display the movie rating by entering a movie name and producing the output in the message box.

- Open the URL("**<https://www.imdb.com>**") using a Browser Activity
- Enter the movie name in the search box
- Click on the movie name from the search result to display the movie details page
- From the details page fetch the movie rating and display it to the user using a message box activity.



Building video demo -

<https://www.youtube.com/watch?v=27waT-T48Mo>




Sample Solution File

<https://drive.google.com/file/d/1WIU1qsTKuoSlniBe-Q-JCpflzKolvMPK/view?usp=sharing>

Sample Bot 5 – RPA Challenge

Code a Robot in UiPath StudioX that input data from a spreadsheet into the form field.

- Download the spreadsheet from <https://rpachallenge.com/> by clicking on the **DOWNLOAD EXCEL** button
- Open the URL("<https://rpachallenge.com/>") using a Browser Activity
- Using excel activities read the data from the spreadsheet.
- Enter the current row into the corresponding fields named **First Name, Last Name, Role in Company, Company Name, Address, Email, and Phone Number**.
- Click on the **SUBMIT** button once all the data are entered.
- Repeat the process for all the remaining data present in the spreadsheet.



Building video demo -
<https://www.youtube.com/watch?v=P1fWey5GwvY&t=395s>



Sample Solution File
<https://drive.google.com/file/d/1PNJRCcVaB3H8VE2LbXX6vV7gXqTzWlw/view?usp=sharing>

Summary

01

Step 1 – Sign up for UiPath Academy

02

Step 2 – Download UiPath Studio - Academic Alliance Edition

03

Step 3 – Enroll and Complete UiPath Citizen Developer Learning Path along with expert mentor sessions

04

Step 4 - Celebrate your success by sharing on social media (all Diploma's and Skillathon completion certificate)

05

Step 5 – Build 2 or more sample bots to apply the knowledge gained

06

Step 6 – Submit your report – Get a special UiPath Badge

Student Journey – SKILL-A-THON 2022



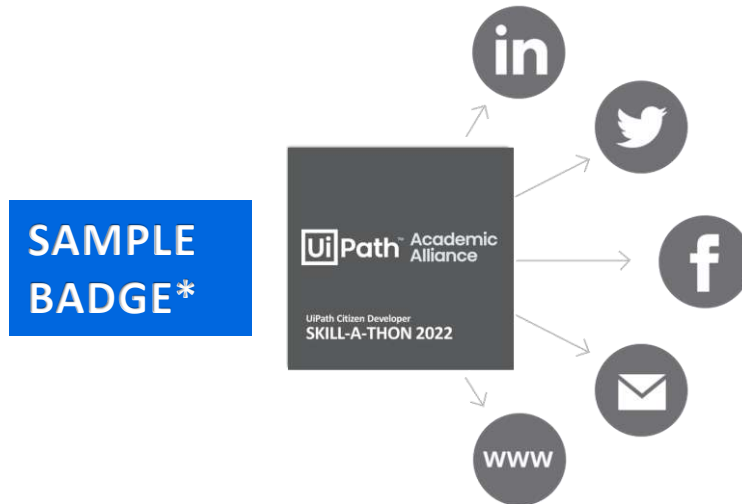
To be eligible for the badge, students should sign in and complete the required learning paths during Skillathon 2022 timeline.

Claim your UiPath Skillathon 2022 Badge

1. Upon Completion of your learning journey, please submit the form to claim your badge – <https://forms.gle/A4T5dEfkbQXfA1nf6>
2. Things needed for submission
 1. Please share the verifiable link to the UiPath Academy Diploma of Completion for Skillathon.
(Hint - Start with <https://crlearningpath.s3.amazonaws.com/crcloud/learningpathcertificate/> or <https://cloud.contentraven.com/crdownloadfiles>)
 2. Youtube videos to sample bots you have built (Use title of the project and #UiPathSkillathon2022)
3. Please share the verifiable link to the UiPath Academy Diploma of Completion for Skillathon.
(Hint - Start with <https://crlearningpath.s3.amazonaws.com/crcloud/learningpathcertificate/> or <https://cloud.contentraven.com/crdownloadfiles>)

Recommended to use your personal email id, when claiming the UiPath Skillathon 2022 Badge

UiPath Skillathon 2022 Badge




Upon submitting your final report, with proof of earning or completing -

- Diploma of Completion
- 2 videos of BOTs built using UiPath StudioX

You will receive a verifiable **UiPath Citizen Developer Skillathon 2022** badge issued thru the UiPath Credential platform and also get listed on UiPath Credential Directory.

UiPath Credential - <https://credentials.uipath.com/>
Directory - <https://credentialsdirectory.uipath.com>

* Designs may change subject to approvals



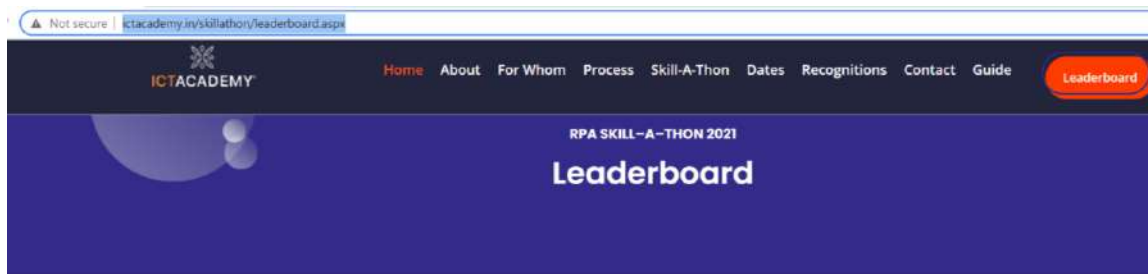
Top Performing
students will
also be
recognized with
UiPath Swag



Follow your institution progress on #RPASKillathon 2022 using the Leaderboard

2022

<http://www.ictacademy.in/skillathon/leaderboard.aspx>



S.No	Institution Name	State	Students Enrolled	Students Learning Not started	Students Learning In progress	Students Completed Learning	UiPath Academic Alliance software Downloaded
1	Sengamala Thayar Educational Trust Women's College	Tamil Nadu	2077	2077	0	0	0
2	Sri Akilandeswari Women's College	Tamil Nadu	1886	1886	0	0	0
3	Rajalakshmi Engineering College	Tamil Nadu	861	861	0	0	0
4	Vivekanandha College of Engineering For Women (Autonomous)	Tamil Nadu	797	797	0	0	0

Parameters

- Name of College
- Students Enrolled
- Students Learning UiPath Academy (Updated every 3 hours)
 - Students enrolled
 - Not Started
 - In Progress
 - Completed
- # of Diploma issued
- # of Projects built

Participate on Social Media using #UiPathSkillathon2022

Thank You

