

Physics REBoot Venezuela.
Bootcamp # 3: Quantum Information Science & Technology.

Quantum algorithms: *a very short introduction*¹

J. G. R. Sánchez Chávez
Universidad de los Andes.

Miguel Luna
Universidad Católica Andrés Bello.

Kevin Durán
Universidad de los Andes.

Timothy Sandoval
Universidad de Carabobo.

Barbara Montañes
Instituto Venezolano de Investigaciones Científicas.


Sara Gonzalez
Universidad Simón Bolívar.

Shor's Algorithm

By Miguel Angel Luna Molinares

Quantum Fourier transform (QFT)

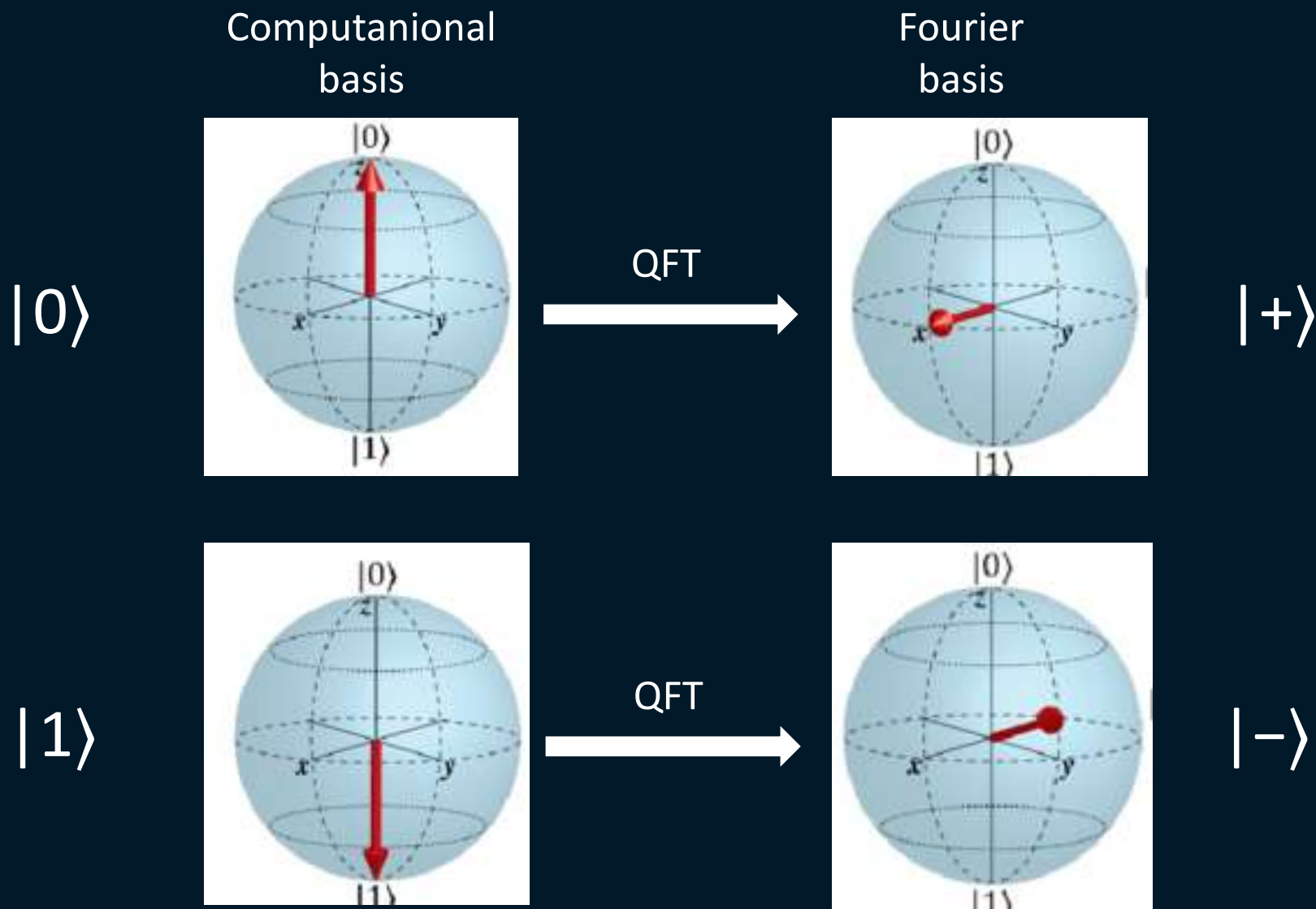
QFT is effectively a change of basis from the computational basis to Fourier basis.



The gate that takes you from the state zero to the state plus and state one to the state minus, is the Hadamard gate!

$$H = \frac{1}{\sqrt{2}} \begin{bmatrix} 1 & 1 \\ 1 & -1 \end{bmatrix}$$

Quantum Fourier transform (QFT)



Quantum Fourier transform (QFT)

n qubits: 2^n basis state

$$N = 2^n$$

$$|\tilde{x}\rangle = \text{QFT} |x\rangle = \frac{1}{\sqrt{N}} \sum_{y=0}^{N-1} e^{\frac{2\pi i xy}{N}} |y\rangle$$

Quantum Fourier transform (QFT)

Example: 1-qubit case [$N = 2^1=2$]

$$|\tilde{x}\rangle = \text{QFT}|x\rangle = \frac{1}{\sqrt{2}} \sum_{y=0}^{2-1=1} e^{\frac{2\pi i xy}{N}} |y\rangle = \frac{1}{\sqrt{2}} \left[e^{\frac{2\pi i x 0}{2}} |0\rangle + e^{\frac{2\pi i x 1}{2}} |1\rangle \right] = \frac{1}{\sqrt{2}} [|0\rangle + e^{i\pi x} |1\rangle]$$

When $x = 0$

$$\text{QFT}|0\rangle = \frac{1}{\sqrt{2}} [|0\rangle + e^{i\pi 0} |1\rangle] = \frac{1}{\sqrt{2}} [|0\rangle + |1\rangle] = |+\rangle$$

When $x = 1$

$$\text{QFT}|1\rangle = \frac{1}{\sqrt{2}} [|0\rangle + e^{i\pi 1} |1\rangle] = \frac{1}{\sqrt{2}} [|0\rangle - |1\rangle] = |-\rangle$$

What's happen when we have to work with multiple qubits?

Quantum Fourier transform (QFT)

What kind of notation do we should use for multiple qubits?
Decimal or binary?

$$|y\rangle = |4\rangle$$

$$|y\rangle = |100\rangle$$

$$|y\rangle = |y_1 y_2 y_3\rangle$$

$$|y\rangle = |100\rangle = |2^2 \cdot 1 + 2^1 \cdot 0 + 2^0 \cdot 0\rangle = |4\rangle$$

Quantum Fourier transform (QFT)

So, let's we write the following:

$$y = \sum_{k=1}^n y_k 2^{n-k}$$

Then, we write a new expretion for QFT:

$$|\tilde{x}\rangle = \frac{1}{\sqrt{N}} \sum_{y=0}^{N-1} e^{2\pi i x \sum_{k=1}^n y_k 2^{-k}} |y_1 y_2 y_3 \dots y_n\rangle$$

$$|\tilde{x}\rangle = \frac{1}{\sqrt{N}} \sum_{y=0}^{N-1} \prod_{k=1}^n e^{\frac{2\pi i x y_k}{2^k}} |y_1 y_2 y_3 \dots y_n\rangle$$

$$|\tilde{x}\rangle = \frac{1}{\sqrt{N}} \left[|0\rangle + e^{\frac{2\pi i x}{2}} |1\rangle \right] \otimes \left[|0\rangle + e^{\frac{2\pi i x}{2^2}} |1\rangle \right] \otimes \left[|0\rangle + e^{\frac{2\pi i x}{2^3}} |1\rangle \right] \otimes \dots \otimes \left[|0\rangle + e^{\frac{2\pi i x}{2^n}} |1\rangle \right]$$

Quantum Fourier transform (QFT)

In summary, what we have done is take $|x\rangle$, apply to it a QFT and as result we have a new form.

$$\begin{array}{c} |x\rangle = |x_1 x_2 x_3 \dots x_n\rangle = |x_1\rangle \otimes |x_2\rangle \otimes |x_3\rangle \otimes \dots \otimes |x_n\rangle \\ \text{QFT} \downarrow \\ |\tilde{x}\rangle = \frac{1}{\sqrt{N}} \left[|0\rangle + e^{\frac{2\pi i x}{2}} |1\rangle \right] \otimes \left[|0\rangle + e^{\frac{2\pi i x}{2^2}} |1\rangle \right] \otimes \left[|0\rangle + e^{\frac{2\pi i x}{2^3}} |1\rangle \right] \otimes \dots \otimes \left[|0\rangle + e^{\frac{2\pi i x}{2^n}} |1\rangle \right] \end{array}$$

Notice that each qubit went from $|x_k\rangle$ to $\left[|0\rangle + e^{\frac{2\pi i x}{2^k}} |1\rangle \right]$

Now we can see something very clearly. The main difference between each term of the QFT is the phases.

Quantum Fourier transform (QFT)

If we have $|\tilde{x}\rangle = |\tilde{0}\rangle$ (which really is QFT of $|000\rangle$), we do not have any phases contribution.

Otherwise, if I have $|\tilde{x}\rangle = |\tilde{7}\rangle$ (which really is QFT of $|111\rangle$), we will.

Therefore, it give us two hints of form of QFT circuit:

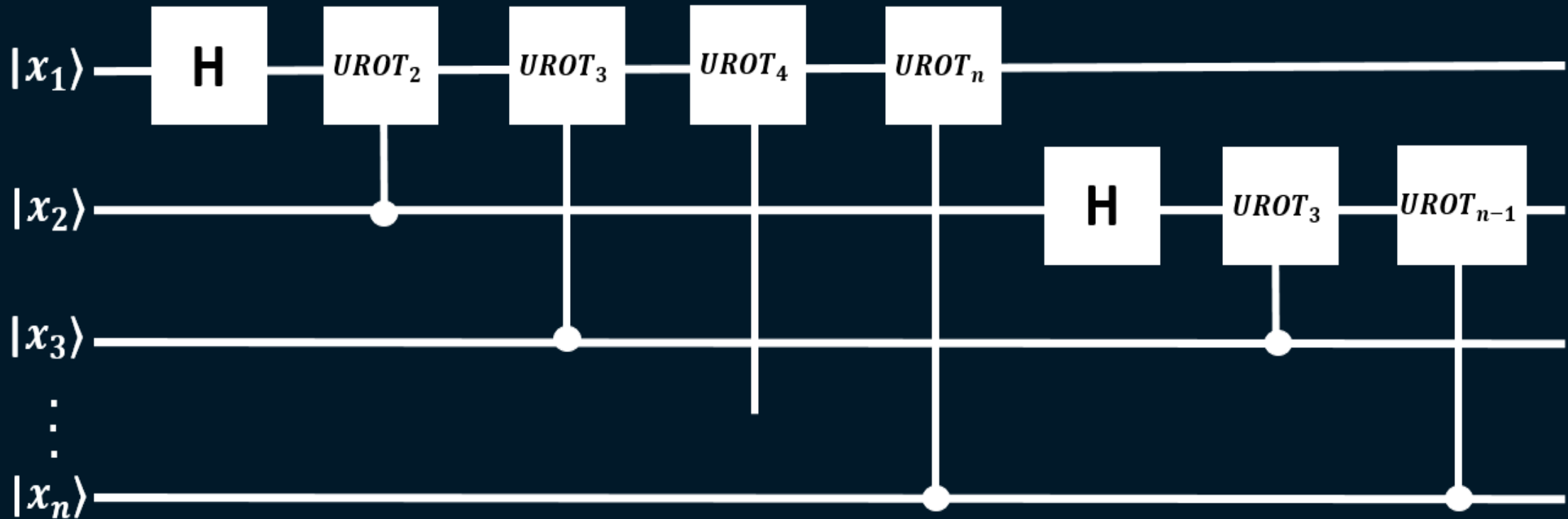
1. Phase is qubit-dependent
2. Need to add up more component with more “1”s

For achieve that we read before we will use the U Rotation gate!

$$UROT_k = \begin{bmatrix} 1 & 0 \\ 0 & e^{\frac{2\pi i}{2^k}} \end{bmatrix} \longrightarrow UROT_k |x_j\rangle = e^{\frac{2\pi i}{2^k}} |x_j\rangle$$

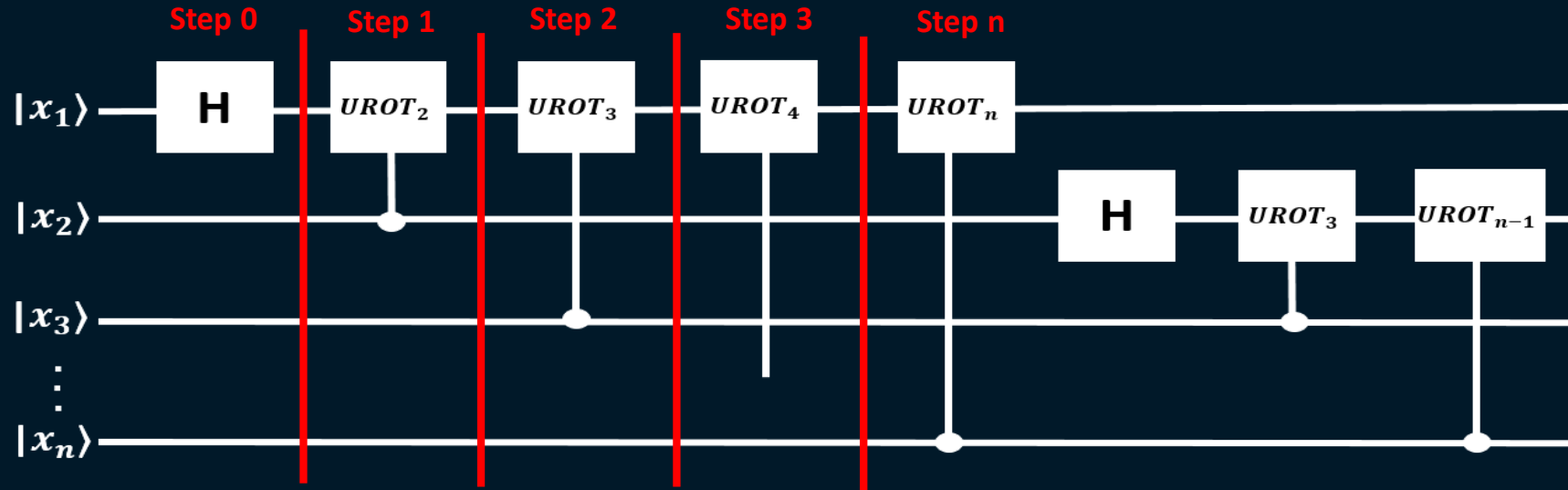
Quantum Fourier transform (QFT)

The quantum circuit that implements QFT looks like:



This circuit reverses order of qubits at output,
so we need to put SWAP gates in the end!

Quantum Fourier transform (QFT)



Step 0: $|x_1 x_2 x_3 \dots x_n\rangle$

Step 1: $\left[|0\rangle + e^{\frac{2\pi i x_1}{2}} |1\rangle\right] \otimes |x_1 x_2 x_3 \dots x_n\rangle$

Step 2: $\left[|0\rangle + e^{\frac{2\pi i x_2}{2^2}} e^{\frac{2\pi i x_1}{2}} |1\rangle\right] \otimes |x_1 x_2 x_3 \dots x_n\rangle$

Step 3: $\left[|0\rangle + e^{\frac{2\pi i x_3}{2^3}} e^{\frac{2\pi i x_2}{2^2}} e^{\frac{2\pi i x_1}{2}} |1\rangle\right] \otimes |x_1 x_2 x_3 \dots x_n\rangle$

Step n: $\left[|0\rangle + e^{\frac{2\pi i x_n}{2^n}} e^{\frac{2\pi i x_{n-1}}{2^{n-1}}} \dots e^{\frac{2\pi i x_1}{2}} |1\rangle\right] \otimes |x_1 x_2 x_3 \dots x_n\rangle$

Quantum Phase Estimation (QPE)

Here, we will use QFT to do something useful.

Remember that a unitary matrix has eigenvalues of the form $e^{i\theta}$ and that it has eigenvectors that form an orthonormal basis

$$U|\psi\rangle = e^{i\theta_\psi} |\psi\rangle$$

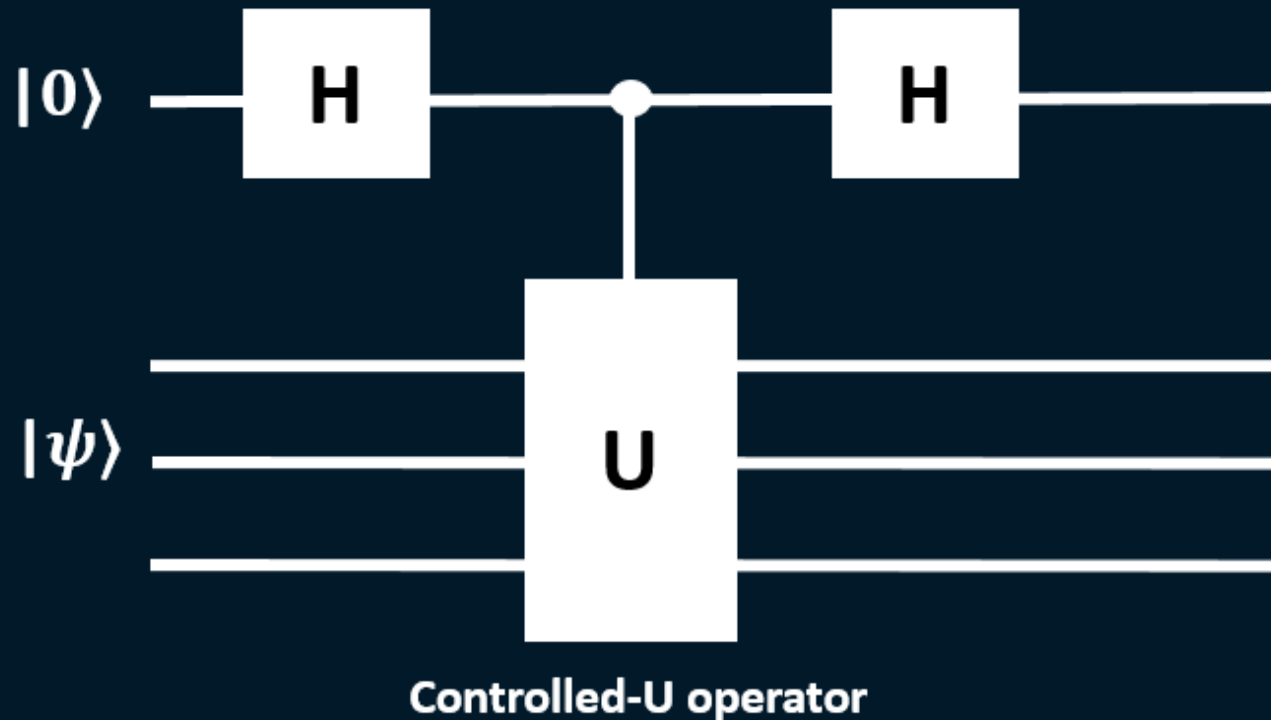
can we extract given θ_ψ the ability to prepare $|\psi\rangle$ and the ability to apply U ?

Answer: Yes, use QPE.

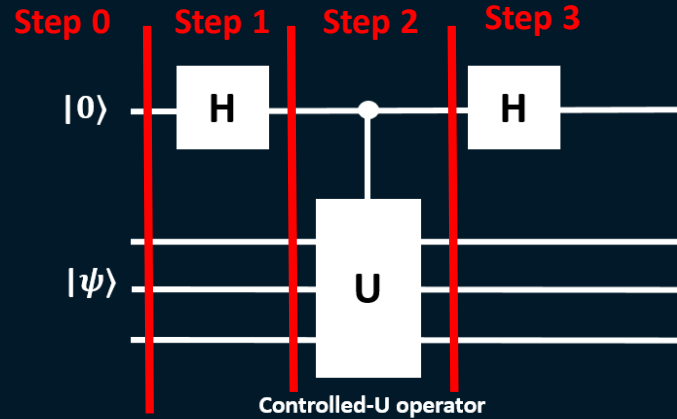
Why do we care? This has implications for quantum simulation.

Quantum Phase Estimation (QPE)

The circuit that we show now it help us to see how QPE works.



Quantum Phase Estimation (QPE)



Step 0: $|0\rangle|\psi\rangle$

$$\text{Step 1: } \frac{1}{\sqrt{2}} [|0\rangle + |1\rangle] |\psi\rangle = \frac{1}{\sqrt{2}} [|0\rangle |\psi\rangle + |1\rangle |\psi\rangle]$$

$$\text{Step 2: } \frac{1}{\sqrt{2}} [|0\rangle |\psi\rangle + |1\rangle e^{i\theta\psi} |\psi\rangle]$$

$$\text{Step 3: } \frac{1}{\sqrt{2}} \left[\frac{[|0\rangle + |1\rangle]}{\sqrt{2}} |\psi\rangle + e^{i\theta\psi} \frac{[|0\rangle - |1\rangle]}{\sqrt{2}} |\psi\rangle \right] = \frac{1}{2} [(1 + e^{i\theta\psi}) |0\rangle + (1 - e^{i\theta\psi}) |1\rangle] |\psi\rangle$$

What is the probability of measuring zero and one?

$$\text{Prob. measuring } |0\rangle = \left| \frac{1}{2} (1 + e^{i\theta\psi}) \right|^2$$

$$\text{Prob. measuring } |1\rangle = \left| \frac{1}{2} (1 - e^{i\theta\psi}) \right|^2$$

Quantum Phase Estimation (QPE)

For example:

$$\theta_\psi = 1^\circ \quad \text{prob}(0) , \text{prob}(1) = \{ 0,9999 , 7.6 \times 10^{-5} \}$$

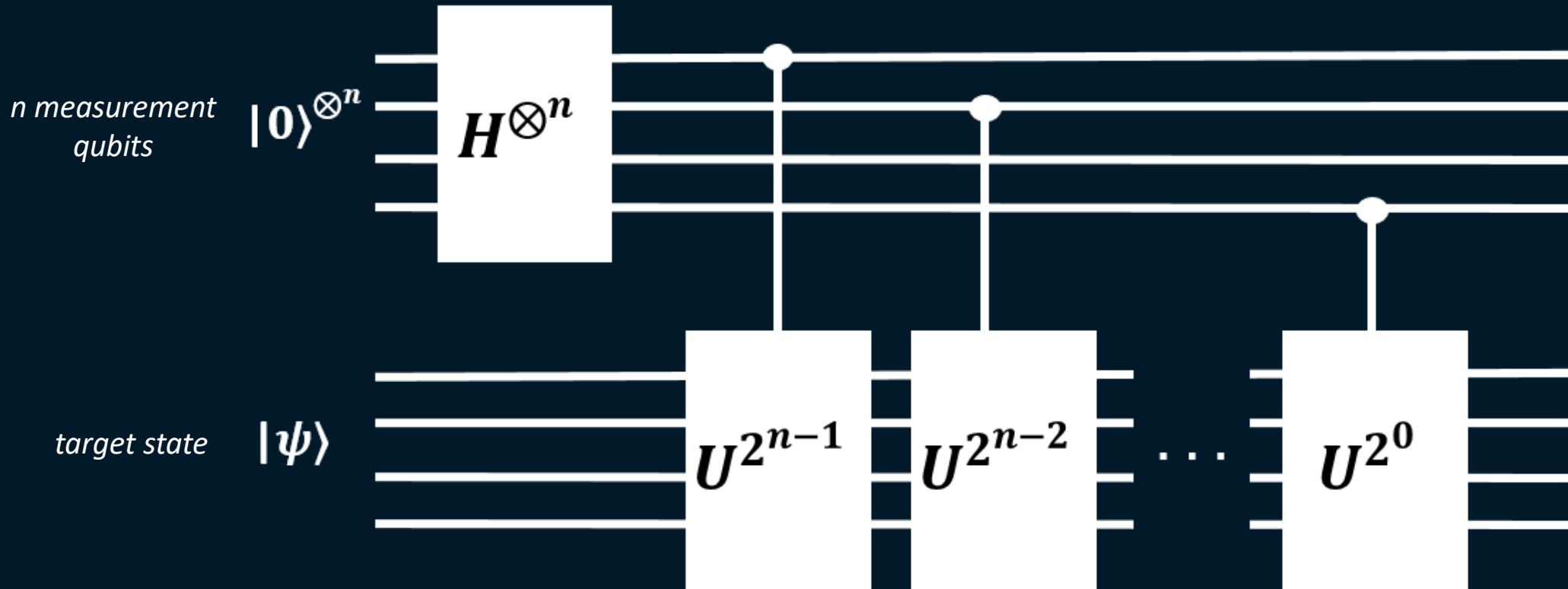
$$\theta_\psi = 10^\circ \quad \text{prob}(0) , \text{prob}(1) = \{ 0,9924 , 0.007596 \}$$

This experiment uses 1 qubit to measure θ_ψ but, what happen if we use more qubits?

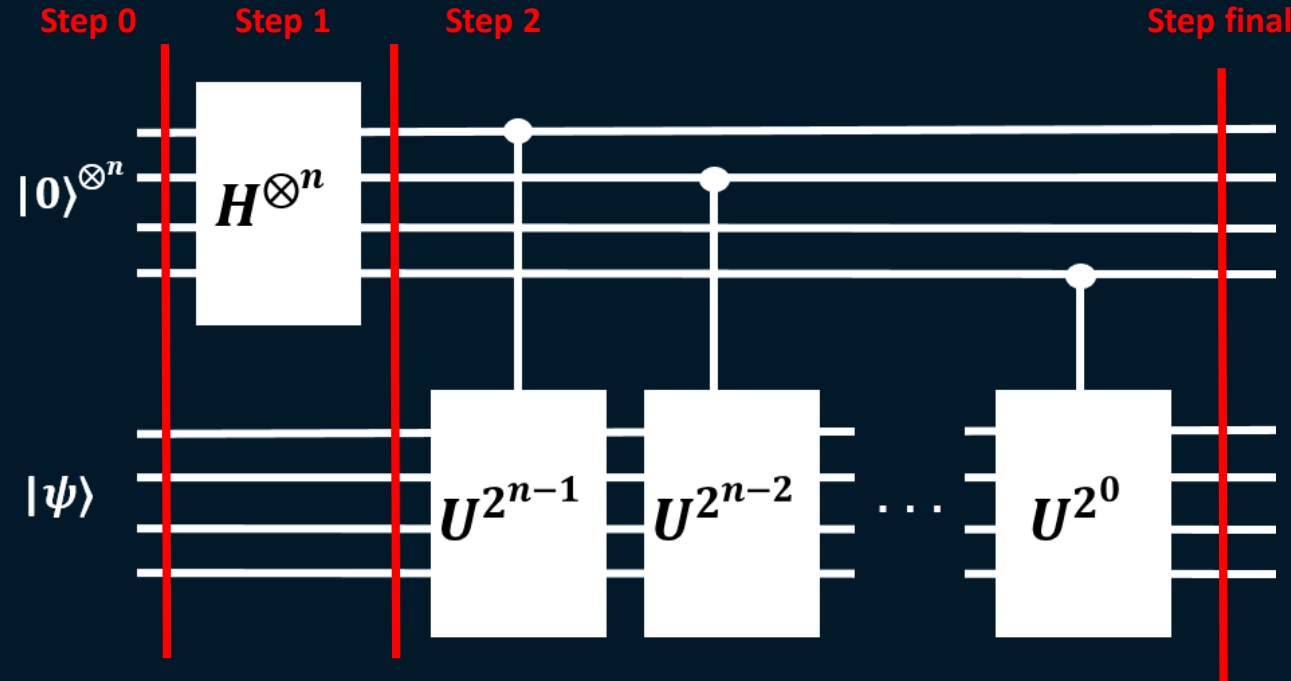
So the picture turns form the previous one where we have used only one qubit to a different one which is going to be several qubits.

Quantum Phase Estimation (QPE)

Notice how we have now extended the picture to have n measurement qubits in the top and a target state in the bottom.



Quantum Phase Estimation (QPE)



Step 0: $|0\rangle^{\otimes n} |\psi\rangle$

Step 1: $\left[\frac{1}{\sqrt{2}}\right]^n [|0\rangle + |1\rangle]^{\otimes n} |\psi\rangle$

Step 2: $U^{2^x} |\psi\rangle = U^{2^x-1} U |\psi\rangle = U^{2^x-1} e^{i\theta\psi} |\psi\rangle = U^{2^x-2} e^{i\theta\psi} e^{i\theta\psi} |\psi\rangle$

Step final: $\left[\frac{1}{\sqrt{2}}\right]^n \left[|0\rangle + e^{i\theta\psi 2^{x-1}} |1\rangle\right] \otimes \left[|0\rangle + e^{i\theta\psi 2^{x-2}} |1\rangle\right] \otimes \dots \otimes \left[|0\rangle + e^{i\theta\psi 2^0} |1\rangle\right] |\psi\rangle$



To what do we remind us this form?

Quantum Fourier Transform (QFT) vs Quantum Phase Estimation (QPE)

$$\text{QFT} \rightarrow \frac{1}{\sqrt{N}} \left[|0\rangle + e^{\frac{2\pi i x}{2}} |1\rangle \right] \otimes \left[|0\rangle + e^{\frac{2\pi i x}{2^2}} |1\rangle \right] \otimes \dots \otimes \left[|0\rangle + e^{\frac{2\pi i x}{2^n}} |1\rangle \right]$$

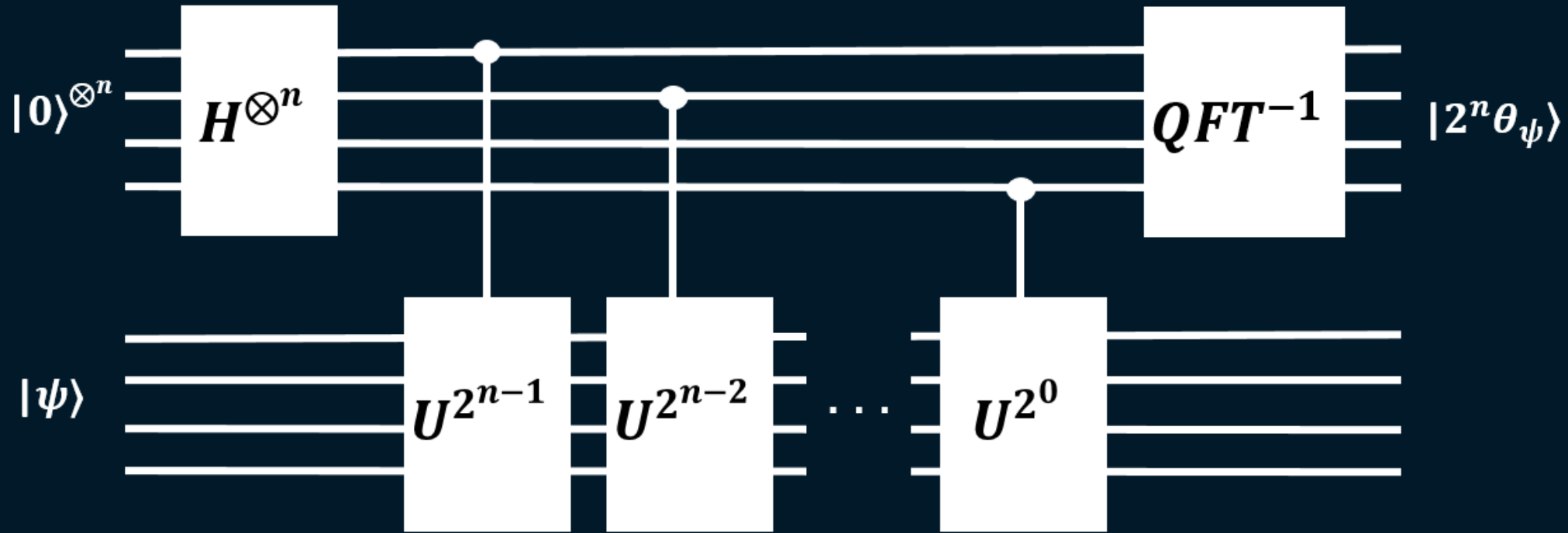
$$\text{QPE} \rightarrow \frac{1}{\sqrt{N}} \left[|0\rangle + e^{i\theta_\psi 2^{x-1}} |1\rangle \right] \otimes \left[|0\rangle + e^{i\theta_\psi 2^{x-2}} |1\rangle \right] \otimes \dots \otimes \left[|0\rangle + e^{i\theta_\psi 2^0} |1\rangle \right] |\psi\rangle$$

QPE is the same as QFT except we have θ_ψ instead of $2\pi \frac{\theta_\psi}{2^x}$

Therefore, we can conclude QPE is exactly like QFT with a different phase.

It seems like at output of circuit we have the QFT of something, so if we apply a box called QFT inverses, we will be able to measure the final state.

Quantum Phase Estimation (QPE)



At the beginning of QPE, with 1 qubit as input we did not have enough precision to do our measurement. Notice how in this particular case where we have multiple qubits as input we have multiplied the phase θ_ψ by 2^n , it allows to have more precision in the end.

Quantum Phase Estimation (QPE)

With 1 qubit we have the measurement below:

$$\theta_\psi = 1^\circ \quad \text{prob}(0), \text{prob}(1) = \{0.9999, 7.6 \times 10^{-5}\}$$

$$\theta_\psi = 10^\circ \quad \text{prob}(0), \text{prob}(1) = \{0.9924, 0.007596\}$$

With multiple qubits (eg 10 qubits) now we have the measurement below:

$$\theta_\psi = 1^\circ \quad \text{prob}(0), \text{prob}(1) = \{1023.89, 0.07782\}$$

$$\theta_\psi = 10^\circ \quad \text{prob}(0), \text{prob}(1) = \{1016.21, 7.7783\}$$

The question to answer here is: which case is more easier to tell us the difference between these two numbers?

With multiple qubits! Especially if we have a signal to noise limitations.

Shor's algorithm

Problem to solve: factoring a number N which factors are q and p , where each of them are primes and larges.

This problems could solve by a classical computer but it would take a very long time, while with quantum computers it could be litter faster.

If we pretend to understand Shor's algorithm, first we need to now how QFT and QPE works.

In fact, shor's algorithm is really just QPE in disguise.

Shor's algorithm

Quick primer on modular arithmetic

If we compute the following $\frac{5}{3}$

We have 1 as quotient and 2 as remainder, so
5 is equivalent to two modular 3.

$$5 \equiv 2 \pmod{3}$$

So let's say x is the following number, if I said module 3,
what is X equivalent to?

X =	1	2	3	4	5	6	7	8	9	(mod 3)
X ≡	<u>1</u>	<u>2</u>	<u>0</u>	<u>1</u>	<u>2</u>	<u>0</u>	<u>1</u>	<u>2</u>	<u>0</u>	

We can notice the periodicity of modular arithmetic.

Shor's algorithm

Now that we have seen modular arithmetic, the question becomes, how do we factor two numbers out of big number that we are given?

Protocol for Shor's algorithm

Where N is a number
and $N = qp$

1. Pick a number "a" that is coprime with N .
2. Find the "order" r of the function $a^r \pmod{N}$. The order is simply the period of this function.
3. If r is even, then we create a new variable which is $x \equiv a^{\frac{r}{2}} \pmod{N}$. If not, go to step 1.
4. If $x+1 \not\equiv 0 \pmod{N}$, it means we have a situation where the factor p and q are. If not, go to step 1.
5. Do the greatest common divisor (gcd) of $(x+1)$ and N , and $(x-1)$ and N . Then, we will have q and p factors. Finally, the problem have been result!

Shor's algorithm

Concrete example: factor 15

$15 = [1111]$ (four bits)

1. Pick a number that is coprime with 15. We pick $a = 13$

2. Find the period of $13^r \pmod{15}$

$X =$	0	1	2	3	4	5	6	7	$\pmod{15}$
$X \equiv$	1	13	4	7	1	13	4	7	

$$13^r \equiv 1 \pmod{15} = 4$$

$$r = 4$$

$$3. \ x = a^{\frac{r}{2}} \pmod{15} = 13^2 \pmod{15} = 4 \pmod{15}$$

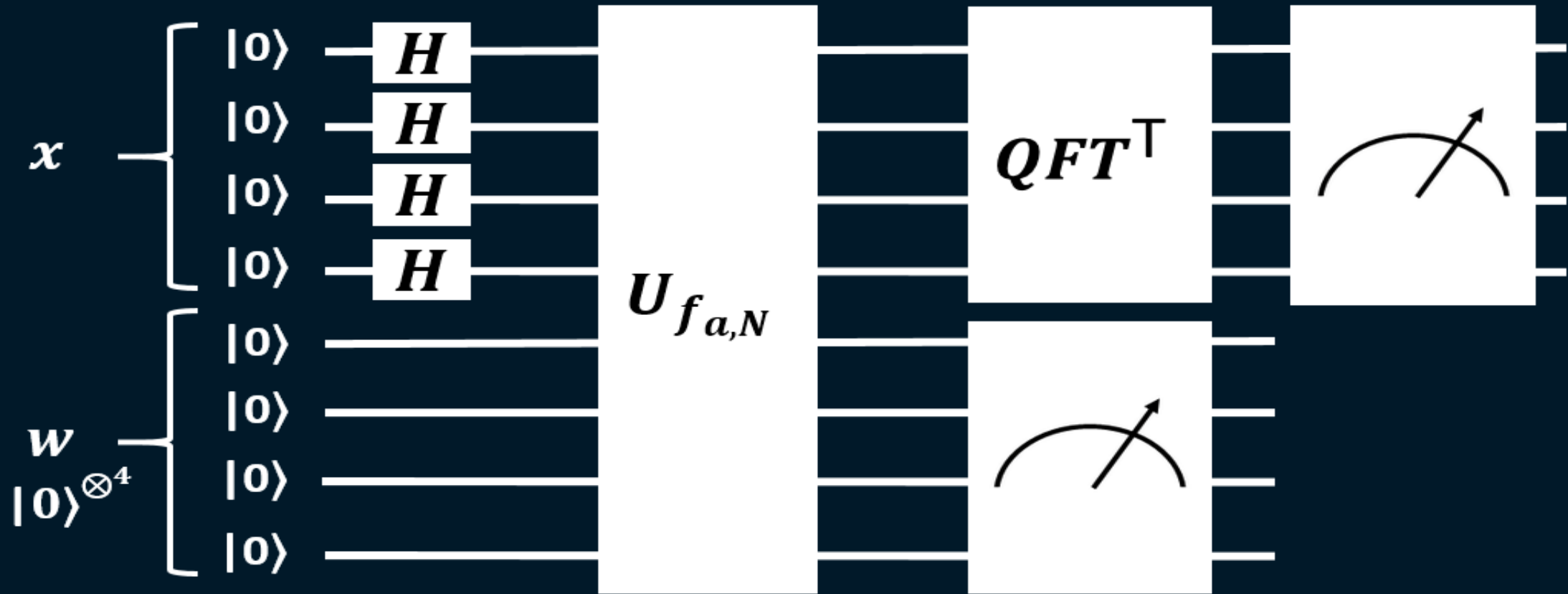
$$4. \ x + 1 = 4 + 1 = 5 \equiv 5 \pmod{15}$$

$$5. \ \gcd(x+1, N) = \gcd(5, 15) = 5 = p$$

$$\gcd(x-1, N) = \gcd(3, 15) = 3 = q$$

Shor's algorithm

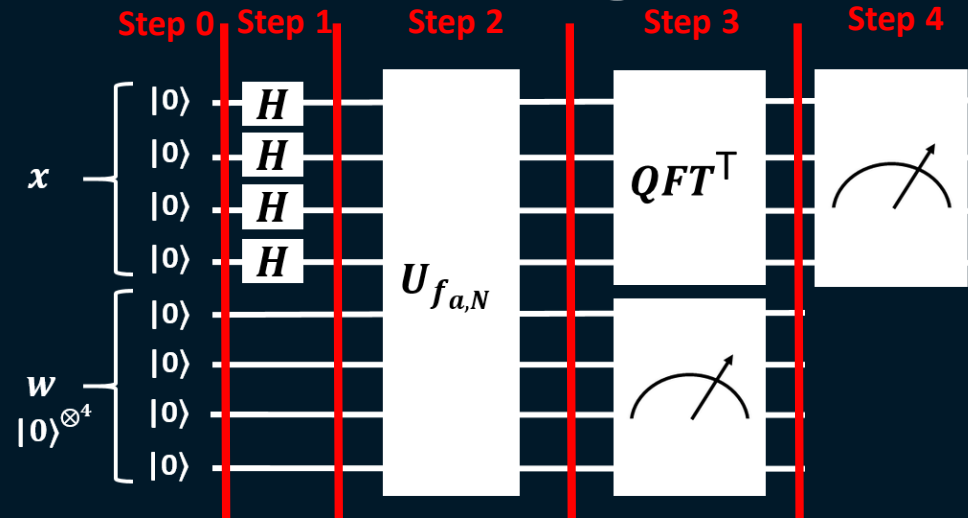
Quantum circuit for factoring $N=qp$, $N=15$



$$f_{a,N}(x) = a^x \pmod{N}$$

$$|x\rangle|w\rangle \longrightarrow |x\rangle|w \oplus f_{a,N}(x)\rangle$$

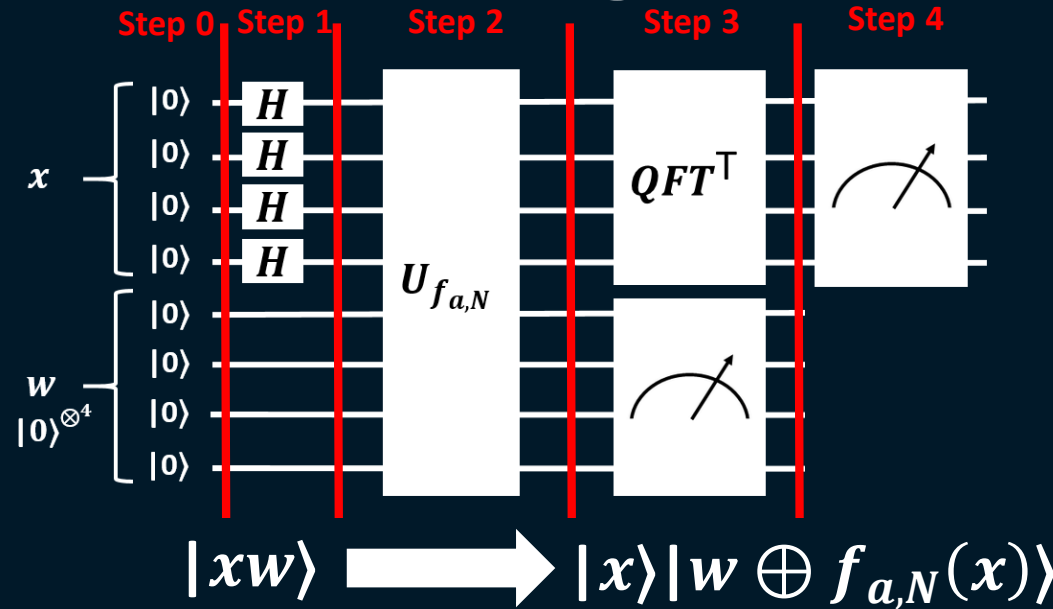
Shor's algorithm



Step 0: $|0\rangle_x^{\otimes 4} |0\rangle_w^{\otimes 4}$

Step 1: $[H^{\otimes 4} |0\rangle] |0\rangle^{\otimes 4} = \frac{1}{4} [|0\rangle_4 + |1\rangle_4 + |2\rangle_4 + \dots + |15\rangle_4] |0\rangle^{\otimes 4}$

Shor's algorithm



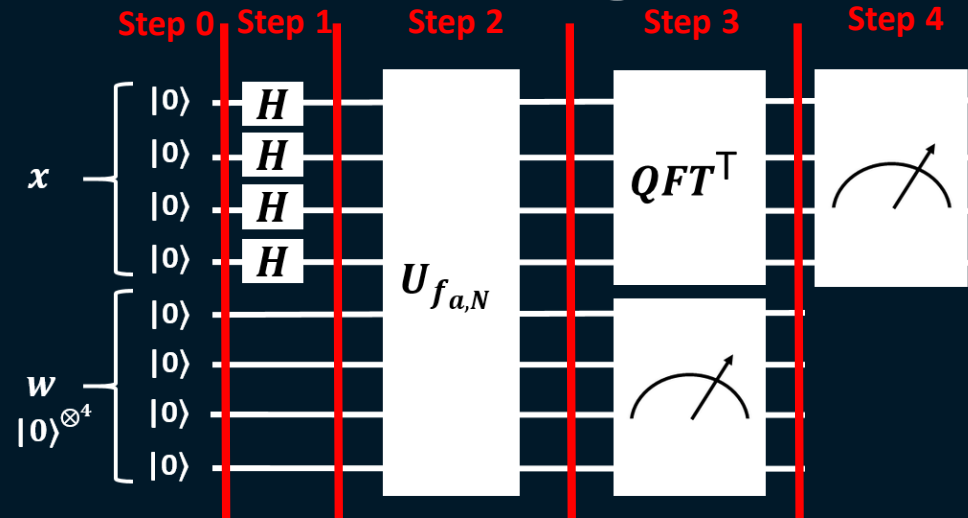
$$\text{Step 2: } \frac{1}{4} [|0\rangle_4 |0 \oplus 13^0(\text{mod } 15)\rangle_4 + |1\rangle_4 |0 \oplus 13^1(\text{mod } 15)\rangle_4 + \dots + |15\rangle_4 |0 \oplus 13^{15}(\text{mod } 15)\rangle_4]$$

$\oplus = \text{addition modular 2, XOR}$

$$0 \oplus z = z$$

$$\begin{aligned} &= \frac{1}{4} [|0\rangle_4 |13^0(\text{mod } 15)\rangle_4 + |1\rangle_4 |13^1(\text{mod } 15)\rangle_4 + \dots + |15\rangle_4 |0 \oplus 13^{15}(\text{mod } 15)\rangle_4] \\ &= \frac{1}{4} [|0\rangle_4 |1\rangle_4 + |1\rangle_4 |13\rangle_4 + |2\rangle_4 |4\rangle_4 + |3\rangle_4 |7\rangle_4 \\ &\quad + |4\rangle_4 |1\rangle_4 + |5\rangle_4 |13\rangle_4 + |6\rangle_4 |4\rangle_4 + |7\rangle_4 |7\rangle_4 \\ &\quad + |8\rangle_4 |1\rangle_4 + |9\rangle_4 |13\rangle_4 + |10\rangle_4 |4\rangle_4 + |11\rangle_4 |7\rangle_4 \\ &\quad + |12\rangle_4 |1\rangle_4 + |13\rangle_4 |13\rangle_4 + |14\rangle_4 |4\rangle_4 + |15\rangle_4 |7\rangle_4] \end{aligned}$$

Shor's algorithm

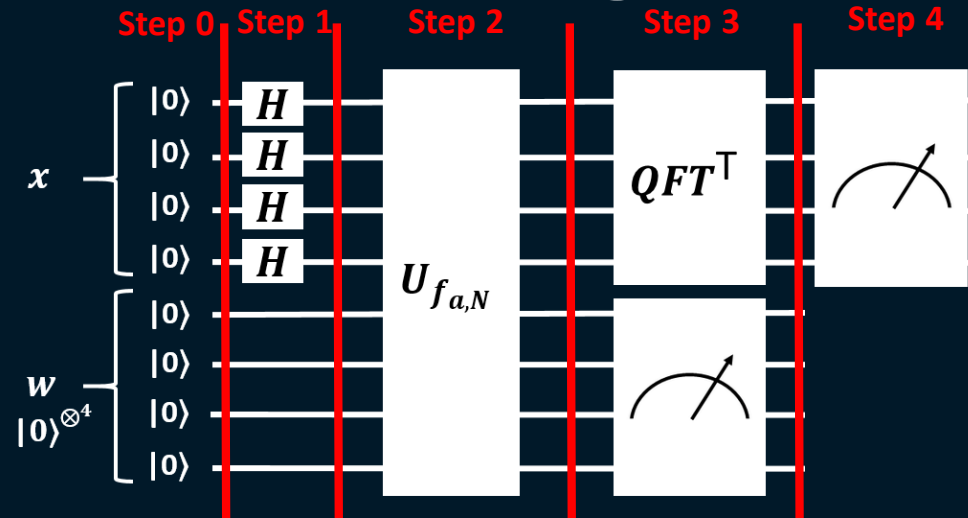


$$\begin{aligned} & \frac{1}{4} [|0\rangle_4 |1\rangle_4 + |1\rangle_4 |13\rangle_4 + |2\rangle_4 |4\rangle_4 + |3\rangle_4 |7\rangle_4 \\ & + |4\rangle_4 |1\rangle_4 + |5\rangle_4 |13\rangle_4 + |6\rangle_4 |4\rangle_4 + |7\rangle_4 |7\rangle_4 \\ & + |8\rangle_4 |1\rangle_4 + |9\rangle_4 |13\rangle_4 + |10\rangle_4 |4\rangle_4 + |11\rangle_4 |7\rangle_4 \\ & + |12\rangle_4 |1\rangle_4 + |13\rangle_4 |13\rangle_4 + |14\rangle_4 |4\rangle_4 + |15\rangle_4 |7\rangle_4] \end{aligned}$$

Step 3: Measure the w register, let's say we measure "7" after $|w\rangle = |7\rangle_4$, $|x\rangle$ becomes

$$|x\rangle |w\rangle = \frac{1}{2} [|3\rangle_4 + |7\rangle_4 + |11\rangle_4 + |15\rangle_4] \otimes |7\rangle_4$$

Shor's algorithm



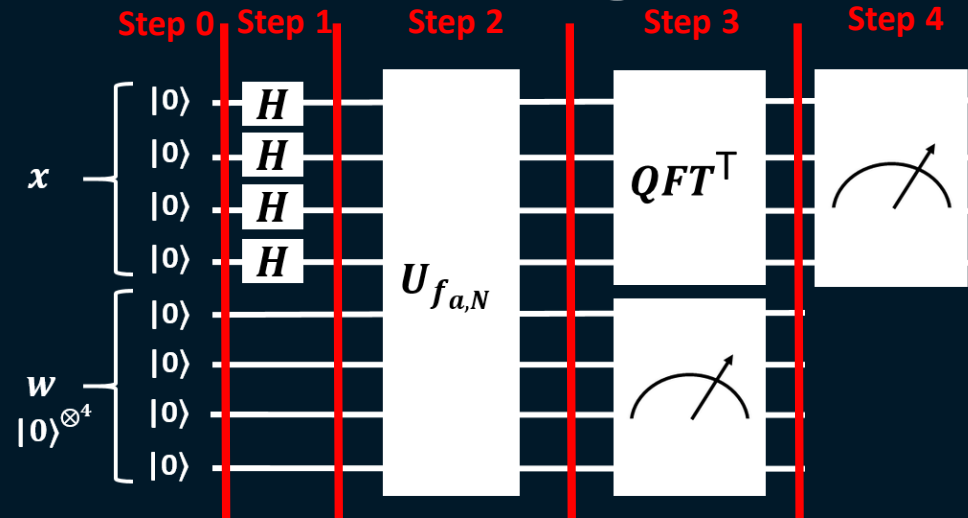
Step 3: Apply QFT^\dagger on the $|x\rangle$ register

Recall:

$$QFT|x\rangle = \frac{1}{\sqrt{N}} \sum_{y=0}^{N-1} e^{\frac{2\pi i xy}{N}} |y\rangle \quad \text{Quantum Fourier Transform}$$

$$QFT^\dagger|x\rangle = \frac{1}{\sqrt{N}} \sum_{y=0}^{N-1} e^{-\frac{2\pi i xy}{N}} |y\rangle \quad \text{Quantum Fourier Transform dagger}$$

Shor's algorithm



Step 3: Apply QFT^\top on the $|x\rangle$ register

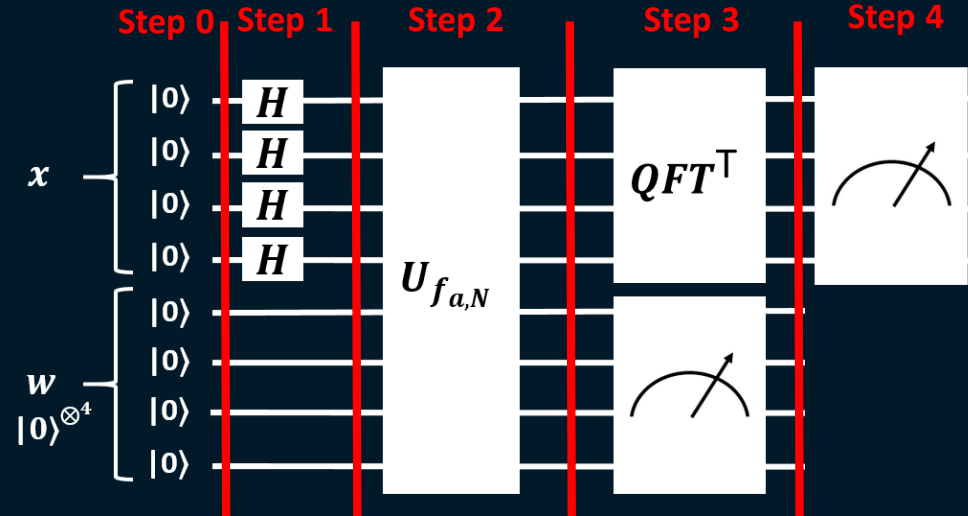
$$QFT^\top|3\rangle_4 = \frac{1}{\sqrt{16}} \sum_{y=0}^{15} e^{\frac{-2\pi i 3y}{16}} |y\rangle$$

$$QFT^\top|7\rangle_4 = \frac{1}{\sqrt{16}} \sum_{y=0}^{15} e^{\frac{-2\pi i 7y}{16}} |y\rangle$$

$$QFT^\top|11\rangle_4 = \frac{1}{\sqrt{16}} \sum_{y=0}^{15} e^{\frac{-2\pi i 11y}{16}} |y\rangle$$

$$QFT^\top|15\rangle_4 = \frac{1}{\sqrt{16}} \sum_{y=0}^{15} e^{\frac{-2\pi i 15y}{16}} |y\rangle$$

Shor's algorithm



Step 3: Apply QFT^T on the $|x\rangle$ register

$$QFT^T |x\rangle = \frac{1}{\sqrt{16}} \sum_{y=0}^{15} \left(e^{\frac{-2\pi i 3y}{16}} + e^{\frac{-2\pi i 7y}{16}} + e^{\frac{-2\pi i 11y}{16}} + e^{\frac{-2\pi i 15y}{16}} \right) |y\rangle$$

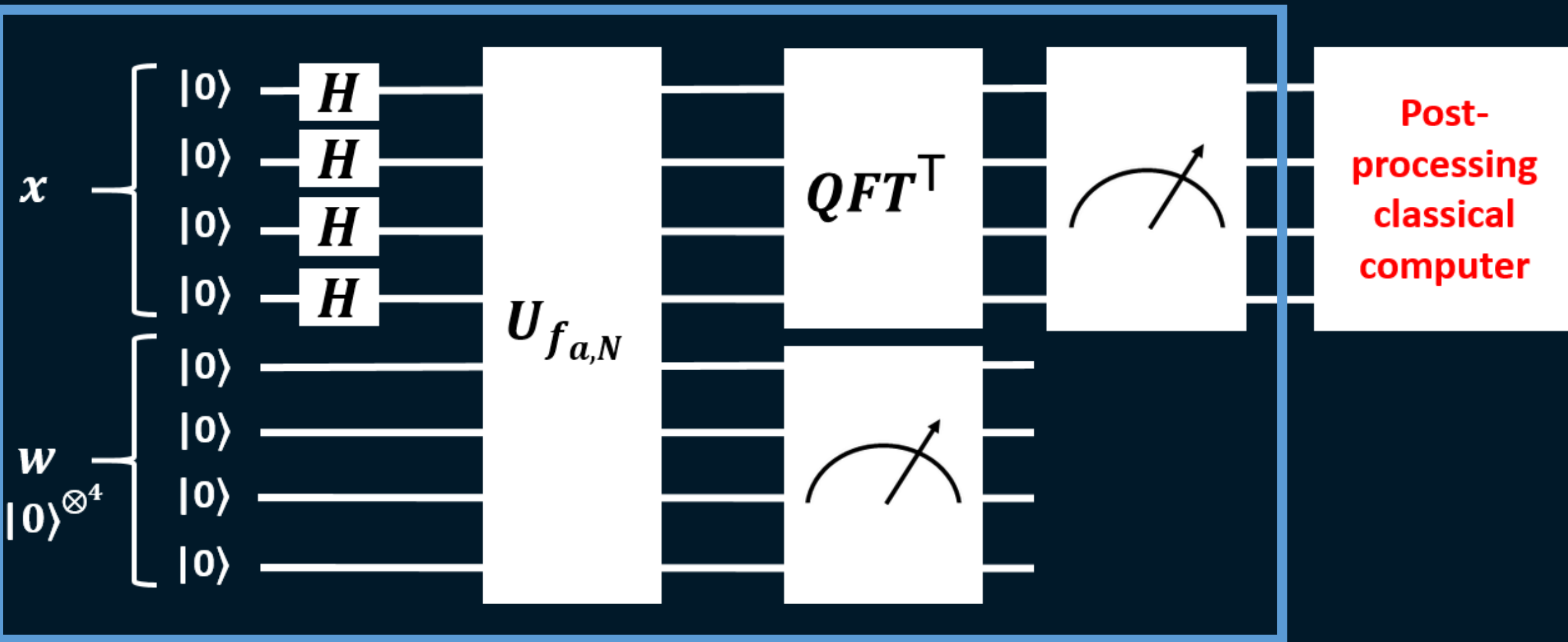
$$QFT^T |x\rangle = \frac{1}{8} [4|0\rangle_4 + 4i|4\rangle_4 - 4|8\rangle_4 - 4i|12\rangle_4]$$

Step 4: Measure $|x\rangle$ register. We can get 0, 4, 8 and 12 at output with equal probability.

At this point, we have done the quantum part of Shor's algorithm!

Remaining steps on classical post-processing.

Shor's algorithm



Quantum computer part

Post-
processing
classical
computer

Shor's algorithm

Next steps on classical computer. We are going to analyze what happen for each outcome.

It is important to note that the measurement results peak for Shor's algorithm near $j \frac{N}{r}$ for some integer j .

For example, if we measuer $|4\rangle_4$, then $j \frac{16}{r} = 4$ and this is only true if $j=1$ and $r=4$.

So, is r even? Yes.

Therefore

$$x \equiv a^{\frac{r}{2}} \pmod{N} = 13^{\frac{4}{2}} \pmod{15} = 4$$

We do the following greatest common divisor:

$$\begin{array}{l} \gcd(x+1, N) = \gcd(5, 15) = 5 = p \\ \gcd(x-1, N) = \gcd(3, 15) = 3 = q \end{array}$$



Finally! We get the solution for the problem!