

SUPER STORE SALES DASHBOARD

Region

Select all

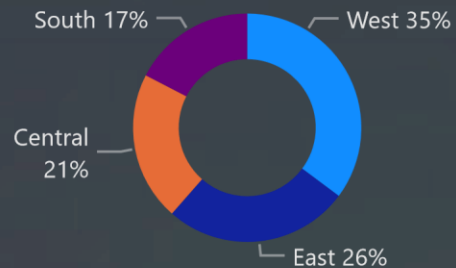
Central

East

South

West

Sales by Region



Sales

445K

Quantity

6402

Profit

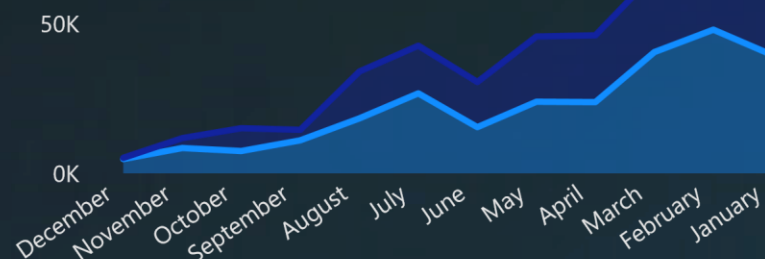
59K

Average delivery

103

Monthly Sales by Year

Year ● 2020 ● 2019



Sales by Category

Office Su...

0.16M

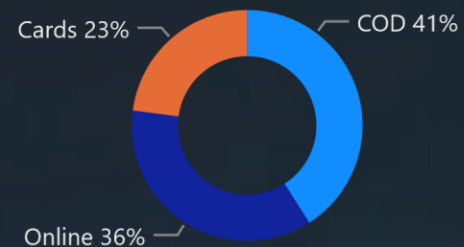
Technology

0.16M

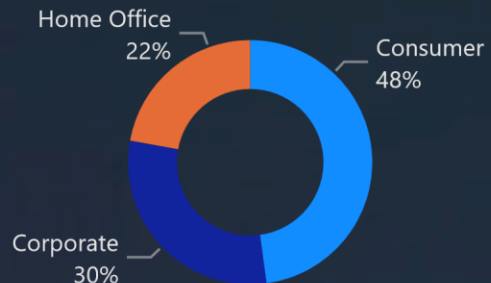
Furniture

0.13M

Sum of Sales by Payment Mode



Sum of Sales by Segment



Monthly Profit by Year

Year ● 2020 ● 2019



Sales by Ship Mode

Standard ...

71K

First Class

31K

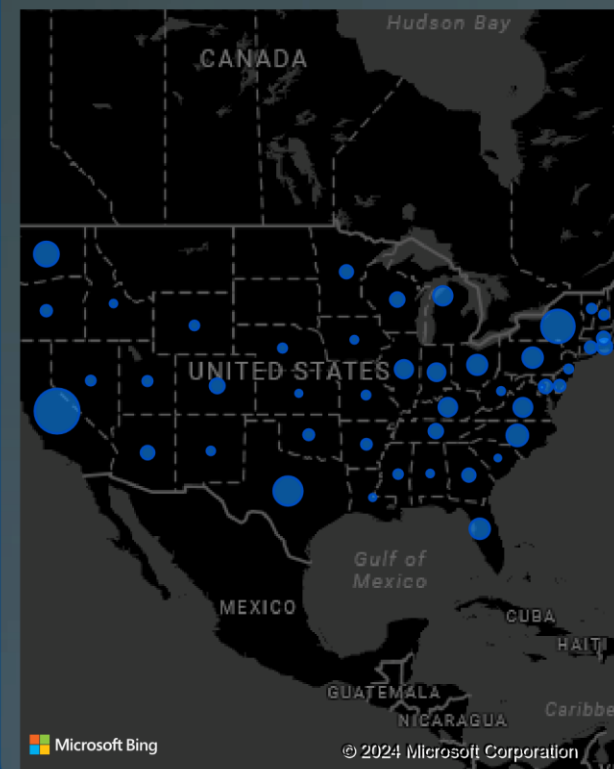
Second Cl...

22K

Same Day

22K

Sales and Profit by State



Sales by Sub-Category

Phones

52K

Chairs

48K

Machines

45K