

Credit Card Transection Report

Revenue

57M

Total Intrest

8.0M

Amount

46M

Count

667K

card_category	Sum of Revenue	Sum of total_trans_amt	Sum of interest_earned
Blue	47188612	37840749	6614172.6
Gold	2533682	2091362	384755.2
Platinum	1135608	953314	161629.1
Silver	5659109	4647596	821923.0
Total	56517011	45533021	7982479.8

Q4

Q3

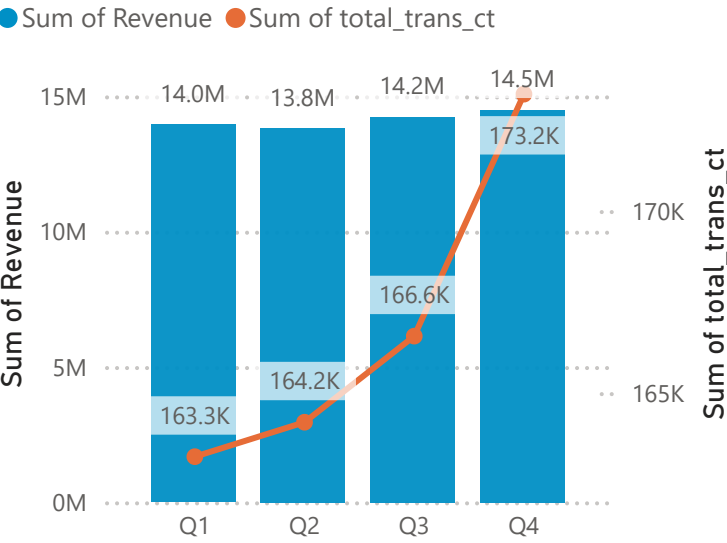
Q2

Q1

week_start_date

All

QTR Revenue and total trans count



F

M

Low

Med

High

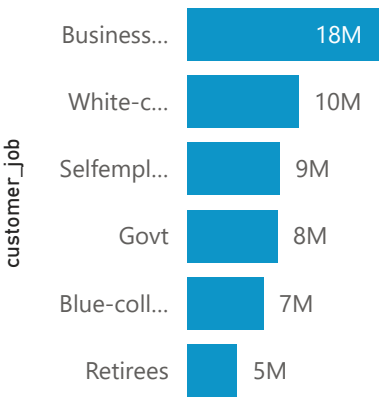
Gold

Blue

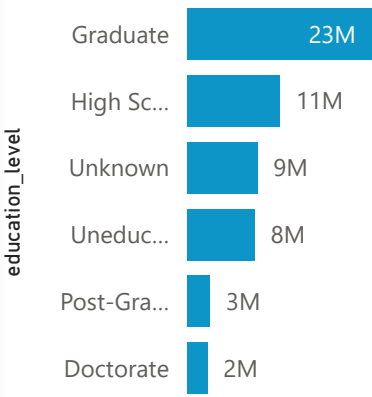
Silver

Platinum

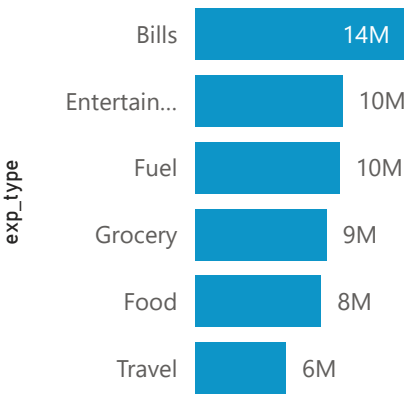
Revenue by Customer Job



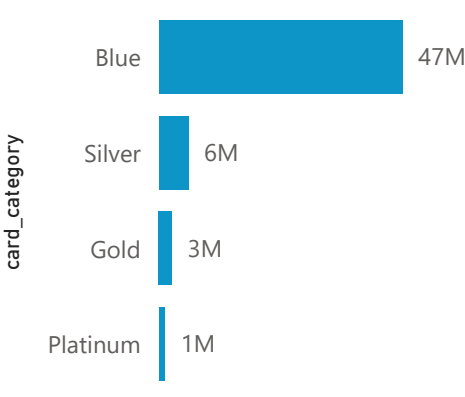
Revenue by Education Level



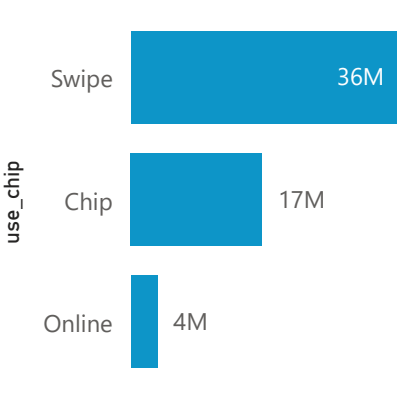
Revenue by Expenditure type



Revenue by Card Category



Revenue by Use Chip



Credit Card Customer Report

Q4

Q3

Q2

Q1

week_start_date

All

Revenue

57M

Total Intrest

8.0M

Income

588M

Avg Satisfaction

3.19

Gold

Silver

Blue

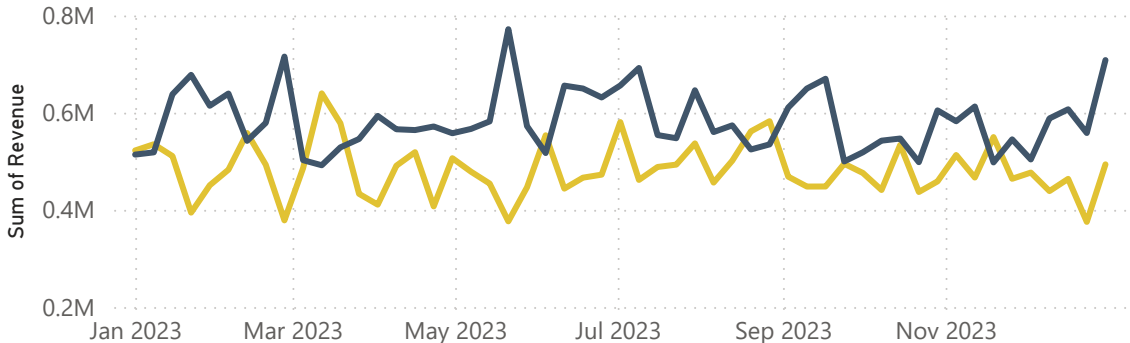
Platinum

Swipe

Online

Chip

Revenue by Week



customer_job	Sum of Revenue	Sum of income	Sum of interest_earned
Blue-collar	7040606	73516911	967751.4
Businessman	17697472	190350431	2584604.0
Govt	8335534	90834727	1182230.8
Retirees	4617448	49619308	641692.2
Self-employed	8542836	77659931	1141510.4
Total	56517011	587599783	7982479.8

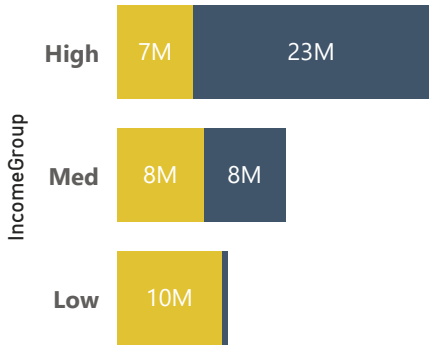
M

31M

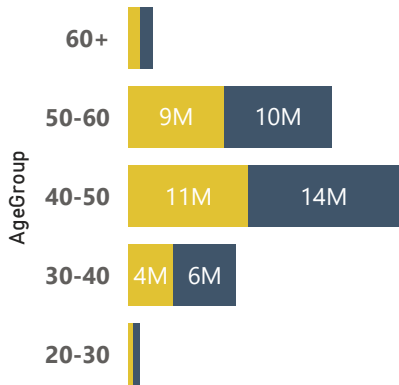
F

26M

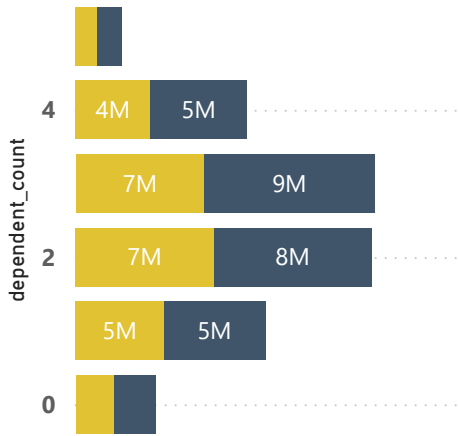
Revenue by Income



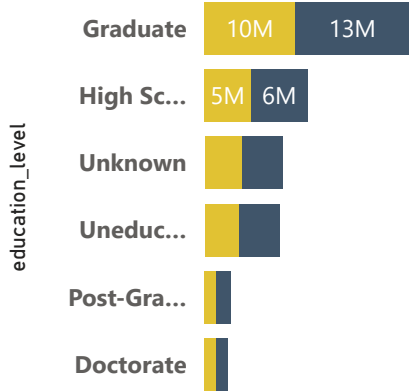
Revenue by Age



Revenue by Dependet Count



Revenue by Education



Revenue by State

