

Mirza Zimonjić - Regression test

Number of test cases: 13
Created on: 19th November 2022
Updated on: 22nd November 2022

Search

TC20 - User gets recommended results if he enters the word with one character is missing

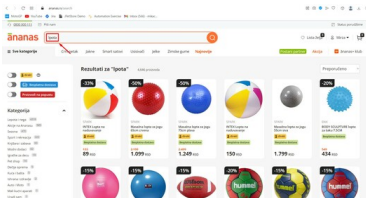
Test steps

1. Click on "Search" bar
2. Enter word with grammar error
3. Click on "Search" button

Expected result

User gets recommended results if he enters the word with one character is missing

Attached files



TC82 - User gets recommendations for familiar items when he enters only basic term

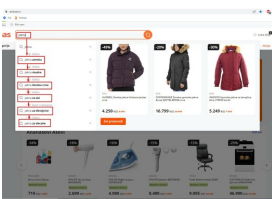
Test steps

1. Enter any item name in the "Search" bar

Expected result

User gets recommendations for familiar items when he enters only basic term.

Attached files



TC83 - User can type letters and numbers in "Search" bar

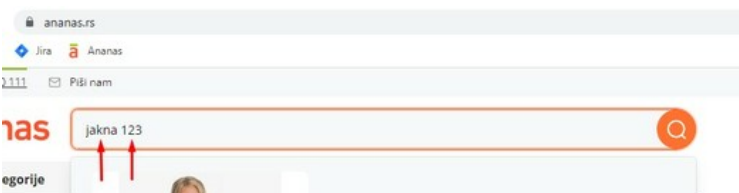
Test steps

1. Enter any letters and numbers in the "Search" bar

Expected result

User can type letters and numbers in "Search" bar.

Attached files



TC84 - User gets recommendations for search after clicking on "Search" bar

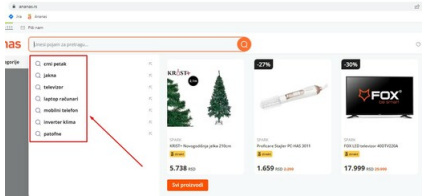
Test steps

1. Click on "Search" bar

Expected result

User gets recommendations for search after clicking on "Search" bar

Attached files



Wishlist

TC27 - If there is no product ordered, the wishlist stays empty

*User is logged in

*User didn't ordered any product

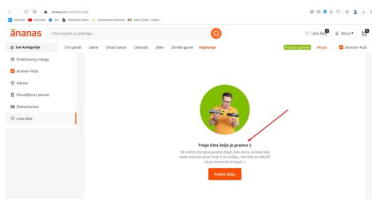
Test steps

1. Click on wishlist

Expected result

If there is no product ordered, the wishlist stays empty

Attached files



TC85 - User can see items that he added to "Wishlist"

*User is logged in

*User has already added at least one item to the "Wishlist"

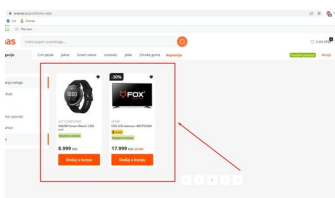
Test steps

1. Click on "Wishlist" link

Expected result

When user enters the "Wishlist", he can see items that he added there.

Attached files



TC86 - User can see the number of items already added to the "Wishlist"

*User is logged in

*User has already added at least one item to the "Wishlist"

Test steps

1. Take a look at the indicator above the "Wishlist" link

Expected result

If user has already added at least one item to the "Wishlist", he can see the number of them at the indicator above the link.

Attached files



TC87 - User can delete items from the "Wishlist"

*User is logged in

*User has already added at least one item to the "Wishlist"

Test steps

1. Click on "Wishlist" link
2. Click on the sign with a heart shape above the item that you want to delete from the "Wishlist"

Expected result

User can delete already added items from the "Wishlist".

My account

TC40 - Users can change personal details

*User is already logged in

Test steps

1. Click on "My Account" drop-down menu
2. Click on "Account settings" link
3. Click on "Change data" link in Personal data sector
4. Change any data
5. Click on "Save changes" button

Expected result

Users can change personal details

TC88 - User can add credit card(s) to his account

*User is already logged in

Test steps

1. Click on "My Account" drop-down menu
2. Click on "Credit cards" link
3. Click on "Add credit card" field
4. Enter data from your credit card
5. Click on "Save" button

Expected result

User can add credit card(s) to his account

TC89 - User can see orders and returns

*User is already logged in

Test steps

1. Click on "My Account" drop-down menu
2. Click on "Orders and returns" link

Expected result

User can see orders and returns (if there are any).

TC90 - User can delete his account

*User has an account

*User is already logged in

Test steps

1. Click on "My Account" drop-down menu

2. Click on "Account settings" link
3. Click on "Delete account" link in account deletion section
4. Enter your password
5. Click on "Delete" button

Expected result

User can delete his account.

SIT TC

TC91 - User can find an item, add it to his "Wishlist" and buy it

*User is already logged in

Test steps

1. Enter the name of the product ("lopta" for example) in "Search" bar
2. Click on "Search" button
3. Click on an item that you want to buy
4. Click on the button with a heart shape to add an item to the "Wishlist"
5. Click on "My Account" drop-down menu
6. Click on "Wishlist" link from the same drop-down menu
7. Click on "Add to cart" button
8. Click on "Continue with paying"
9. Enter your data for paying and address
10. Click on "Order" button

Expected result

User can find an item, add it to his "Wishlist", find in "Wishlist" from "My Account" drop-down menu and buy it.