



XYZ Insurance
company

Marital_St...

All

Age (bins)

All

Severity

All

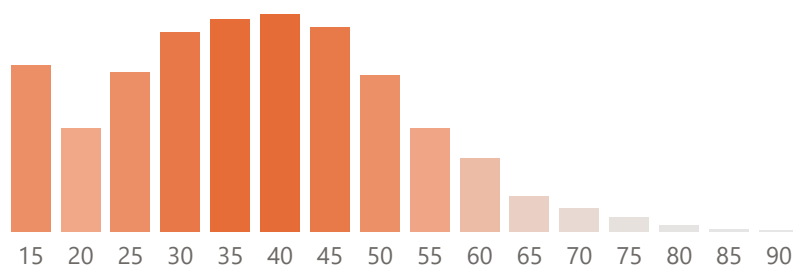
Clear all slicers

Insurance

Insurance policy analysis



No of claims by each age group



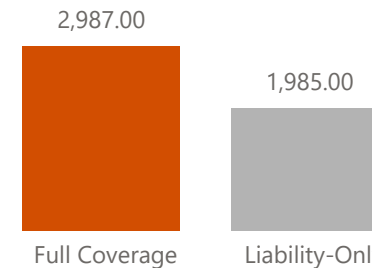
Age group with the most
claims:

40 years

with total claims number
of:

643.00

No of claims by policy coverage



Amount after
adjustment
payout

\$21.83M

Average claim
amount

\$73.97

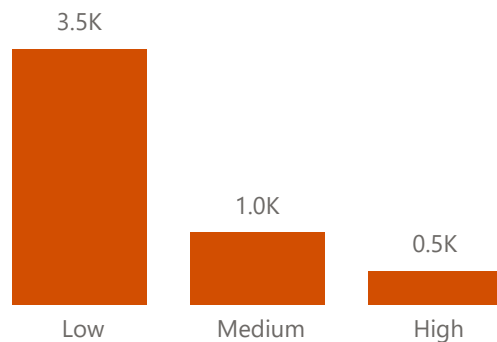
Total
Premiums

\$22.20M

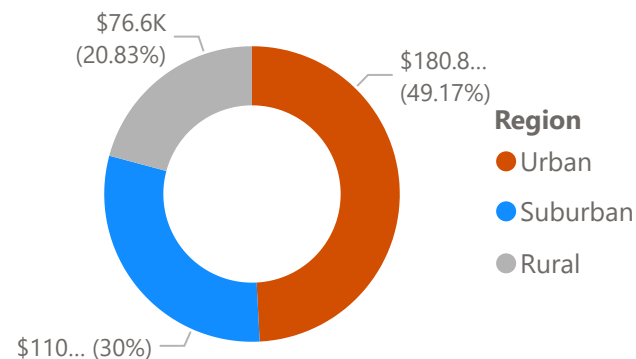
Total claims
Adjustment

\$367.8K

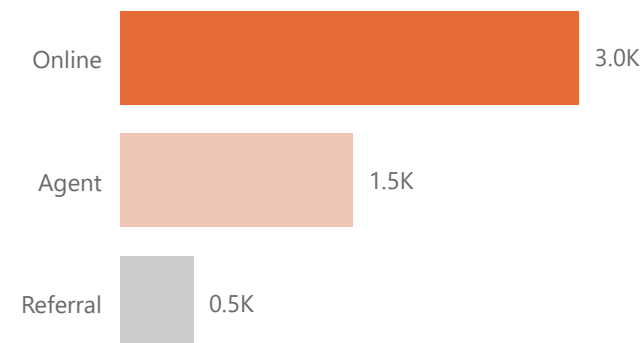
Number of claims by severity



Number of claims by each region



Number of claims by lead source



Select your required filters

Full Coverage

Liability-Only

Rural

Suburban

Urban

CLAIMS

Total_premiums

\$22.20M

Tota_claims_adjustment

\$367.8K

Profit

\$21.83M

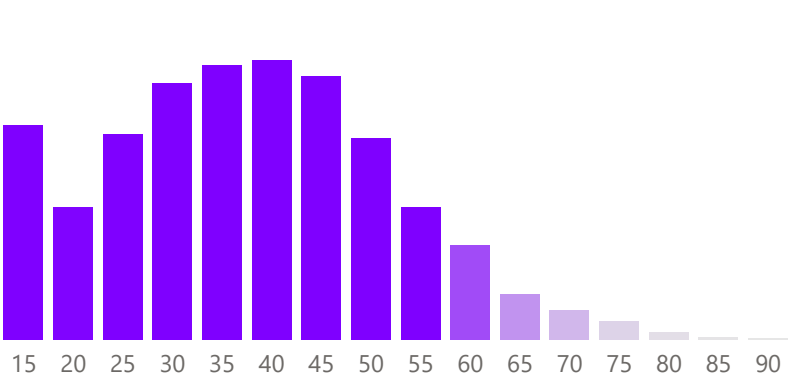
No_of_claims

4.97K

Avg_claim_amount

\$73.97

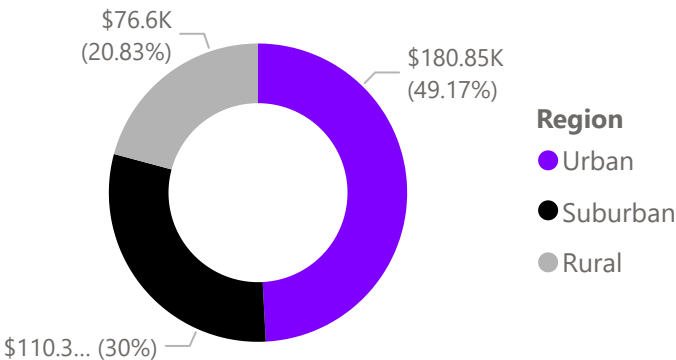
Number of claims by each age group



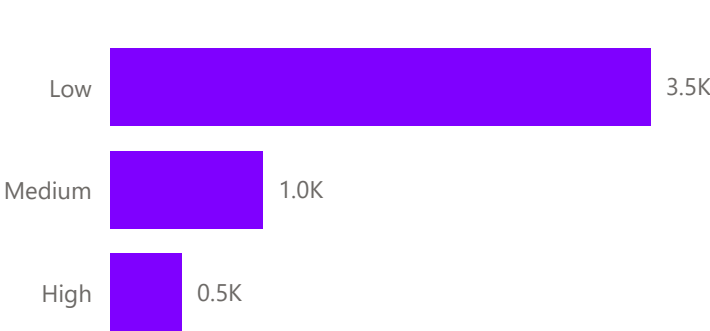
Age group with the most claims: 40 years

Total number of claims: 643.00

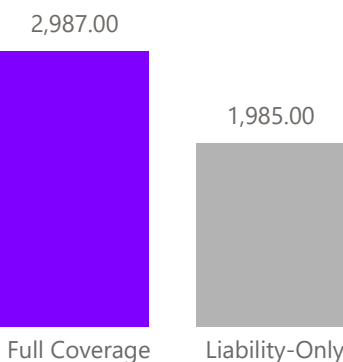
Total claims adjustment by region



No of claims by severity



No of claims by policy type



No of claims by lead source

