

Clarusway



# Project-005 : Website Page Design

## Description

Project aims to create a website page.

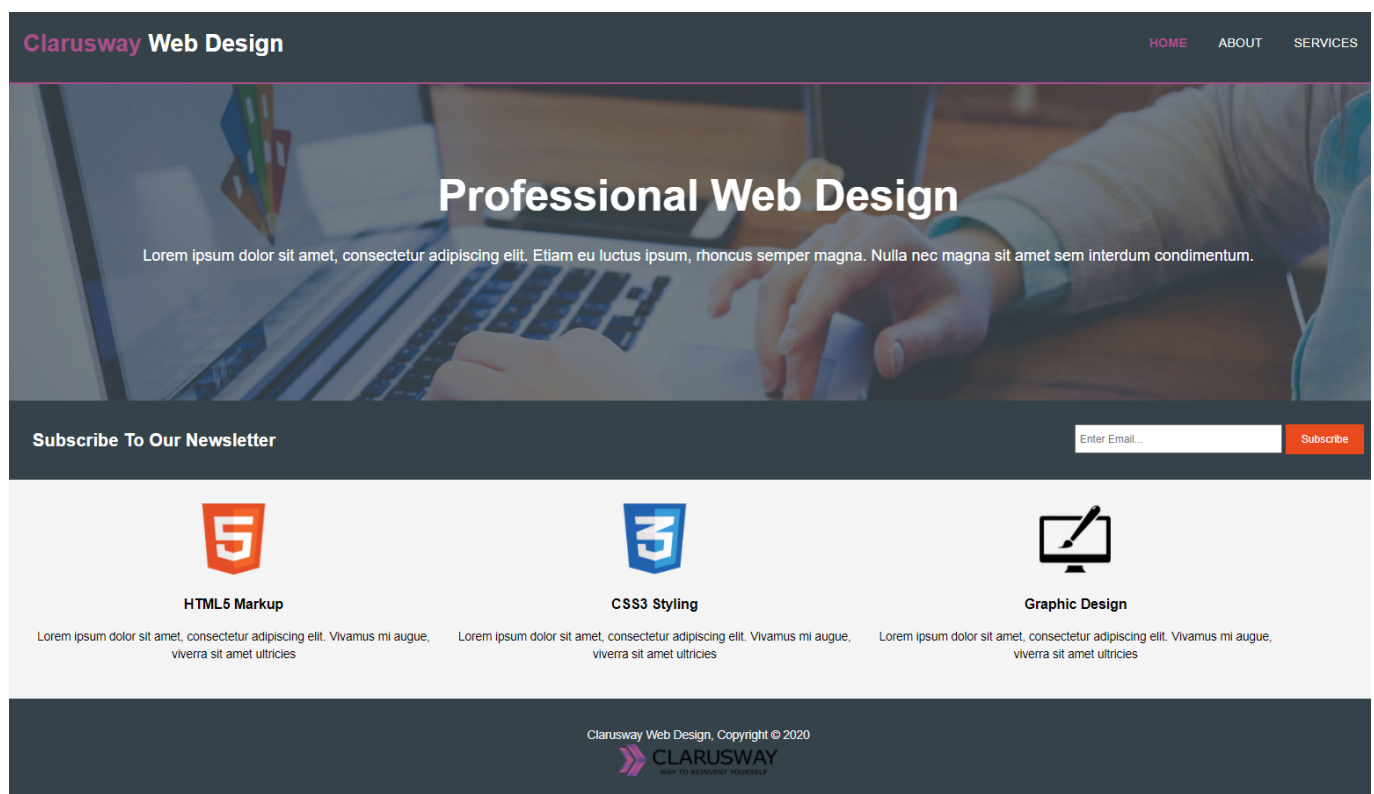
## Problem Statement

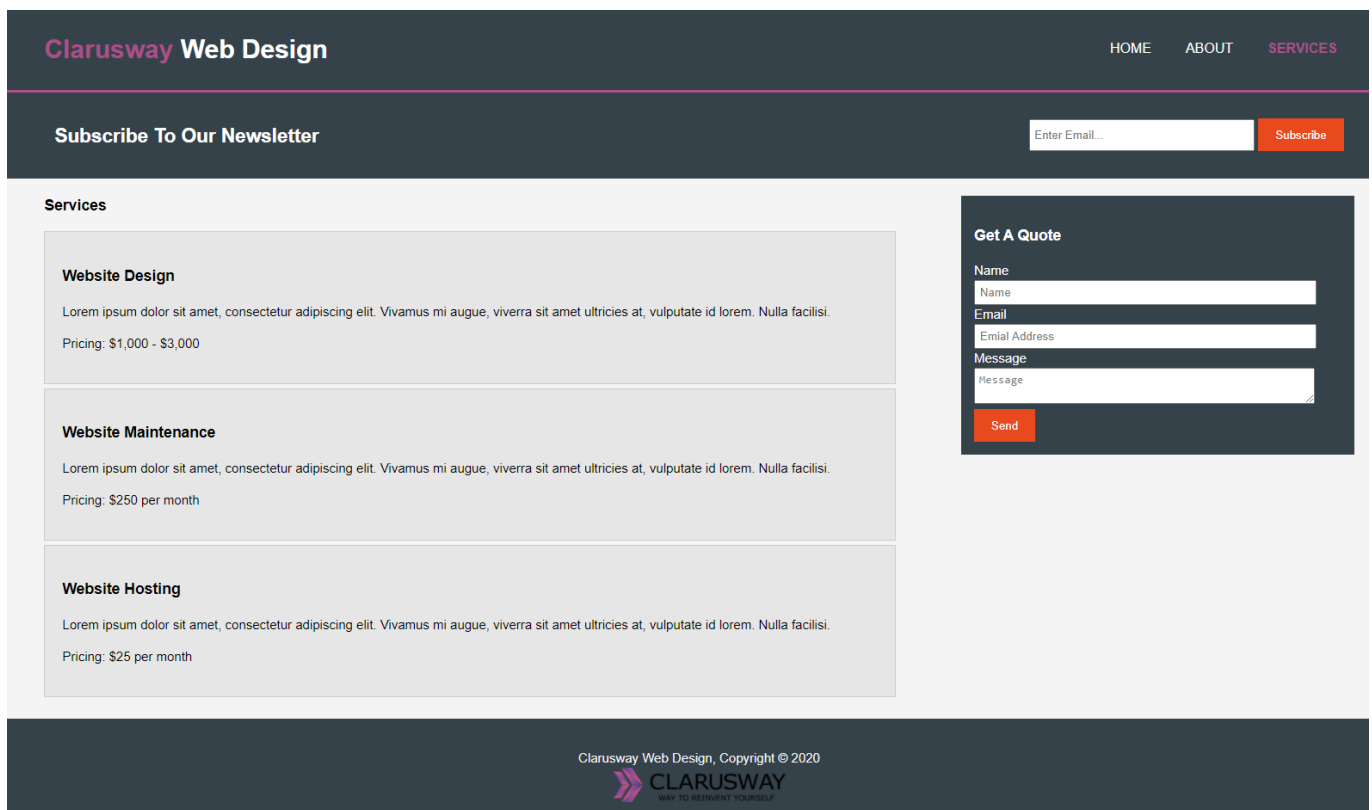
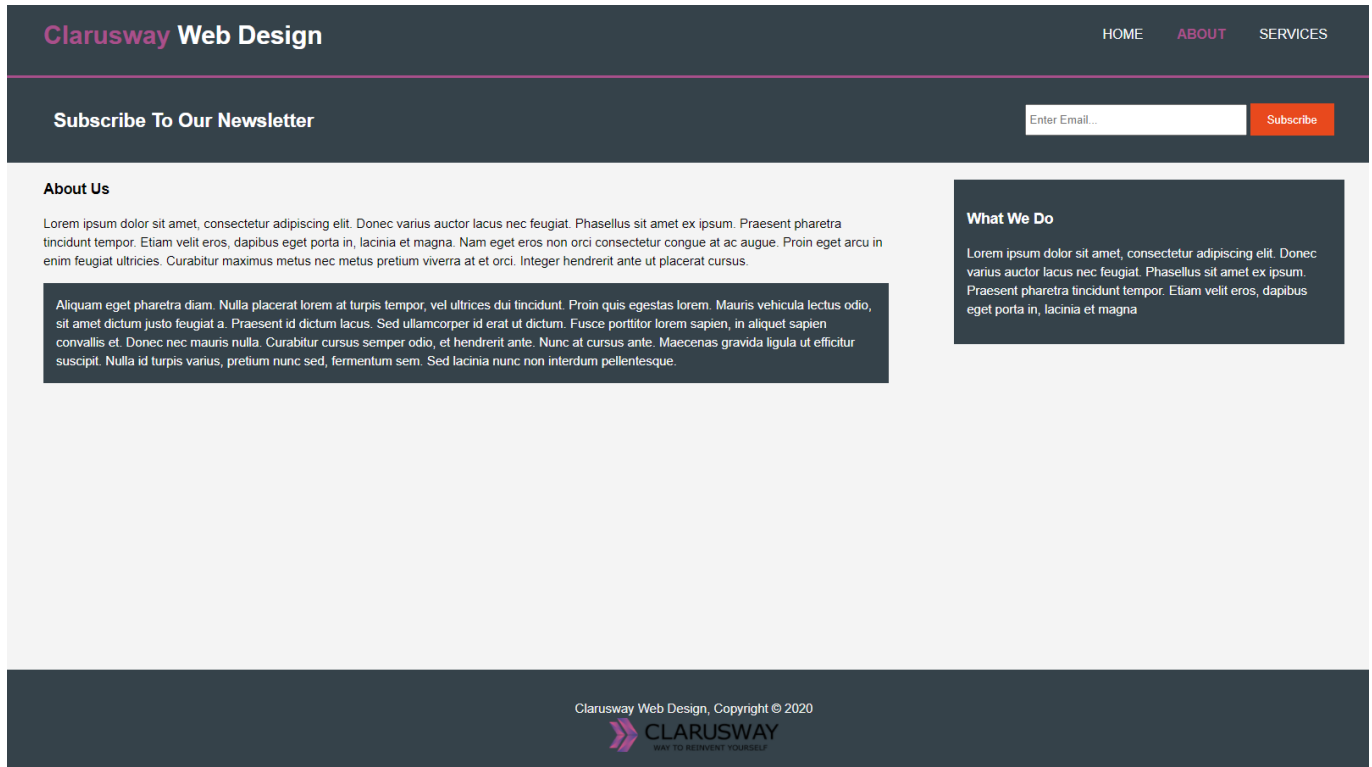
- Your company has recently started on a project that aims to create a company website page. So you and your colleagues have started to work on the project.

## Project Skeleton

```
005-website-page-design (folder)
|
|----readme.md           # Given to the students (Definition of the project)
|----images              # Given to the students (Images of the project)
|----solution
    |----index.html
    |----style.css
    |----about.html
    |----services.html
    |----images (folder)
```

## Expected Outcome





## Objective

Build a Landing same as in the example images.

At the end of the project, following topics are to be covered;

- HTML
- CSS

At the end of the project, students will be able to;

- improve coding skills within HTML & CSS
- use git commands (push, pull, commit, add etc.) and Github as Version Control System.

## Steps to Solution

- Step 1: Download or clone project repo on Github
- Step 2: Create project folder for local public repo on your pc
- Step 3: Website Page Design

### Part-1 HTML Structure

- Creat structure of the HTML5
- Give name of your project (title)
- Create the main structur of the HTML

### Part-2 CSS Structure

- Set a background
- Set container background color and margin
- Define others color-size-padding etc...

- Step 4: Push your application into your own public repo on Github
- Step 5: Deploy your application on Github template to showcase your app within your team.

## Notes

- You can use HTML,and CSS to complete this project.

## Resources

- [Images](#)

Happy coding!