

Latest Data Report

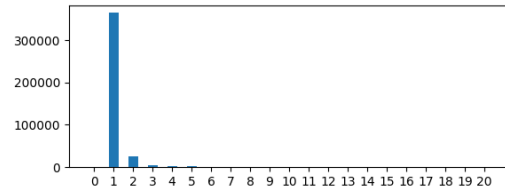
Song Li
Lehigh University
sol315@lehigh.edu
auto generated in January 2, 2018

I. BASED ON BASED ON CLIENT ID

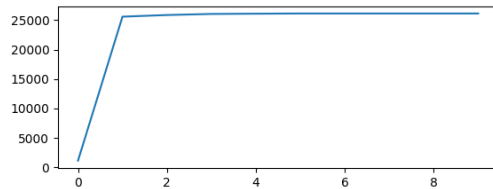
D. How many fingerprints have multiple users

A. Basic Numbers

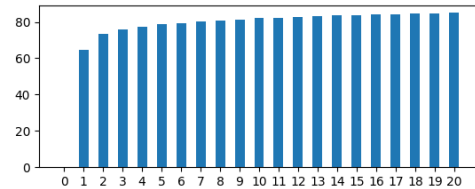
- We have 404547 fingerprints in total
- We have 414131 users in total
- We have 286302 fingerprintable users in total (69.13%)
- We have 328309 users only have one fingerprint



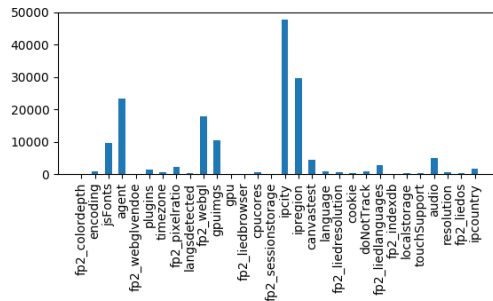
B. How many users changed in days



E. The percentage of tolerance

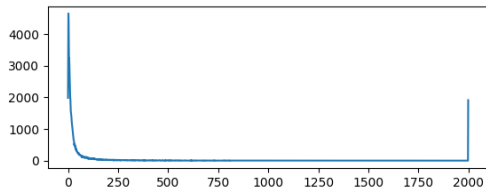


C. How many changes for every feature

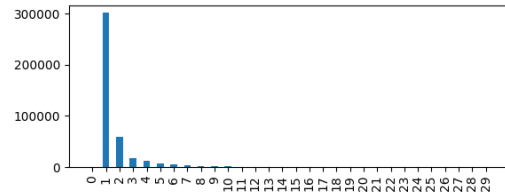


[0.0, 64.78167536359268, 73.49196268813492,
75.90375992137753, 77.41028804895069,
78.55871692773543, 79.51421168664021,
80.28232612385936, 80.89783184547885,
81.46721689513706, 81.99241302872763,
82.43575100632408, 82.85663232165668,
83.22704651426722, 83.5573767720842,
83.83965460204621, 84.1301423945563,
84.35205285284125, 84.59666144287678,
84.79056144070356, 85.00595222284736]

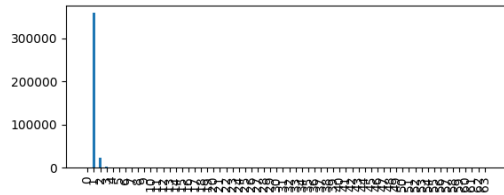
F. location change speed per hour



I. The distribution of cookie



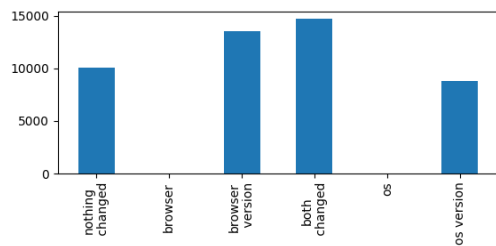
G. Number of device distribution



[0, 301874, 59185, 16917, 12783, 6106, 4702, 2883, 2214, 1491, 1224, 868, 663, 514, 434, 344, 282, 264, 174, 149, 127, 88, 93, 75, 54, 50, 45, 42, 38, 28]

[illegible]

H. Agent change



[10126, 0, 13540, 14721, 0, 8838]