

User Manual for user.

Milan's Real Estate Business website lets you connect and do business with Milan's Real Estate company. Here, in this website, user can create their account and log in into their account. User can upload their Property details along with its price, description, area, image. Other registered users can view and contact admin to buy the property. User can update their property details and submit up-to-date details, so that the interested buyers can contact them through the real estate's admin. Users can add property and view property available in the website.

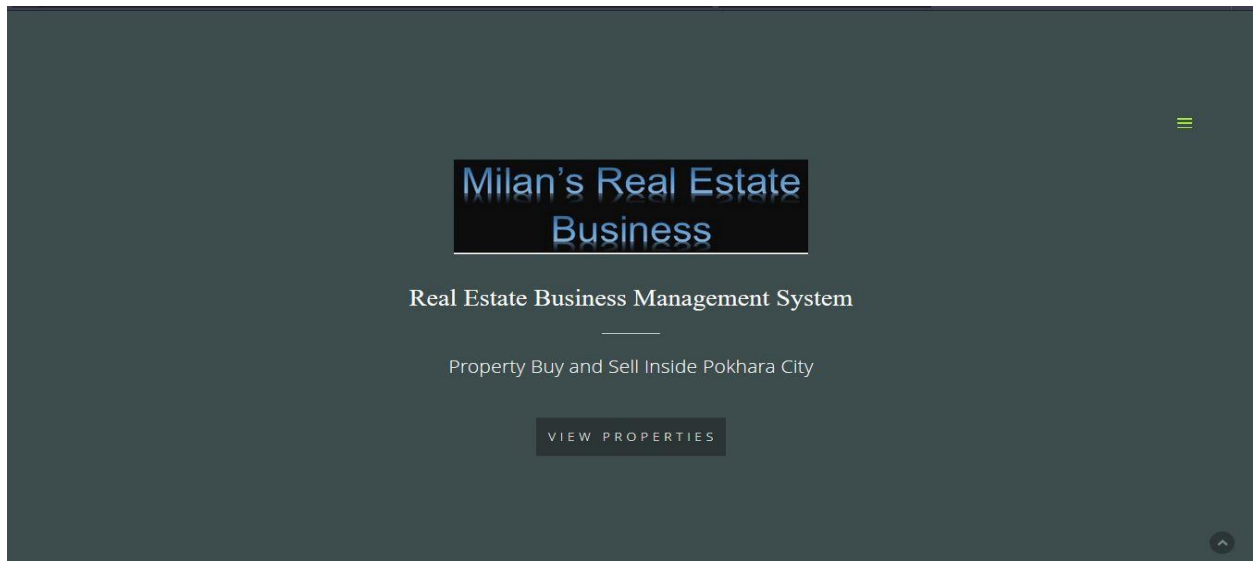



Fig: Home page of the website

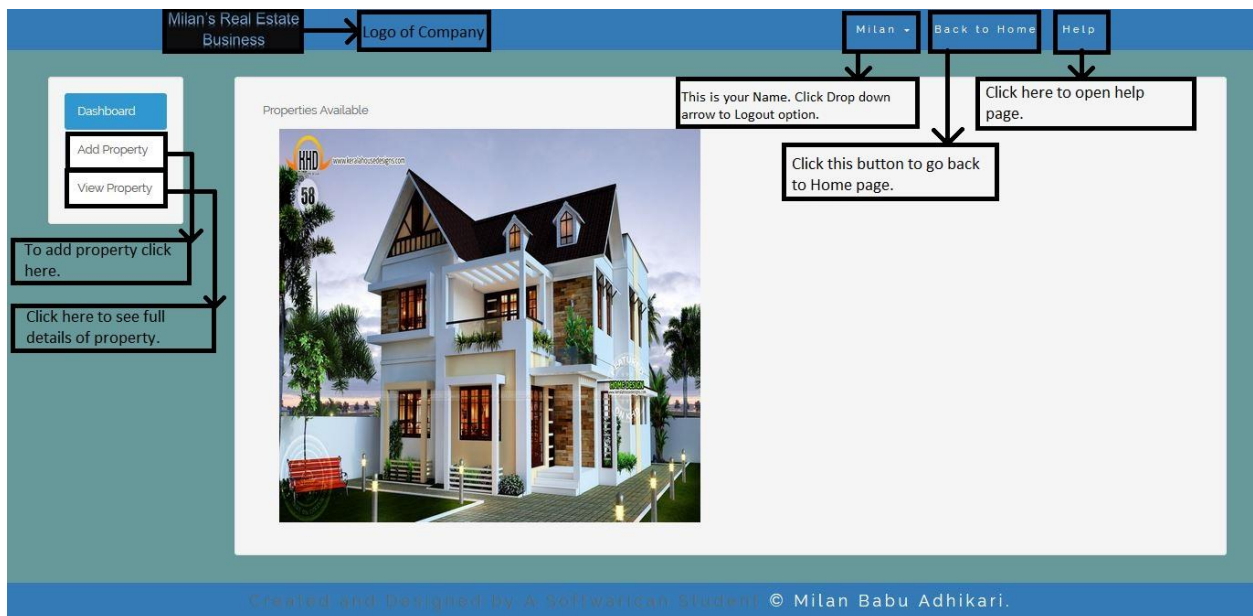


After clicking the navbar button located at the right top of the home page, menus of the webpage will appear as shown in the snap shot below:



User can login, register, view features, about me page, home page by clicking appropriate menu.

After successful registration user can login to their account. User can now add property and view property. Picture description of user panel (user dashboard) is given below:

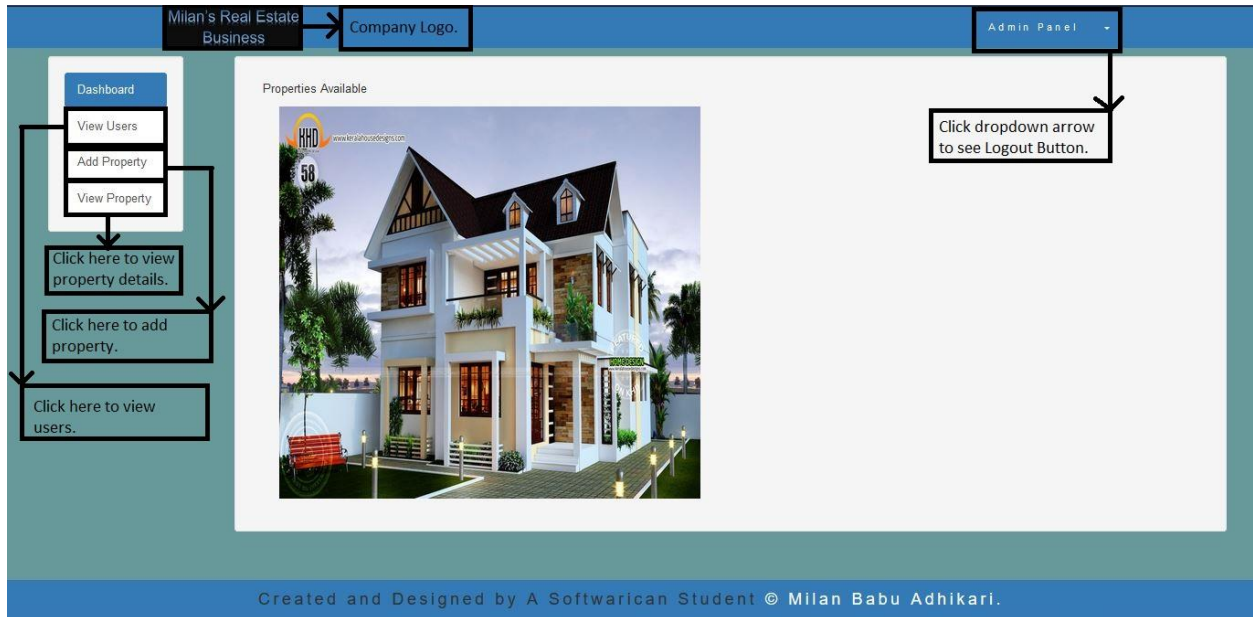


This is the dashboard which comes after user logs in.

User Manual for admin panel.

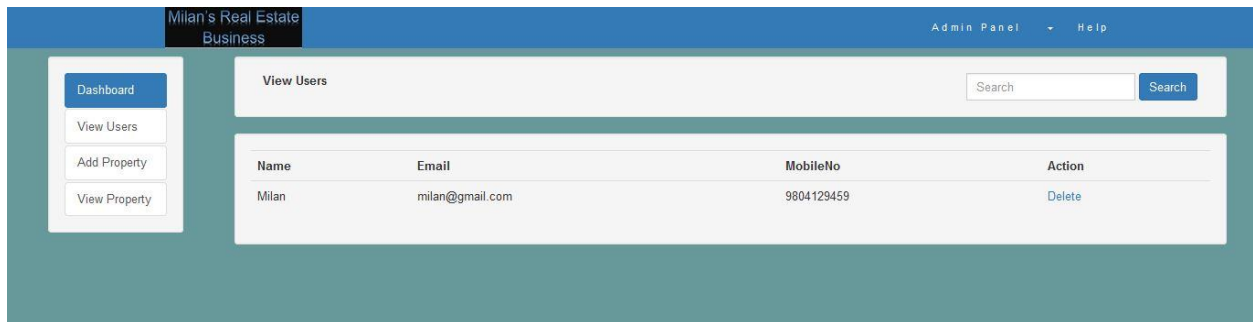
Admin should enter admin login link(127.0.0.1:8000/admin/login) directly form the web browser. Admin account have been created already, so admin don't need to register by themselves.

After logging in into admin panel, admin can view users, add property, view property. Picture description of admin panel (admin dashboard) is given below:



All the functionality to be done by admin are here in this panel.

To View users, admin have to click View users.



This is View Users page where admin can view users along with their details. Admin can delete users by clicking the deleted button located in action field of table.

To add property, admin have to click Add property.

Milan's Real Estate Business Admin Panel Help

Dashboard View Users Add Property View Property

Add Property

Property Price:

Property Location:

Property Area:

Property Description:

Property Image: Browse... No file selected.

Submit

This is Add Property page where admin can add property along with their details. Click submit button after adding property details in form.

To view Property details, admin have to click View Property.

Milan's Real Estate Business Admin Panel Help

Dashboard View Users Add Property View Property

View Property

Show 10 entries Search:

Uploaded By	Mobile No	Property Price	Property Location	Property Area	Property Image	Action
admin		50000	kadaghari	10 ropani 25 feet		Edit Delete Details

Showing 1 to 1 of 1 entries Previous 1 Next

This is View Property page, where admin can view property along with their details. Admin can Edit property details, delete property and view property details by clicking the link located in Action section of table.

For any query:

Name: Milan Babu Adhikari

Contact No: +977-9804129459

Email: milanadhikari09@live.com

