

Amazon Sales Analysis Dashboard

Sum of Total Revenue

137.35M

Sum of Total Profit

44.17M

Sum of Total Cost


93.18M

Sum of Units Sold

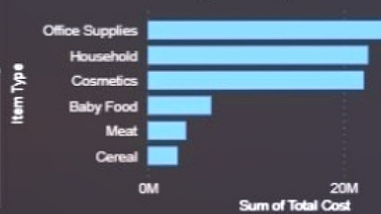
513K

Sum of Total Cost, Sum of Total Profit and Sum of Total Revenue by Order Date

Sum of Total Cost Sum of Total Profit Sum of Total Revenue



Sum of Total Cost by Item Type



Sum of Total Cost and Sum of Total Revenue by Region

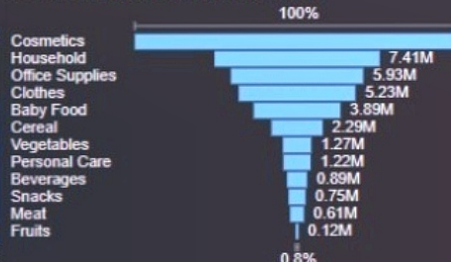
Sum of Total Cost Sum of Total Revenue



Sum of Total Profit by Country



Sum of Total Profit by Item Type



Sum of Total Profit by Region

