

Grocery Store

Outlet Location Type

All

Outlet Size

All

Item Type

All

\$1.2M

TOTAL SALES

141

AVG SALES

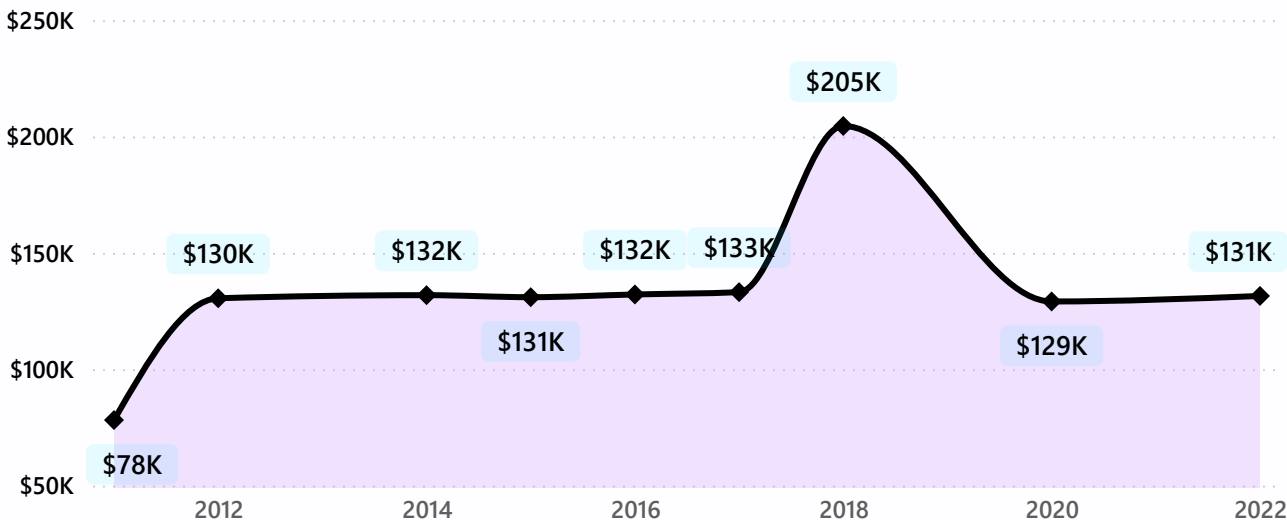
8523

NO. OF ITEMS

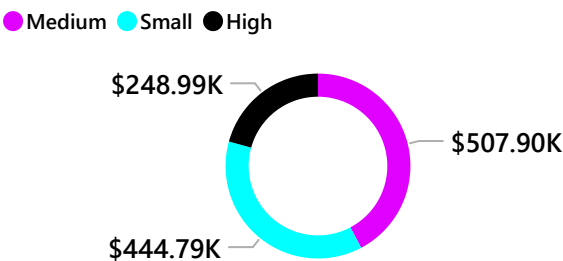
3.9

AVG RATING

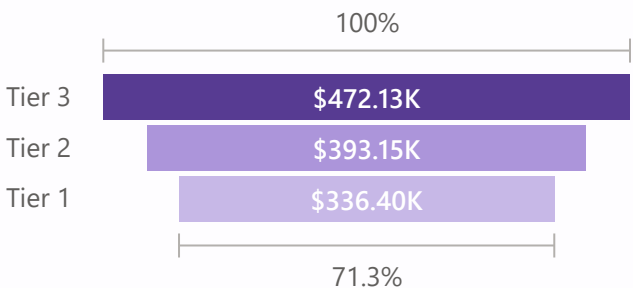
OUTLET ESTABLISHMENT



FAT CONTENT



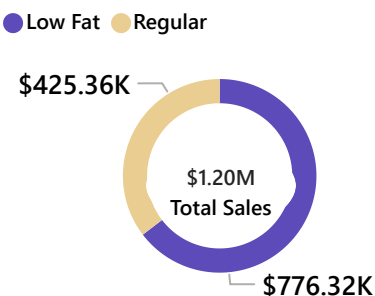
OUTLET LOCATION



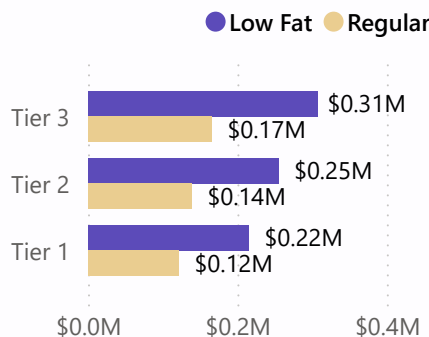
OUTLET TYPE

Outlet Type	Total Sales	No of Items	AVG Rating	AVG Sales	Item Visibility
Grocery Store	\$1,51,939.15	1083	4	140.29	113.57
Supermarket Type1	\$7,87,549.89	5577	4	141.21	338.65
Supermarket Type2	\$1,31,477.78	928	4	141.68	56.62
Supermarket Type3	\$1,30,714.67	935	4	139.80	54.80

FAT CONTENT



FAT BY OUTLET



ITEM TYPE

