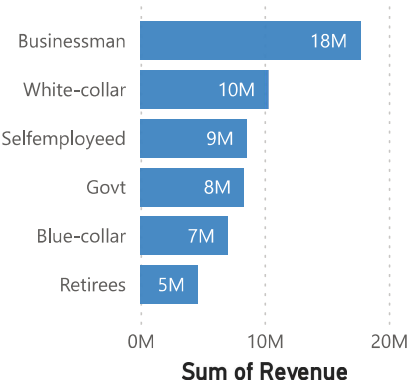


Credit Card Transaction Report


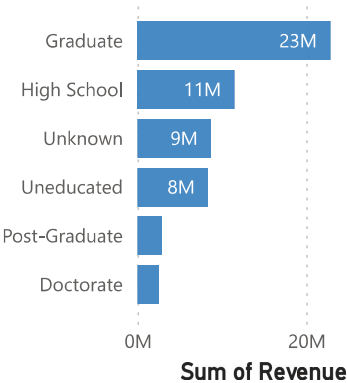
Sum of Revenue	Total Trans. Amt	Total Trans. Cnt	Interest Earned
57M	46M	667K	8.0M

card_category	Sum of Revenue	Sum of total_trans_amt	Sum of interest_earned
Blue	47188612	37840749	66,14,172.62
Gold	2533682	2091362	3,84,755.16
Platinum	1135608	953314	1,61,629.05
Silver	5659109	4647596	8,21,922.98
Total	56517011	45533021	79,82,479.81

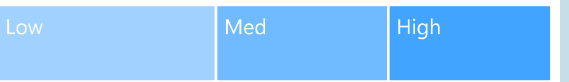
Revenue by Customer Job



Revenue by Education Level

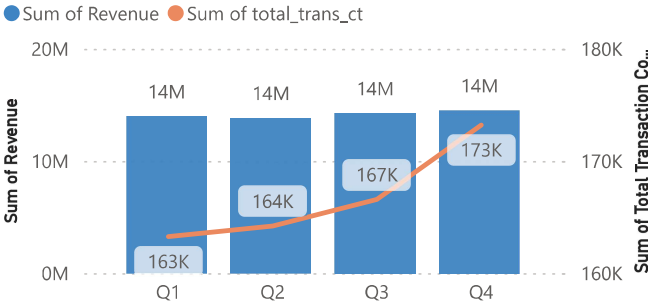


week_start_date
All

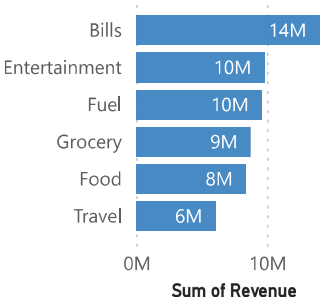


dependent_count
All

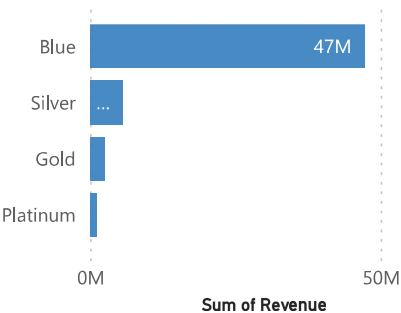
Revenue and Sum of Total Trans. Ct by QTR



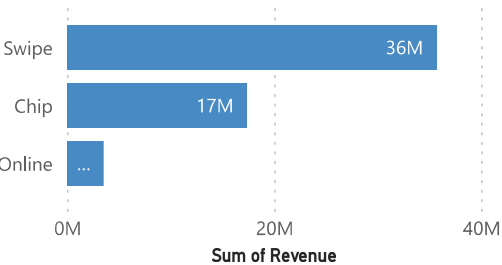
Revenue by Exp Type



Revenue by Card Category



Revenue by Use of Chip



Made By- Milind Kumar

Credit Card Customer Report

Sum of Revenue

57M

Income

588M

CSS

3.19

Interest Earned

8.0M

customer_job	Sum of Revenue	Sum of income	Sum of interest_earned
Blue-collar	7040606	73516911	9,67,751.42
Businessman	17697472	190350431	25,84,604.01
Govt	8335534	90834727	11,82,230.84
Retirees	4617448	49619308	6,41,692.22
Selfemployeed	8542826	77659931	11,41,510.40
White-collar	10283124	105618475	14,64,690.92
Total	56517011	587599783	79,82,479.81

Q4

Q3

Q2

Q1

week_start_date

All

F

M

Gold

Silver

Blue

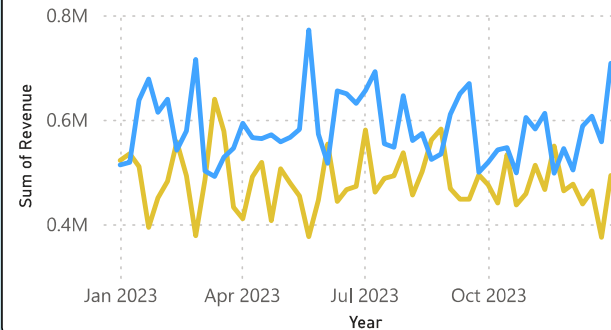
Platinum

Low

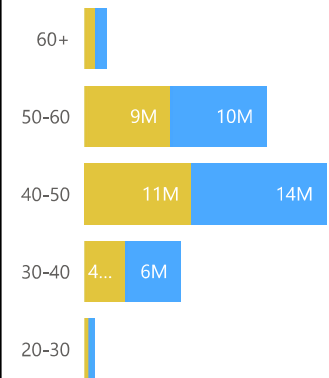
Med

High

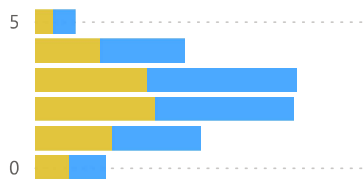
Sum of Revenue by Year, Month, Day and gender



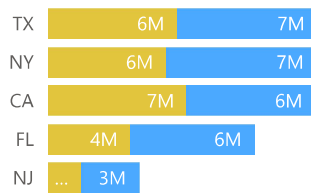
Revenue by Age Group



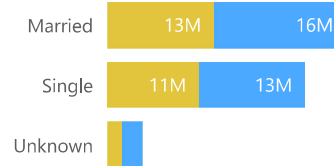
Sum of Revenue by dependent_count and gender



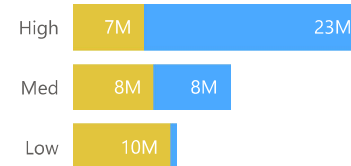
Sum of Revenue by state_cd and gender



Revenue by marital_status and gender



Sum of Revenue by IncomeGroup and gender



Revenue by Education Level

