

CAR SALES DASHBOARD | OVERVIEW

Sales Insight

Menu

Filters

Body Style

All

Dealer_Name

All

Transmission

Multiple selecti...

Engine

All

YTD Toral Sales \$33.6M 20.9%

\$194.3... MTD Total Sales: \$28.52M

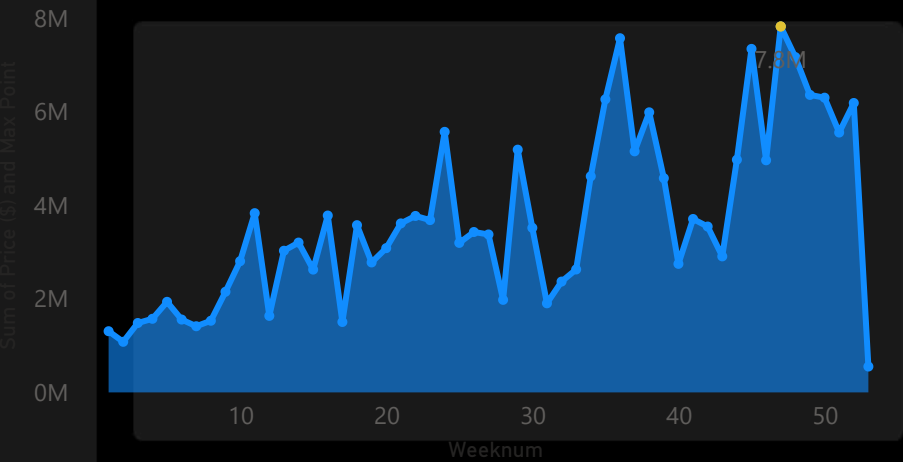
YTD Avg Price (\$0.4K) -1.2%

\$28.1K MTD Avg Price: \$28.38K

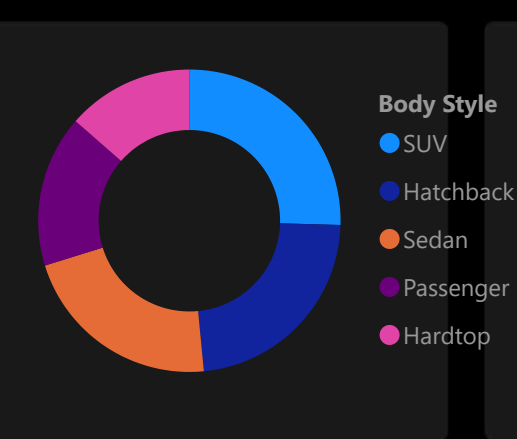
YTD Avg Price 1.27K 18.29%

6918.0 MTD Cars Sold: \$1.01K

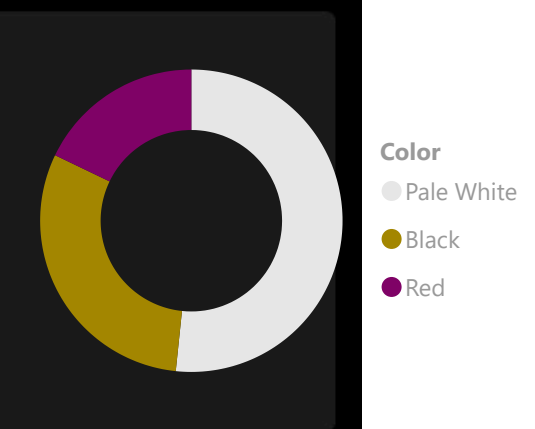
YTD Sales Weekly Trend



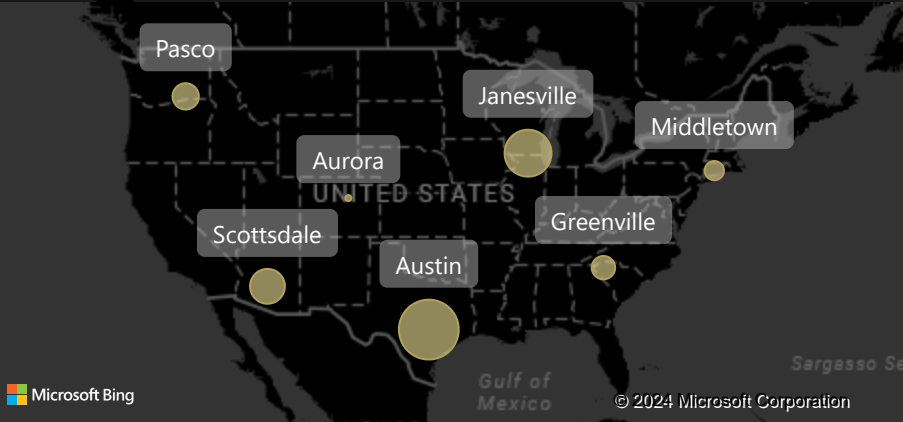
YTD Total Sales by Body Style



YTD Total Sales by Color



YTD Cars Sold by Dealer_Region



Company Wise Sales

Company	YTD Avg Price	YTD Cars Sold	YTD Total Sales	%GT YTD Total Sales
Acura	\$28.5K	163.0	\$4.6M	2.39%
Audi	\$26.2K	86.0	\$2.3M	1.16%
BMW	\$25.5K	248.0	\$6.3M	3.25%
Buick	\$32.9K	152.0	\$5.0M	2.58%
Cadillac	\$44.8K	206.0	\$9.2M	4.75%
Chevrolet	\$25.4K	449.0	\$11.4M	5.87%
Chrysler	\$25.0K	474.0	\$11.9M	6.11%
Dodge	\$29.1K	603.0	\$17.6M	9.03%
Ford	\$31.6K	415.0	\$13.1M	6.75%
Honda	\$22.0K	192.0	\$4.2M	2.18%

1453

YTD Avg Price	1.35K	21.30%
---------------	-------	--------

MTD Cars Sold: \$0.92K

Details

All

176851K