



Overview

Country

All

Sub Category

All

Category

All

Date

1/23/2019

2/22/2022

17.28M

Total cost of capital

2.90M

Total TAX

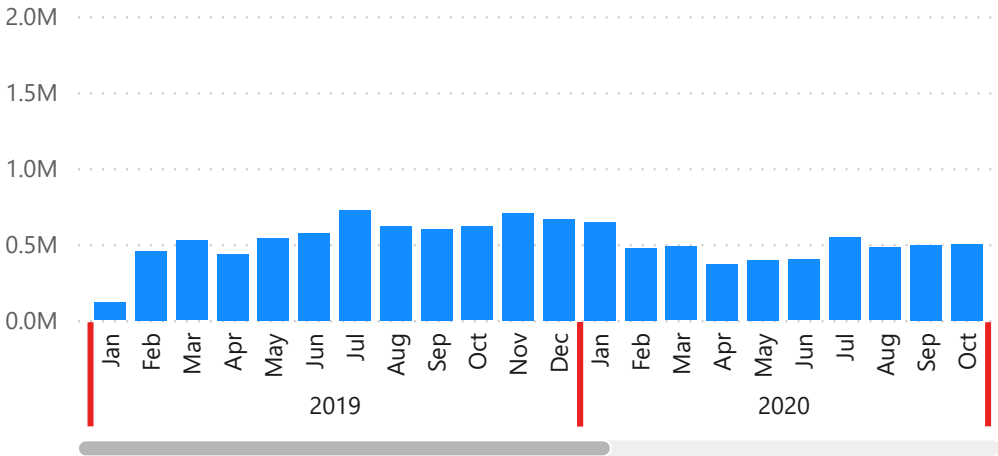
12.08M

Gross Profit

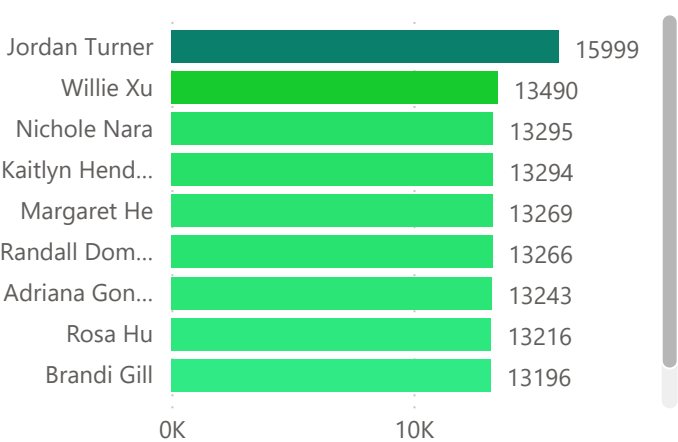
9.18M

Net Profit

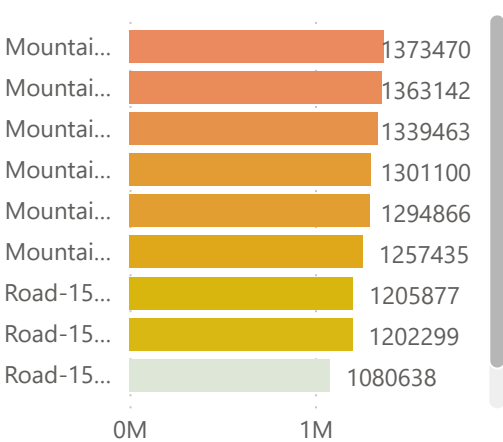
Sales by Year Month



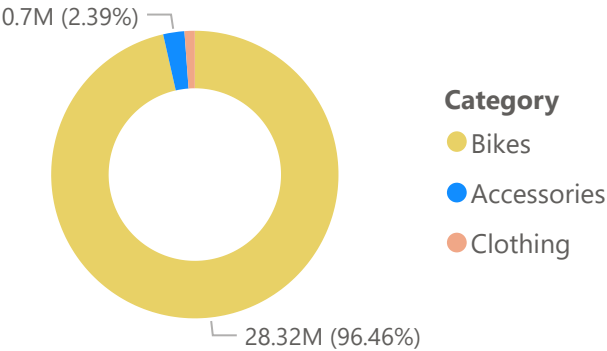
Top 10 Sales by Customer Name



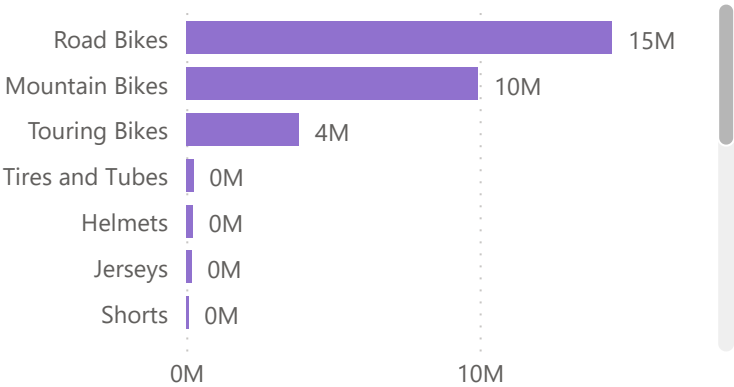
Top 10 Sales by Product Name



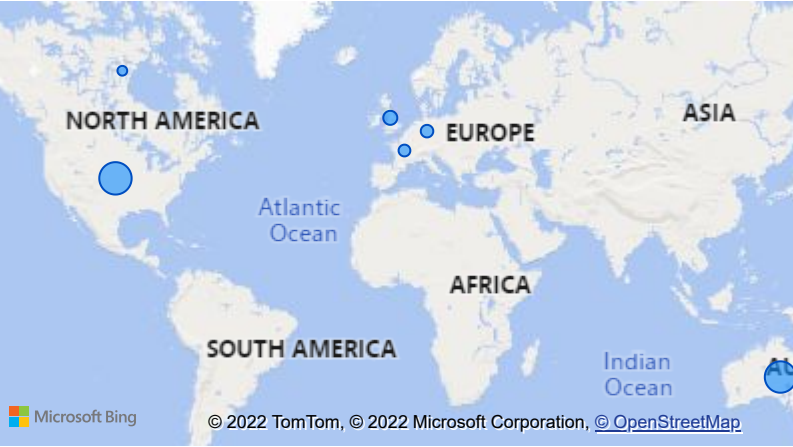
Sales by Category



Sales by Sub Category



Sales by Country





Overview By Months

Country

Canada

Sub Category

All

Category

All

Date

2021-11

982.85K

Total cost of capital

162.45K

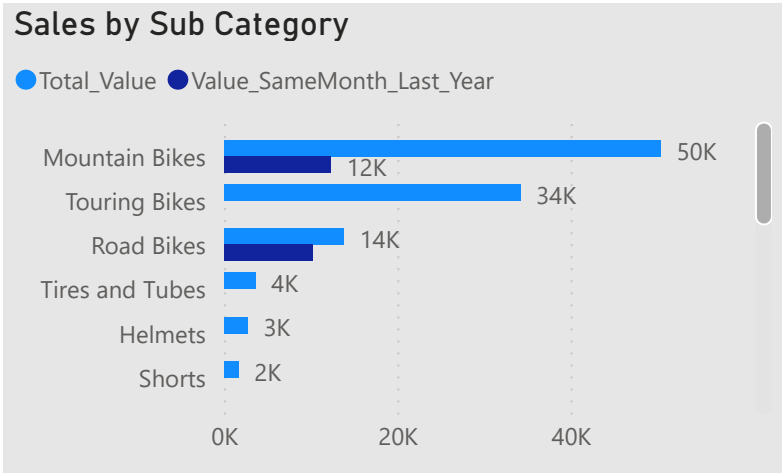
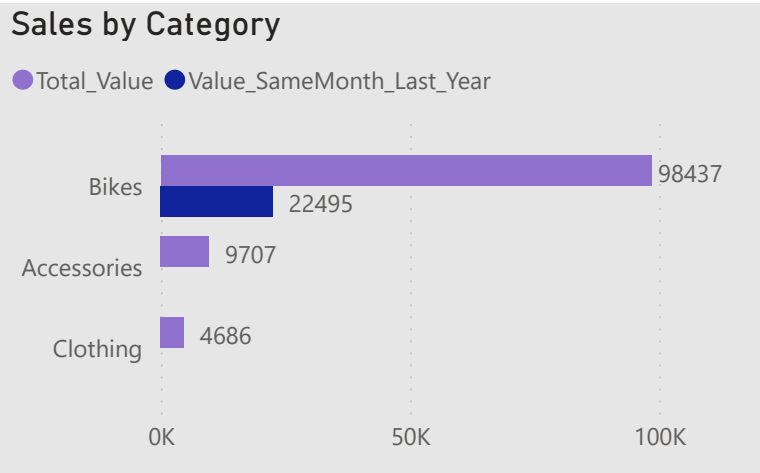
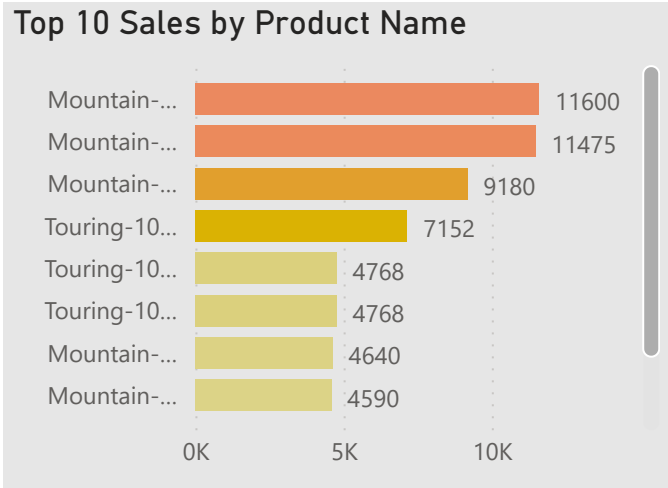
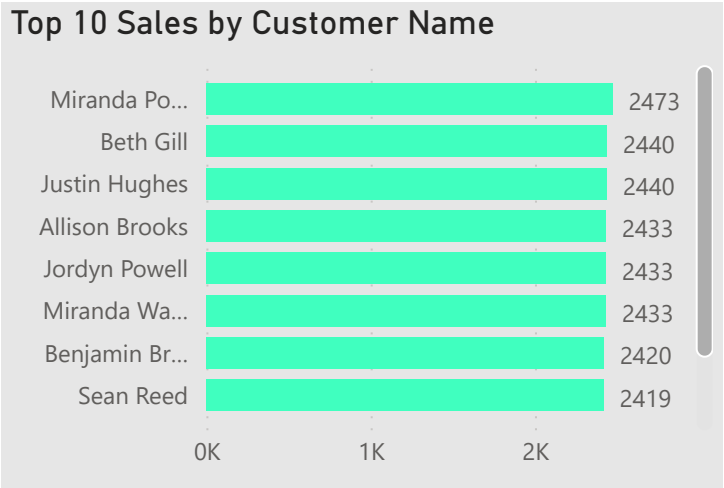
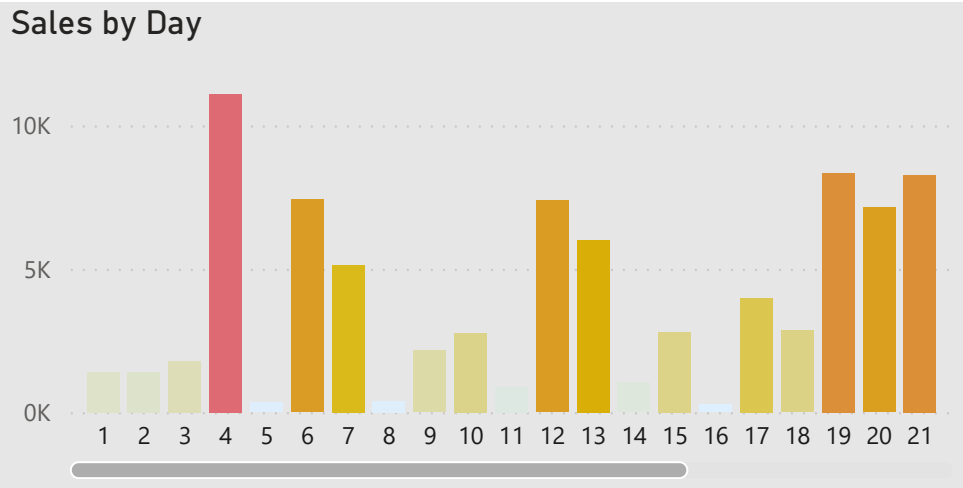
Total TAX

693.33K

Gross Profit

530.88K

Net Profit



Customer View

Country

All

Category

All

Sub Category

All

Date

1/23/2019

2/22/2022

Customer ...

Search

- ☐ Aaron Adams
- ☐ Aaron Alexan...
- ☐ Aaron Allen
- ☐ Aaron Baker
- ☐ Aaron Bryant
- ☐ Aaron Butler
- ☐ Aaron Campb...
- ☐ Aaron Carter
- ☐ Aaron Chen
- ☐ Aaron Coleman
- ☐ Aaron Collins
- ☐ Aaron Diaz

Marital ...

- ☐ M
- ☐ S

Gender

- ☐ F
- ☐ M

18484

No of Customer

1,588

AVG Sales Per Cu...

29,358,677

Total_Value

2,904,770

Total TAX

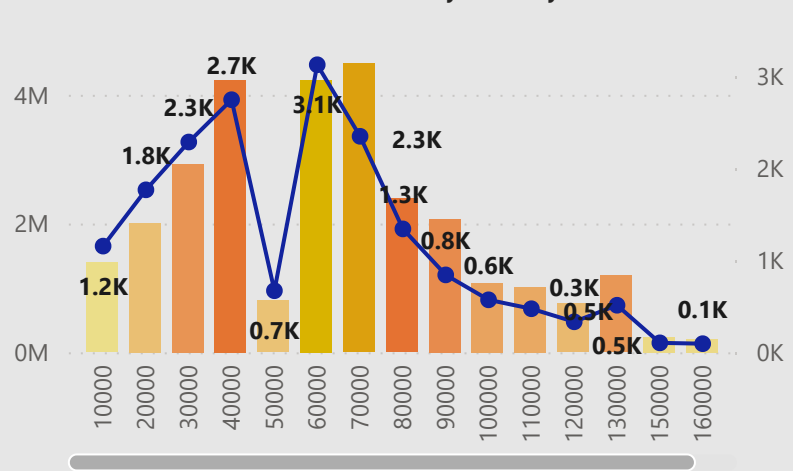
9,176,114

Net Profit

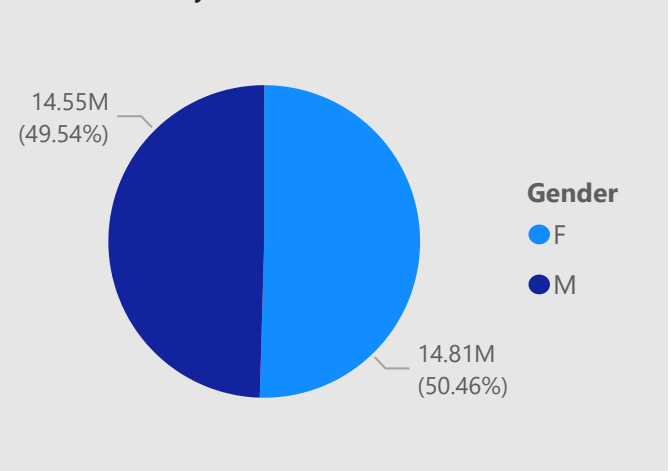
12,080,884

Gross Profit

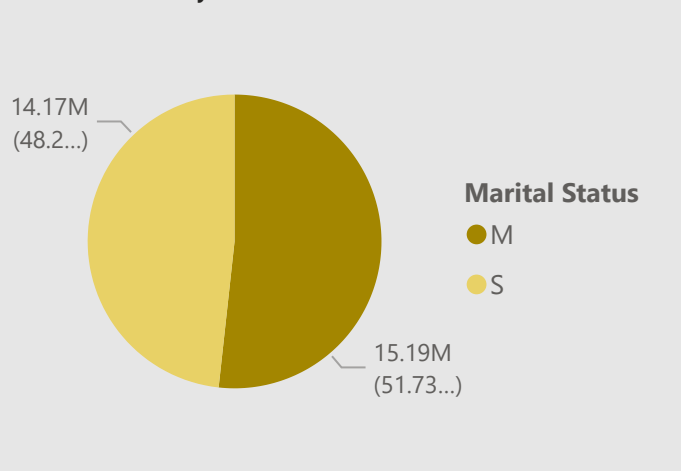
Total Sales, No of Customer by Yearly Income



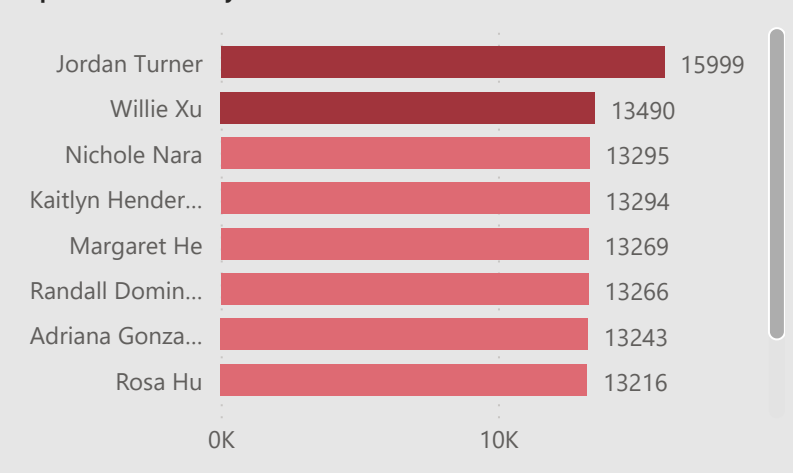
Total Sales by Gender



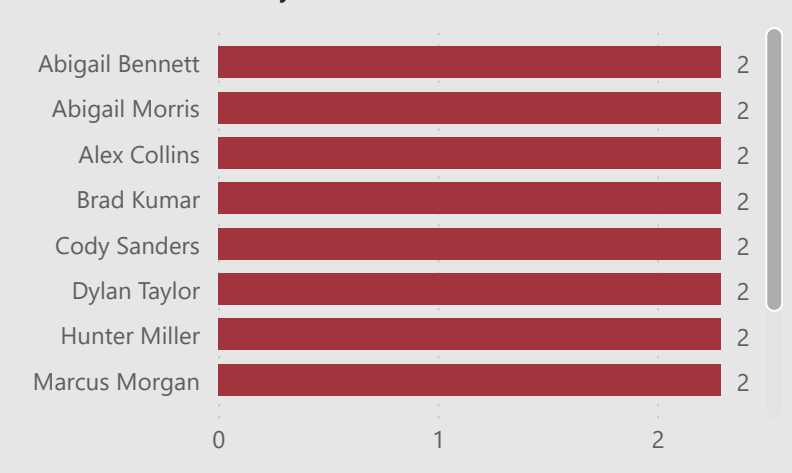
Total Sales by Marital Status



Top 10 Sales By Customer Name



Bottom 10 Sales By Customer Name



Customer Name	Gender	Co
Aaron Adams	M	Unit
Aaron Alexander	M	Unit
Aaron Allen	M	C
Aaron Baker	M	Unit
Aaron Bryant	M	Unit
Aaron Butler	M	Unit
Aaron Campbell	M	Unit
Aaron Carter	M	Unit
Aaron Chen	M	Unit
Aaron Coleman	M	Unit
Aaron Collins	M	Unit
Total		

Product View

Country

All

Category

All

Sub Category

All

Date

1/23/2019



2/22/2022



Color

- ☐ Black
- ☐ Blue
- ☐ Grey
- ☐ Multi
- ☐ NA

Class

- ☐ M
- ☐ L
- ☐ H
- ☐ (Blank)

Size...

- ☐ 38-40 C...
- ☐ 42-46 C...
- ☐ 48-52 C...
- ☐ 54-58 C...
- ☐ 60-62 C...
- ☐ 70

29.36M

Total_Value

12.08M

Gross Profit

9.18M

Net Profit

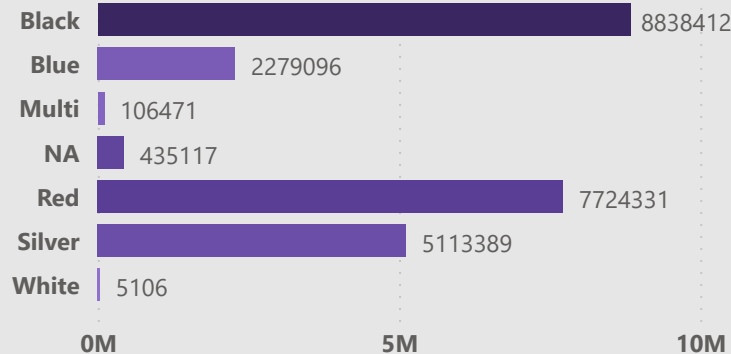
2.90M

Total TAX

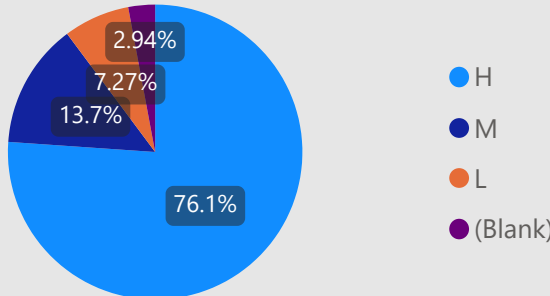
2.90M

Total TAX

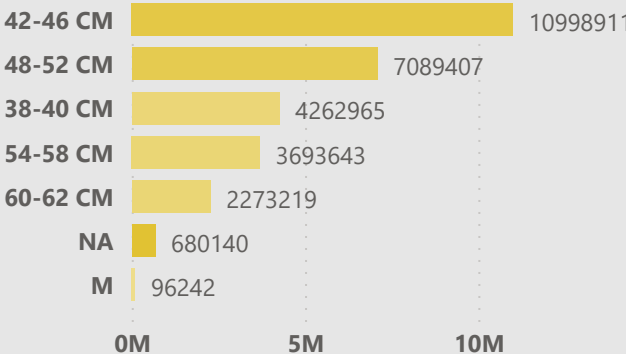
Total Sales by Color of Product



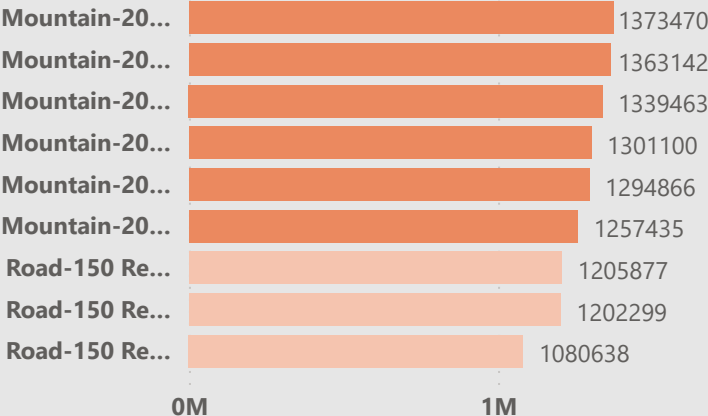
Total Sales by Product Class



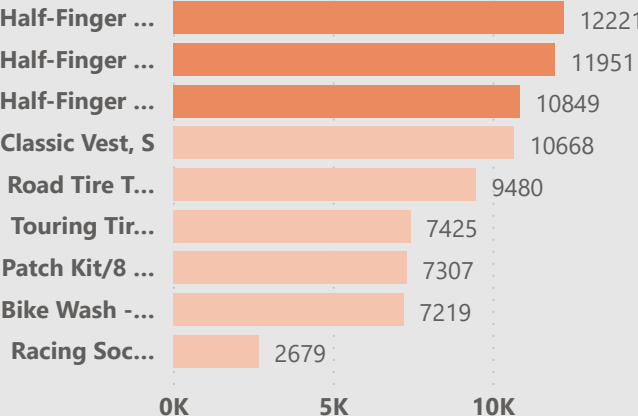
Total Sales by Size



Top 10 Sales by Product



Bottom 10 Sales y Product



ProductName	Total_Value	AVG Grc^
All-Purpose Bike Stand	39,591.00	
AWC Logo Cap	19,688.10	
Bike Wash - Dissolver	7,218.60	
Classic Vest, L	12,382.50	
Classic Vest, M	12,636.50	
Classic Vest, S	10,668.00	
Fender Set - Mountain	46,619.58	
Half-Finger Gloves, L	10,849.07	
Half-Finger Gloves, M	12,220.51	
Half-Finger Gloves, S	11,951.12	
Total	29,358,677.22	