

Supermase outperformed its competitors with the highest Total Profit of \$91,752,581 in 2020, while in 2021, it still led the pack with \$49,774,927 in Total Profit, despite being 84.33% lower than the previous year.



118,251

Total Orders



\$301.56M

Total Revenue



4,199,062

Total Quantity





BIACADEMY.IN

Overview

Sales

Product

Employee

This Year Profit by Target Profit



This Year Qty by Target Qty



Return by Target



What will be the Profit by Date ?

Year > Quarter > Month > Day



What is the Profit by Location ?





BIACADEMY.IN

Overview


Sales

Product


Employee



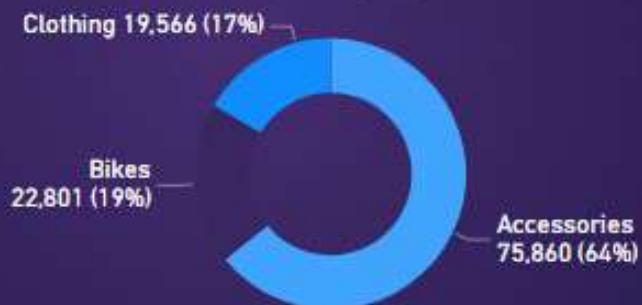
Top 5 Products by Profit



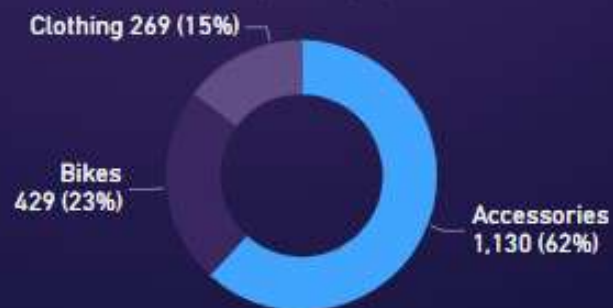
Least Top 5 Products by Profit



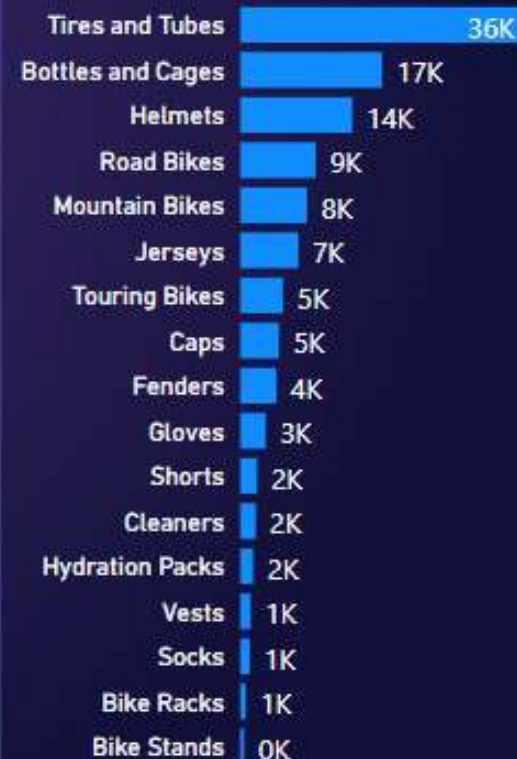
Total Order Received by Category ?



Total Return Received by Category ?



Total Order by Subcategory



Water Bottle - 30 oz. \$22,595,217 ▲ 204.29%

Patch Kit/8 Patches \$16,745,783 ▲ 209.20%

Mountain



BIACADEMY.IN

Overview

Sales

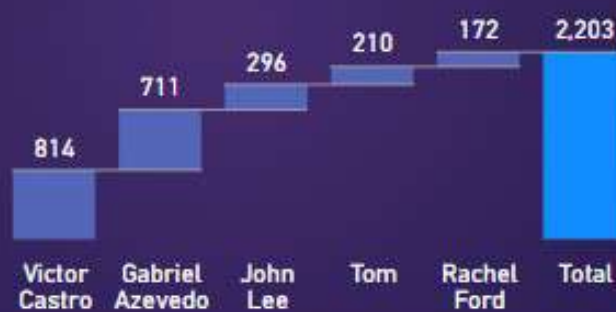
Product

Employee

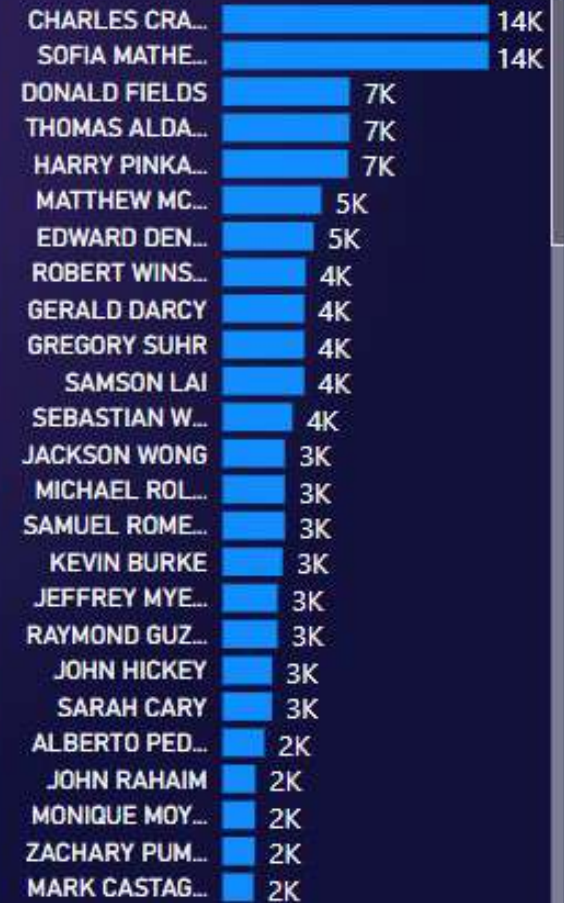
Top 5 Supervisor by Profit



Total Return by Manager



Total Order by Salesperson



Manager



Victor Castro

Channel



Retail

Supervisor



Leonardo Cardoso

Salesperson





BIACADEMY.IN

Overview

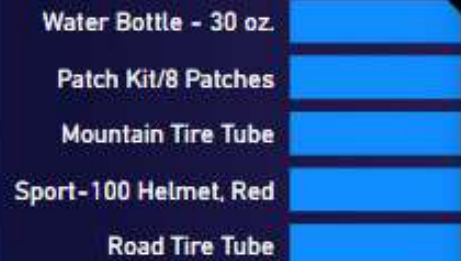
Sales

Product


Employee



Top 5 Products by Profit



Least Top 5 Products by Profit



Total Order Received by Category ?

Clothing 19,544 (17%)

Water Bottle - 30 oz.

This Year Profit by Target Profit



\$33,655,415
Total Revenue

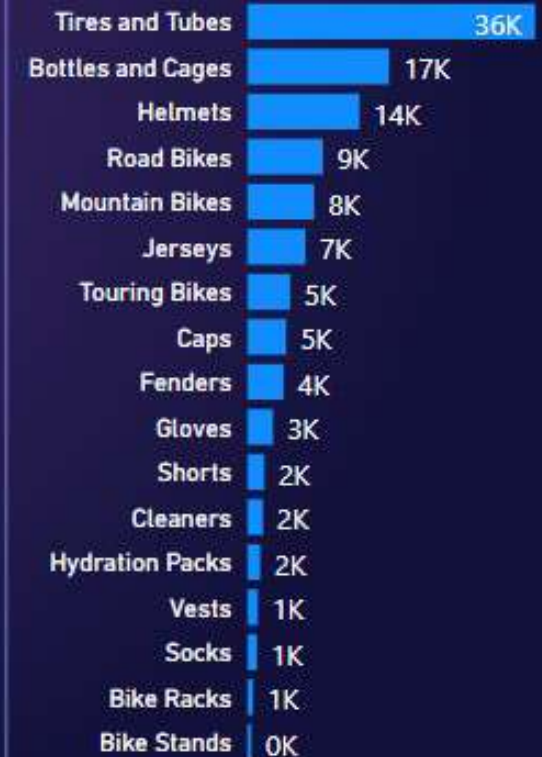
9,163
Total Order

Accessories
75,860 (64%)

Category ?

Accessories
1,130 (62%)

Total Order by Subcategory



Water Bottle - 30 oz

Patch Kit/8 Patches \$16,745,783 ▲ 209.20%

Mountain



BIACADEMY.IN

Overview


Sales

Product


Employee



Top 5 Products by Profit



Least Top 5 Products by Profit



Total Order Received by Category ?



Total Return Received by Category



Total Order by Subcategory

Tires and Tubes

This Year Order by Target Order



\$135,687,722
Total Revenue

35,504
Total Order

\$4,014,765 ▲ 202.44%

Half-Finger Gloves, M \$2,786,588 ▲ 202.20%

Half-Finger Gloves, L \$2,596,751



Filters

Select Country

All



Select Year

All



Select Product

All



Select Category

All



Select Subcategory

All



Apply Now



BIACADEMY.IN



\$91.7M

This Year Profit

\$301.52M

Total Profit

293

Total Product

4,198,554

Total Quintity

18,148

Total Coustomer

1050298

This Year Qty

118,227

Total Order

1,828

Total Return





\$22.6M

Total Profit



1

Total Product



9,163

Total Order



316,560

Total Quantity



155

Total Return

ProductName	Subcategory	Category	Country	Total Quintity	Total Order	Total Return	% Profit	Total Profit
Water Bottle - 30 oz.	Bottles and Cages	Accessories	United States	120,567	3,557	51	207.40%	\$8,666,501
Water Bottle - 30 oz.	Bottles and Cages	Accessories	Australia	61,744	1,740	37	199.69%	\$4,342,791
Water Bottle - 30 oz.	Bottles and Cages	Accessories	Canada	40,832	1,228	22	209.49%	\$2,941,141
Water Bottle - 30 oz.	Bottles and Cages	Accessories	United Kingdom	37,613	1,059	16	205.40%	\$2,701,174
Water Bottle - 30 oz.	Bottles and Cages	Accessories	Germany	29,412	831	9	198.47%	\$2,038,915
Water Bottle - 30 oz.	Bottles and Cages	Accessories	France	26,392	748	20	198.30%	\$1,904,695
Total				316,560	9,163	155	204.29%	\$22,595,217

