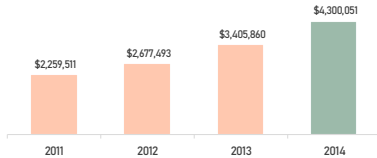


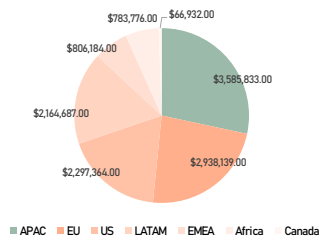
\$12,642,915
SALES

Profit	\$1,469,035
Avg. Profit Margin	4.72
No. of Customers	797
Avg. CLV	\$16,610.36
No. of Markets	7
No. of Countries	149
Shipping Modes	6

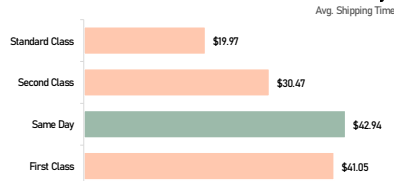
Total Sales Across Years



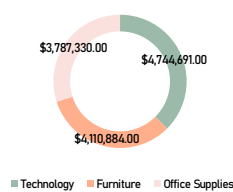
Sales Performance Across Market



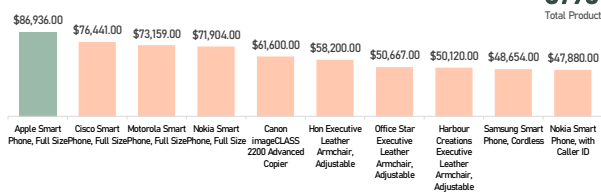
Avg. Shipping Cost of Each Shipping Mode



Sales Across Categories

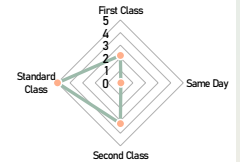


Most Sold Products

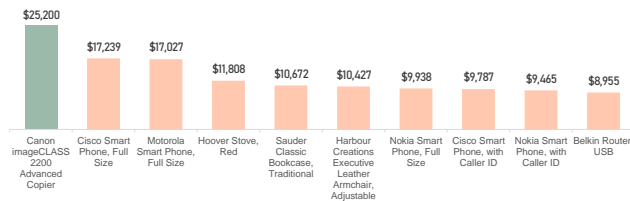


3790
Total Products

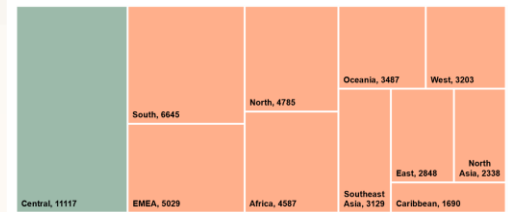
Avg. Shipping Days of Each Mode



Most Profitable Products

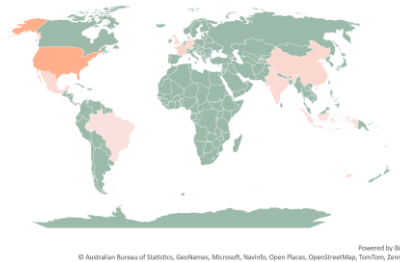


No. of Customers in Each Region

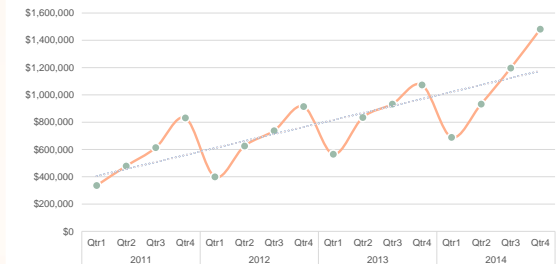


Sales Performance Across Countries

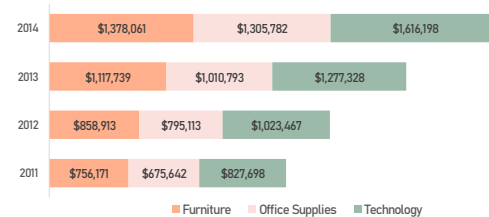
Australia	\$925,257.00
Brazil	\$361,098.00
China	\$700,591.00
France	\$858,930.00
Germany	\$628,857.00
India	\$589,664.00
Indonesia	\$404,887.00
Mexico	\$622,620.00
United Kingdom	\$528,570.00
United States	\$2,297,354.00



Quarterly Sales Performance of Every Year



Sales Performance of Each Category Across Years



Sales Performance by Segment

