



mishal nadeem

Day\_3



30 days left in trial



Getting started



Overview



Members



Studios



Datasets



Access



Activity



Usage



Plan



API



Settings

Webhooks

CORS origins

Tokens

## CORS origins

+ Add CORS origin

Hosts that can connect to the project API.

ORIGIN	CREDENTIALS	CREATED	
http://localhost:3000	Allowed	10 minutes	
http://localhost:3333	Allowed	26 minutes	

## Tokens

+ Add API token

Tokens are used to authenticate apps and scripts to access project data.

### Name

Examples: "Employee import", "Website preview" or "PDF generator".

### Permissions

Choose the access privileges for the token.

#### Contributor



Read and write access to draft content within all datasets, with no access to

Activate Window

Go to Settings to activate

C:\Windows\System32\cmd.exe

Create a new project or select an existing one `Day_3 (cb5scarbv)`

Select dataset to use `production`

Would you like to add configuration files for a Sanity project in this Next.js folder? `Yes`

It looks like you are using Next.js 15 and React 19  
Please read our compatibility guide.  
<https://www.sanity.io/help/react-19>

Do you want to use TypeScript? `Yes`

Would you like an embedded Sanity Studio? `Yes`

What route do you want to use for the Studio? `/studio`

Select project template to use `Clean project with no predefined schema types`

Would you like to add the project ID and dataset to your `.env.local` file? `Yes`

Added `http://localhost:3000` to CORS origins

Running `'npm install --legacy-peer-deps --save @sanity/vision@3 sanity@3 @sanity/image-url@1 styled-components@6'`

`npm warn deprecated` @sanity/block-tools@3.70.0: Renamed - use `@portabletext/block-tools` instead. `@sanity/block-tools` will no longer receive updates.

Added 911 packages, removed 1 package, and audited 1318 packages in 7m

7 packages are looking for funding

run `'npm fund'` for details

moderate severity vulnerability

to address all issues, run:

`npm audit fix --force`

run `'npm audit'` for details.

Added 16 packages, and audited 1334 packages in 46s

7 packages are looking for funding

run `'npm fund'` for details

moderate severity vulnerability

to address all issues, run:

`npm audit fix --force`

run `'npm audit'` for details.

**Success!** Your Sanity configuration files has been added to this project

`npm notice`

`npm notice` New **major** version of npm available! `10.9.2 -> 11.0.0`

`npm notice` Changelog: <https://github.com/npm/cli/releases/tag/v11.0.0>

`npm notice` To update run: `npm install -g npm@11.0.0`

`npm notice`

```

? Create a new project or select an existing one Day_3 (cb5scarbv)
? Select dataset to use production
? Would you like to add configuration files for a Sanity project in this Next.js folder? Yes
It looks like you are using Next.js 15 and React 19
Please read our compatibility guide.
https://www.sanity.io/help/react-19
? Do you want to use TypeScript? Yes
? Would you like an embedded Sanity Studio? Yes
? What route do you want to use for the Studio? /studio
? Select project template to use Clean project with no predefined schema types
? Would you like to add the project ID and dataset to your .env.local file? Yes
Added http://localhost:3000 to CORS origins
Running 'npm install --legacy-peer-deps --save @sanity/vision@3 sanity@3 @sanity/image-url@1 styled-components@6'
npm warn deprecated @sanity/block-tools@3.70.0: Renamed - use `@portabletext/block-tools` instead. `@sanity/block-tools` will no longer receive updates.
added 911 packages, removed 1 package, and audited 1318 packages in 7m

247 packages are looking for funding
  run `npm fund` for details

1 moderate severity vulnerability

To address all issues, run:
  npm audit fix --force

Run `npm audit` for details.

added 16 packages, and audited 1334 packages in 46s

247 packages are looking for funding
  run `npm fund` for details

1 moderate severity vulnerability

To address all issues, run:
  npm audit fix --force

Run `npm audit` for details.

Success! Your Sanity configuration files has been added to this project
npm notice
npm notice New major version of npm available! 10.9.2 -> 11.9.0

```



mishal nadeem

Day\_3



30 days left in trial



Getting started



Overview



Members



Studios



Datasets



Access



Activity



Usage



Plan



API



Settings

Webhooks

CORS origins

Tokens

## Tokens

+ Add API token

Tokens are used to authenticate apps and scripts to access project data.

### Name

Examples: "Employee import", "Website preview" or "PDF generator".

Day\_3

### Permissions

Choose the access privileges for the token.

#### Contributor

☐ Read and write access to draft content within all datasets, with no access to project settings. (Tokens: read+write drafts)

#### Deploy Studio (Token only)

☐ Access to deploy Sanity Studio and GraphQL APIs to our hosted service.

#### Developer

☒ Read and write access to all datasets, with access to project settings for developers. (Tokens: read+write)

#### Editor

☐ Read and write access to all datasets, with limited access to project settings. (Tokens: read+write)

#### Viewer

☐ Read access to all datasets, with limited access to project settings. (Tokens: read-only)

Save

Cancel

Activate Windows

Go to Settings to activate Windows.

mishal nadeem

Day\_3

30 days left in trial

m

Getting started

Overview

Members

Studios

Datasets

Access

Activity

Usage

Plan

API

Settings

Webhooks

CORS origins

Tokens

### Tokens

Tokens are used to authenticate apps and scripts to access project data.

+ Add API token

**Name**  
Examples: "Employee import", "Website preview" or "PDF generator".

Day\_3

**Permissions**  
Choose the access privileges for the token.

Contributor

☐ Read and write access to draft content within all datasets, with no access to project settings. (Tokens: read+write drafts)

Deploy Studio (Token only)

☐ Access to deploy Sanity Studio and GraphQL APIs to our hosted service.

Developer

☒ Read and write access to all datasets, with access to project settings for developers. (Tokens: read+write)

Editor

☐ Read and write access to all datasets, with limited access to project settings. (Tokens: read+write)

Viewer

☐ Read access to all datasets, with limited access to project settings. (Tokens: read-only)

Save

Cancel

Activate Windows

Go to Settings to activate Windows.

script > JS importData.js > 📄 uploadImageToSanity

```
1 import { createClient } from '@sanity/client';
2
3 const client = createClient({
4   projectId: 'cb5carbv',
5   dataset: 'production',
6   useCdn: true,
7   apiVersion: '2025-01-13',
8   token: 'skQ1w5RYWiVxVjXeoTmcNFJdSMHqOjWhmb7NYCwdnD0TLQQt55foaC5yQ4Gwp3rCvWNG1t8yvTG8WRXMrtj0Nw9z9kOTq1GdVWe96VmaegvJ7FhbEoQ1MtX5KeULYc0ehQTT';
9 });
10
11 async function uploadImageToSanity(imageUrl) {
12   try {
13     console.log(`Uploading image: ${imageUrl}`);
14
15     const response = await fetch(imageUrl);
16     if (!response.ok) {
17       throw new Error(`Failed to fetch image: ${imageUrl}`);
18     }
19
20     const buffer = await response.arrayBuffer();
21     const bufferImage = Buffer.from(buffer);
22
23     const asset = await client.assets.upload('image', bufferImage, {
24       filename: imageUrl.split('/').pop(),
25     });
26
27     console.log(`Image uploaded successfully: ${asset._id}`);
28     return asset._id;
29   } catch (error) {
30     console.error('Failed to upload image:', imageUrl, error);
31     return null;
32   }
33 }
34
35 async function uploadProduct(product) {
36   try {
37     const imageId = await uploadImageToSanity(product.imageUrl);
38
39     // ... (rest of the function code) ...
40   } catch (error) {
41     console.error('Failed to upload product:', product, error);
42     return null;
43   }
44 }
```

my-app > {} package.json > {} scripts

```
1  {
2    "name": "my-app",
3    "version": "0.1.0",
4    "private": true,
5    "type": "module",
6
7    "scripts": {
8      "dev": "next dev --turbo",
9      "build": "next build",
10     "start": "next start",
11     "lint": "next lint",
12     "import-data": "node script/importData.js"
13   },
14   "dependencies": {
15     "@radix-ui/react-dialog": "^1.1.3",
16     "@radix-ui/react-label": "^2.1.1",
17     "@radix-ui/react-navigation-menu": "^1.2.3",
18     "@radix-ui/react-slot": "^1.1.1",
19     "@sanity/client": "^6.25.0",
20     "@sanity/image-url": "^1.1.0",
21     "@sanity/vision": "^3.70.0",
22     "axios": "^1.7.9",
23     "class-variance-authority": "^0.7.1",
24     "clsx": "^2.1.1",
25     "dotenv": "^16.4.7",
```

PROBLEMS OUTPUT DEBUG CONSOLE TERMINAL PORTS

- Network: http://192.168.0.123:3000  
- Environments: .env.local


✓ Starting...

✓ Ready in 13s

o Compiling / ...

Each child in a list should have a unique "key" prop

Content

 Product

Product



 Search list



Sunny Chic



Reflective Haven



Modern Serenity



Timeless Elegance



Nordic Elegance



Serene Seat



Sleek Living



Tropical Vibe



Zen Table



Pure Aura



The Lucky Lamp



⚡ ? 👤 Tasks 📅 m

$$+ \dots$$


&gt;

 Sunny Chic



Inspired by the warmth of sunny days and the laid-back yet stylish vibe of coastal living, SunnyChic features bold colors, light fabrics, and breezy designs that capture the spirit of summer all year round. From sunny yellows and soft neutrals to playful patterns and textures, this collection effortlessly combines comfort with trendsetting



Inspired by the warmth of sunny days and the laid-back yet stylish vibe of coastal living, SunnyChic features bold colors, light fabrics, and breezy designs that capture the spirit of summer all year round. From sunny yellows and soft neutrals to playful patterns and textures, this collection effortlessly combines comfort with trendsetting

A photograph of a bright yellow sofa with a blue and white patterned cushion. The sofa is positioned on a light-colored floor. In the top right corner, there is a small white box containing three dots, indicating a menu or options.

400

400

Activate Windows  
Go to Settings to activate Windows.

 Publish 



mishal nadeem

Day\_3

30 days left in tri



mishal nadeem

Day\_3

PLAN

Growth Trial

STATUS

Active

PROJECT ID

cb5carbv

Getting started

Overview

Members

Studios

Datasets

Access

Activity

Usage

Plan

API

Settings

Webhooks

CORS origins

Tokens

## GROQ-powered webhooks

HTTP callbacks to a given URL triggered by changes in your content lake

[Learn more about webhooks](#)




There are no GROQ-powered webhooks in this project  
Maybe try creating a new webhook?

product.ts X

r-app > src > sanity > schemaTypes > TS product.ts > product

```
1  import { defineType } from "sanity"
2
3  export const product = defineType({
4    name: "product",
5    title: "Product",
6    type: "document",
7    fields: [
8      {
9        name: "title",
10       title: "Title",
11       validation: (rule) => rule.required(),
12       type: "string"
13     },
14     {
15       name: "description",
16       type: "text",
17       validation: (rule) => rule.required(),
18       title: "Description",
19     },
20     {
21       name: "productImage",
22       type: "image",
23       validation: (rule) => rule.required(),
24       title: "Product Image"
25     },
26     {
27       name: "price",
28       type: "number",
29       validation: (rule) => rule.required(),
30       title: "Price",
31     },
32     {
```

## Content

 **Product** >

## Product



 Search list



Sunny Chic



Reflective Haven



Modern Serenity



Timeless Elegance



Nordic Elegance



Serene Seat



Sleek Living



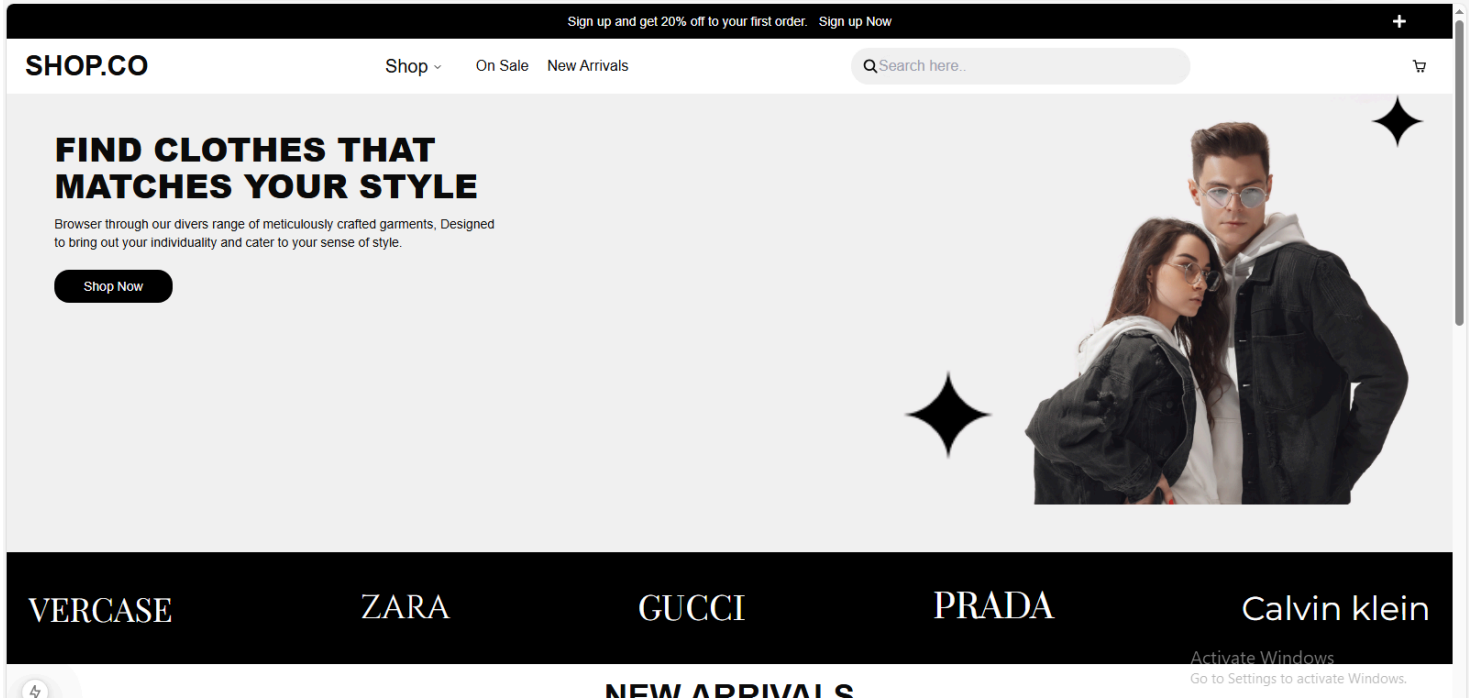
Tropical Vibe



Zen Table






Pure Aura



Structure


Vision


Schedules





>


Product


Sunny Chic


Reflective Haven


Modern Serenity


Timeless Elegance


Nordic Elegance


Serene Seat


Sleek Living

Tropical Vibe

Zen Table

Pure Aura

The Lucky Lamp

Retro Vibe

Nordic Elegance

Search list

Title



Nordic Elegance

Description

Elevate your space with Nordic Elegance—a collection that brings the minimalist beauty and understated sophistication of Scandinavian design into your home. Inspired by the serene landscapes and functional aesthetics of Nordic regions, this collection offers timeless pieces that blend clean lines, natural materials, and a refined simplicity to create a peaceful and inviting atmosphere.

Crafted with precision and attention to detail, Nordic Elegance celebrates the beauty of light, airy spaces, and the harmony between form and function. Each piece is designed to be both practical and visually appealing, combining functionality with refined, minimalist elegance. Whether you are outfitting your living room, bedroom,

Product Image




...

Published 21 min. ago

Activate Windows

Go to Settings to activate Windows



DATASET	API VERSION	CUSTOM API VERSION	PERSPECTIVE ?	QUERY URL [COPY TO CLIPBOARD]
production	Other	v2025-01-18	raw	https://cb5carbv.api.sanity

```
1  *[type==product ]
```

```
1  {  
2  
3  }
```

RESULT

[...] 58 items

▼ 0: {...} 12 properties

description: Step into a world of warmth and tranquility with Amber Haven—a collection in timeless beauty of amber. This sophisticated line combines the soothing hues of amber with create a space that feels both welcoming and luxurious. Ideal for those seeking a serene e with a sense of calm, warmth, and understated elegance. Crafted with high-quality material piece in the Amber Haven collection is designed to evoke feelings of comfort and relaxatic paired with sleek lines and refined craftsmanship, bring a touch of nature’s beauty into y your living room, bedroom, or dining space, Amber Haven creates an inviting atmosphere tha The collection’s warmth and versatility allow it to seamlessly integrate into various déco traditional, making it a perfect choice for those who love both timeless elegance and cont sanctuary of comfort and luxury, where every piece is designed to enhance your home and yc amber tones and elegant design create a cozy, inviting ambiance High-quality craftsmanship long-lasting appeal Versatile style complements a variety of interior designs, from moderr a serene and luxurious space in any room Ideal for those seeking a combination of beauty, the golden glow of Amber Haven into your home—where warmth, luxury, and timeless design cc elegant retreat.

\_updatedAt: 2025-01-20T17:21:01Z

\_createdAt: 2025-01-20T17:21:01Z

\_type: product