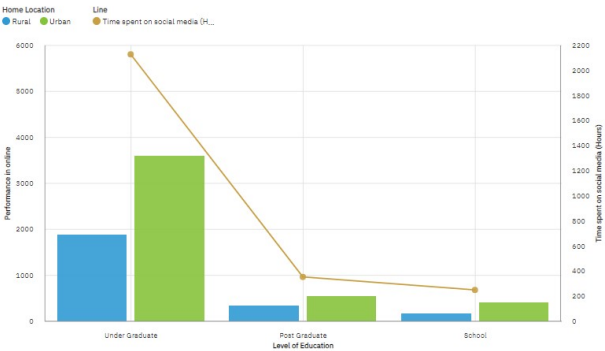


Report:

Gender	Level of Education	Number of Subjects	Sleep time (Hours)	Study time (Hours)	Performance in online
Male	Under Graduate	28	5	7	21
Female	Under Graduate	78	6	5	107
Male	Post Graduate	32	8	8	17
Female	Under Graduate	51	5	4	60
Male	Under Graduate	246	7	3	208
Male	Under Graduate	141	7	5	157
Male	Under Graduate	50	5	4	42
Female	Post Graduate	2	6	1	7
Female	Post Graduate	27	5	3	18
Female	Under Graduate	40	10	4	40
Female	School	6	8	1	3
Male	Under Graduate	165	7	2	148
Female	Post Graduate	8	3	4	6
Female	Post Graduate	7	8	4	8
Female	Under Graduate	92	7	3	80
Female	Under Graduate	11	9	2	16
Male	Post Graduate	23	8	2	23
Male	Under Graduate	43	5	2	34
Female	Post Graduate	6	9	5	10
Female	Under Graduate	5	10	9	10

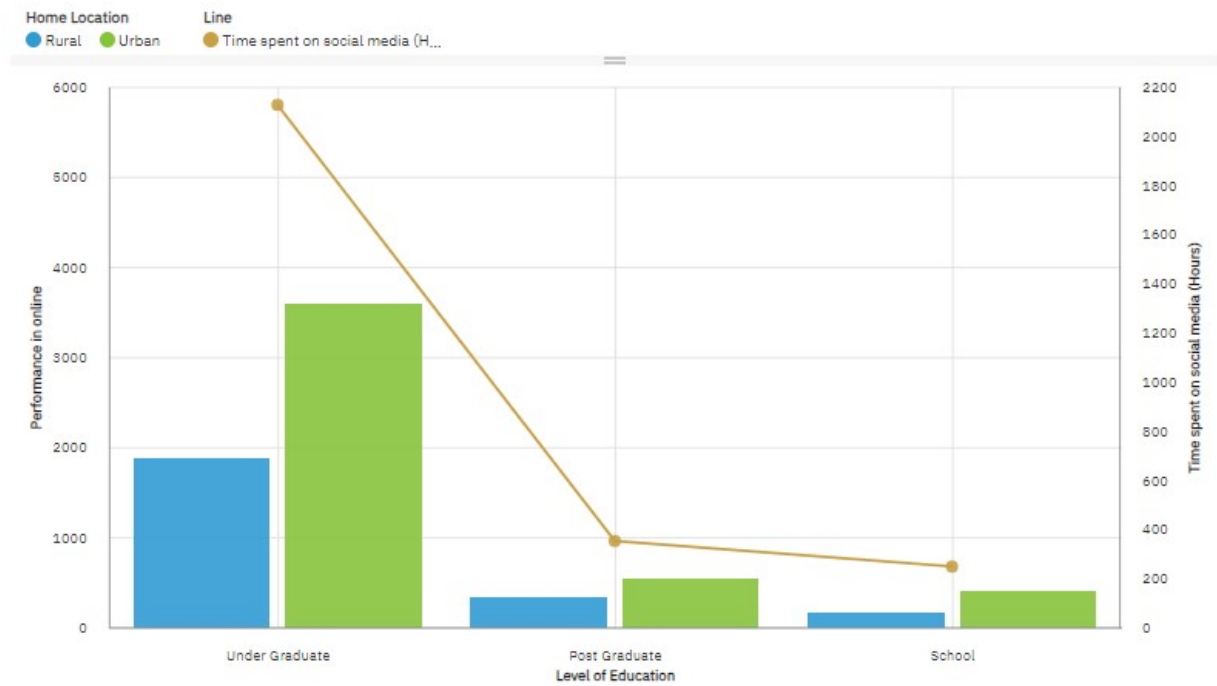


Activate Windows
Go to Settings to activate Windows.

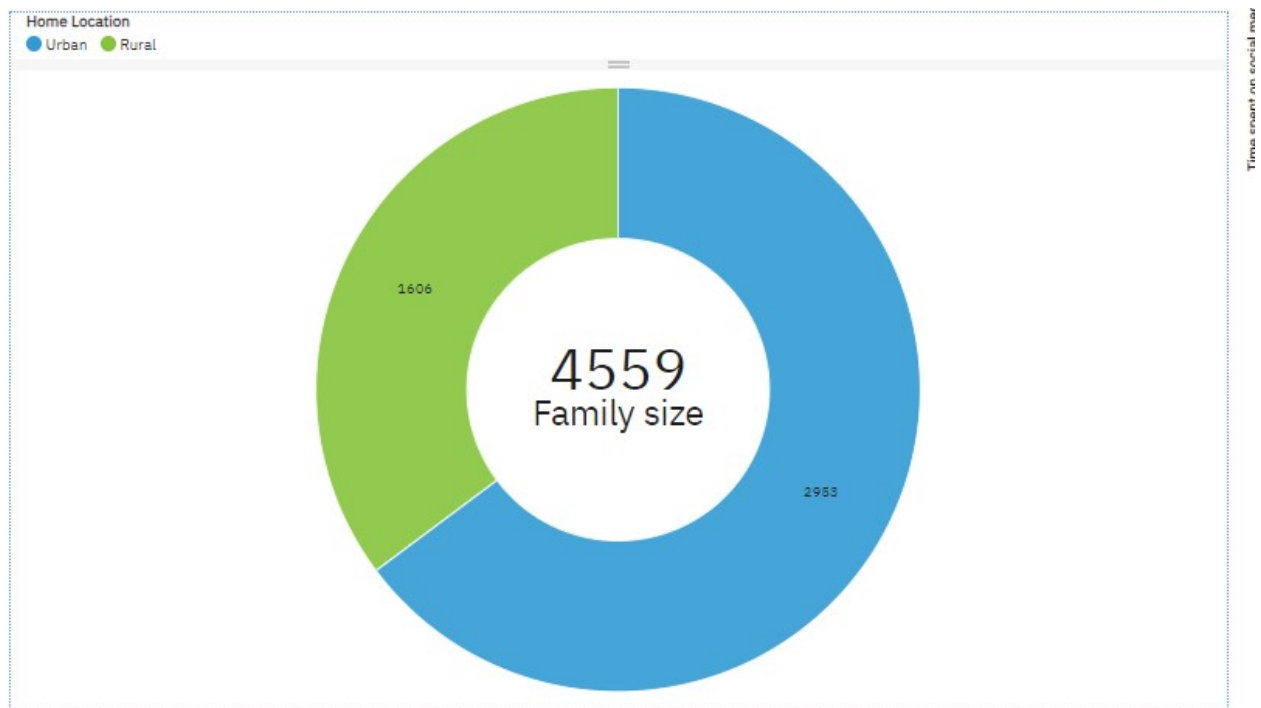
Table Chart

Gender	Level of Education	Number of Subjects	Sleep time (Hours)	Study time (Hours)	Performance in online
Male	Under Graduate	28	5	7	21
Female	Under Graduate	78	6	5	107
Male	Post Graduate	32	8	8	17
Female	Under Graduate	51	5	4	60
Male	Under Graduate	246	7	3	208
Male	Under Graduate	141	7	5	157
Male	Under Graduate	50	5	4	42
Female	Post Graduate	2	6	1	7
Female	Post Graduate	27	5	3	18
Female	Under Graduate	40	10	4	40
Female	School	6	8	1	3
Male	Under Graduate	165	7	2	148
Female	Post Graduate	8	3	4	6
Female	Post Graduate	7	8	4	8
Female	Under Graduate	92	7	3	80
Female	Under Graduate	11	9	2	16
Male	Post Graduate	23	8	2	23
Male	Under Graduate	43	5	2	34
Female	Post Graduate	6	9	5	10
Female	Under Graduate	5	10	9	10

Clusered Combination



Donut Chart



Water Fall Chart

