



984.81M

Revenue



2M

Sales Qty




984.81M

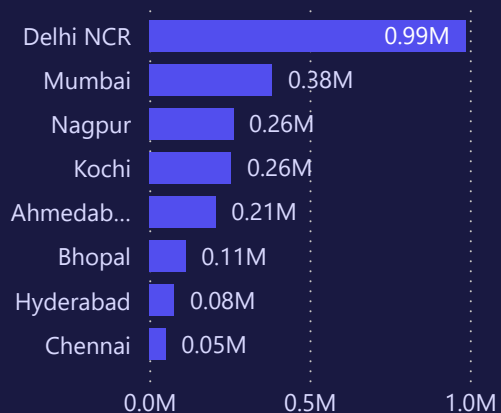
Sum of sales\_amount



Revenue by markets



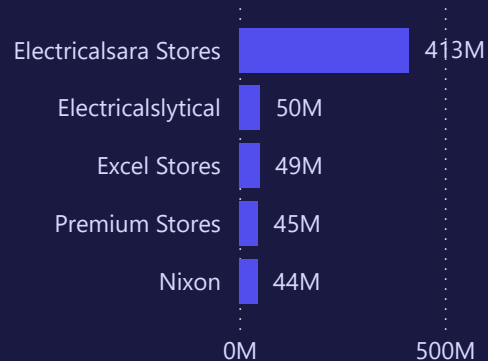
Sales Qty by markets



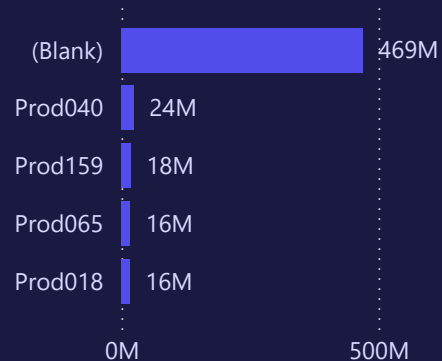
Revenue Trend



Top 5 Customers by Revenue



Top 5 Products



cy\_date

- ☐ Jun 17
- ☐ Jul 17
- ☐ Aug 17
- ☐ Sep 17
- ☐ Oct 17
- ☐ Nov 17
- ☐ Dec 17
- ☐ Jan 18
- ☐ Feb 18
- ☐ Mar 18
- ☐ Apr 18
- ☐ May 18
- ☐ Jun 18
- ☐ Jul 18

year

- ☐ 2017
- ☐ 2018
- ☐ 2019
- ☐ 2020