

## HR DASHBOARD

### Summary

Total Hires and Resignations diverged the most when the Month was May, when Total Hires were 10 higher than Resignations.

Total Hires and total Resignations are positively correlated with each other.

Total Employee was highest for Developer at 23, followed by Systems Analyst and Technical Support Analyst.

Developer accounted for 25.56% of Total Employee.

Across all 22 Position, Total Employee ranged from 1 to 23.

Active Employees **64**

Total Hiring **90**

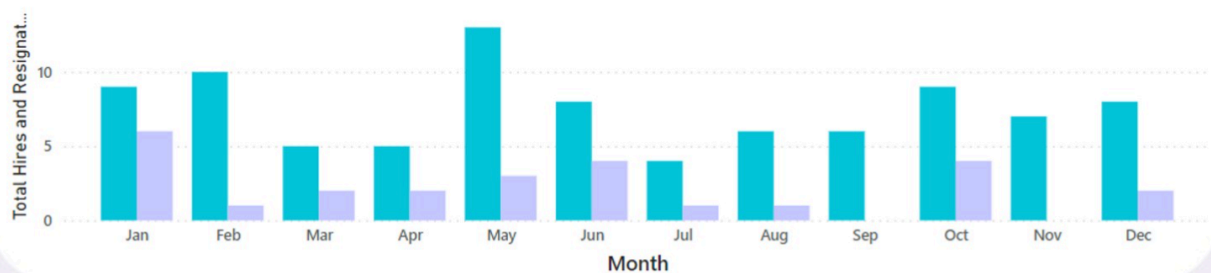
Resignations **26**

Turnover Rate **41%**



### Total Hires and Resignations by Month

● Total Hires ● Resignations



### Total Hires

**90**

### Total Active Employees

**64**

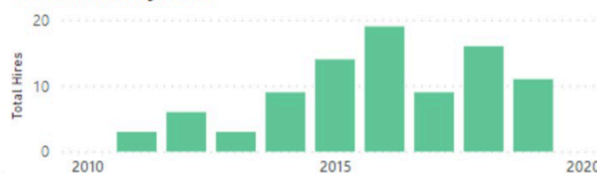
### Total Positions

**22**

### # of Managers

**6**

### Total Hires by Year



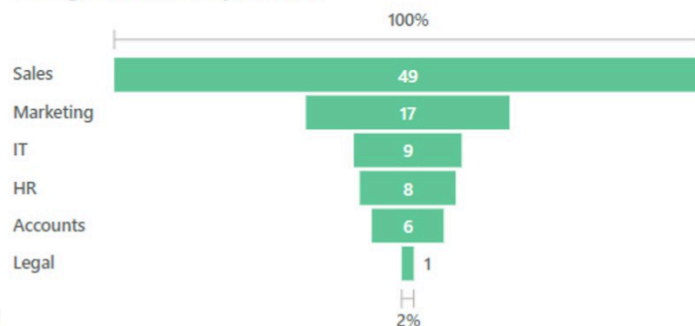
### # of Hirings under managers



### Hirings by position



### Hirings for each department



Overview

Hire

Active Employee

Resignations

Employee Details

Select Filter

Year

All

Employee Category

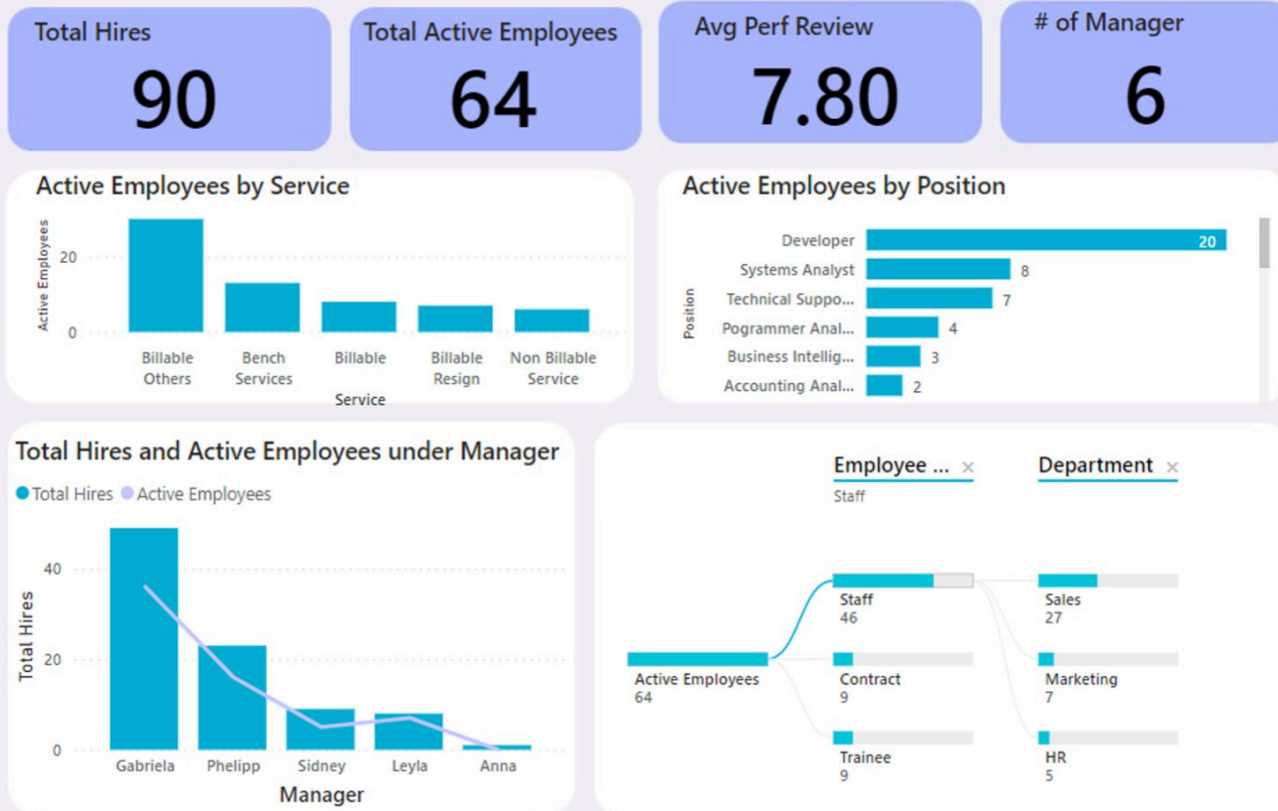
All

Manager

All

Department

All



Overview

Hire

Active Employee

Resignations

Employee Details

Select Filter

ion

Employee Category

Contract

Manager

Anna

Department

Accounts

