

Flight status analysis

Month

January

February

March

April

May

June

July

August

September

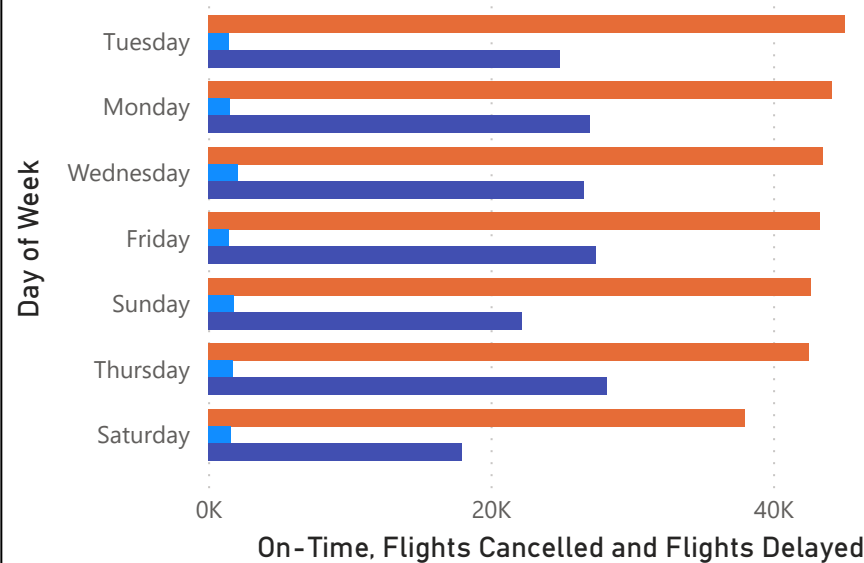
October

November

December

On-Time, Flights Cancelled and Flights Delayed by Day of Week

● On-Time ● Flights Cancelled ● Flights Delayed



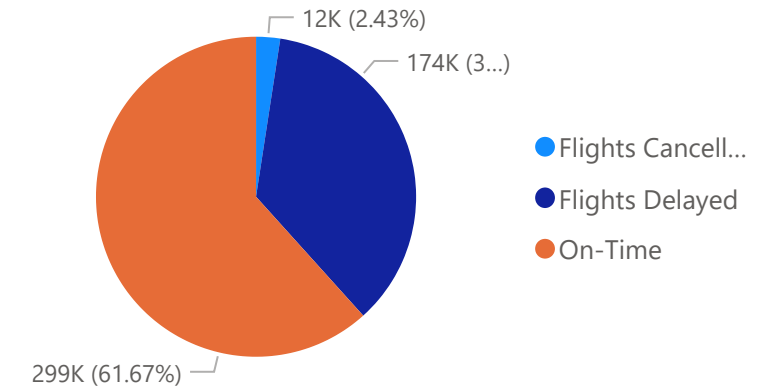
1,219,500.57

Avg Delay (min)

Airline Name

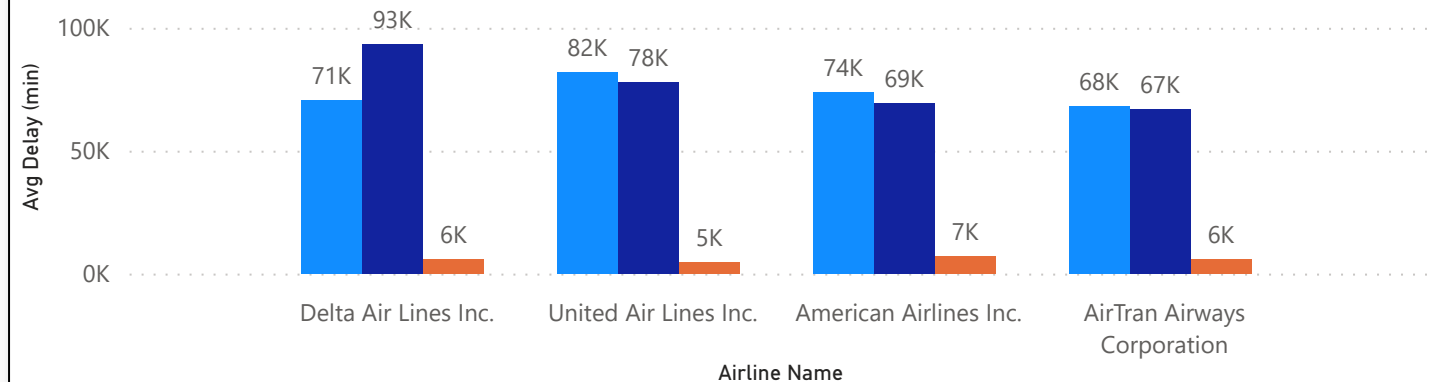
- ☐ AirTran Airways Corporation
- ☐ American Airlines Inc.
- ☐ American Eagle Airlines Inc.
- ☐ Comair Inc.
- ☐ Delta Air Lines Inc.
- ☐ Expressjet Airlines Inc.
- ☐ Mesa Airlines Inc.
- ☐ Southwest Airlines Co.
- ☐ United Air Lines Inc.
- ☐ US Airways Inc.

Flights Cancelled, Flights Delayed and On-Time



Avg Delay (min) by Airline Name and Year

Year ● 2009 ● 2010 ● 2011



Air traffic analysis

Airline Name

- ☒ AirTran Airways Corporation
- ☐ American Airlines Inc.
- ☐ American Eagle Airlines Inc.
- ☐ Comair Inc.
- ☐ Delta Air Lines Inc.
- ☐ Expressjet Airlines Inc.
- ☐ Mesa Airlines Inc.
- ☐ Southwest Airlines Co.
- ☐ United Air Lines Inc.
- ☐ US Airways Inc.

Origin Airport

- ☒ BWI
- ☐ DCA
- ☐ IAD

Day of Week

- ☒ Friday
- ☐ Monday
- ☐ Saturday
- ☐ Sunday
- ☐ Thursday
- ☐ Tuesday
- ☐ Wednesday

Month

- ☒ January
- ☐ February
- ☐ March
- ☐ April
- ☐ May
- ☐ June
- ☐ July
- ☐ August
- ☐ September
- ☐ October
- ☐ November

Number of Flights by Departure Hour

