

# MINI PROJECT

3<sup>rd</sup> SEMESTER

COMPUTER SCIENCE AND TECHNOLOGY

INDIAN INSTITUTE OF ENGINEERING SCIENCE AND TECHNOLOGY



# SUMMER GETAWAYS



➡ PROJECT GUIDE: Dr. Apurba Sarkar  
Submitted By

- Krishna Kumar : 510518025
- Mithun Kumar : 510518035
- Pratim Kanar : 510518039
- Ankit Kumar Majhi : 510518047
- Sudipto Ghosh : 510518086

# Overview of Projects

1. Introduction to web and web designing.
2. Tools required.
3. Motivation of the project.
4. Introduction to the project.
5. Objectives.
6. Overview of the project.
7. Features of the project.
8. Technology we learned from the project.
9. Future plans.
10. Contributions.
11. Conclusions.

# Introduction

- **Web development** is a broad term for the work involved in developing a web site for the Internet.
- **Web design** encompasses many different skills and disciplines in the production and maintenance of websites.
- **What is A Website** : A website is a collection of related network web resources, such as web pages, multimedia content, which are typically identified with a common domain name, and published on at least one web server.

# Tools Required

- Frontend Development



- Backend Development



Passport

Simple, unobtrusive authentication for Node.js



# Motivation Of the Project

We live in the age of Technology. From morning to night we all dependent on Technology. There are so many websites and applications using which we can fulfill our requirements. But if you surf the internet you hardly found websites which will help you in finding the best camp places around the globe. This gives us the motivation for building a website like this.

# INTRODUCTION

The tag line says “ Savor the mystique with us”.

It is a complete web package.

Summer GetAways is a web application that presents an aggregated view of World Wide Web (www).

Summer GetAways contains only relevant packages and services that are a need of customer.

Summer GetAways has various packages which are basically services that tour and travel provides.

Best part is, Summer GetAways uses one account for providing all the package services for customers.

Summer GetAways is designed especially for customers who have no time for selection holidays to manage their holiday we developed the tour and travel.

Summer GetAways helps customers to go travel right path for their destination .

Summer GetAways saves a lot of time for its users by giving only relevant and filtered services on almost all packages.

A trip to this beautiful country can reveal numerous mystic things regarding its culture , art , tradition , history etc. known for its spectacular.

# Objectives:

- A website which will help customer to find good camp place around the globe.
- Holiday destination can be easily posted on the website.
- User can then select what they want after reading about it and selecting the cost



# OVERVIEW

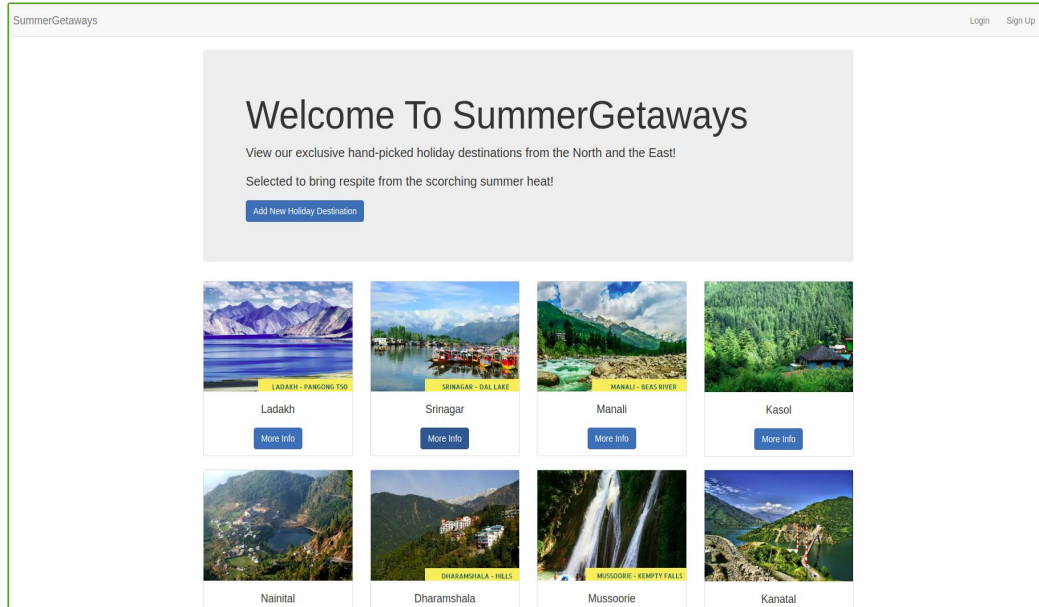
- Home Page
- Login And Signup Page
- Welcome page with various camp places
- Adding new Holiday destination
- Description of holiday destination with price
- Making changes to holiday destination

# LANDING PAGE



This is the landing page of our Website. It has CSS Animation designed with the help of Bootstrap 3.0.

# INDEX PAGE



You Can access this page with or without login on sign up. In this page you can see all available camp grounds. You can read more about all this spots by clicking more info button. From here you also can add new places, but for this customer need to create or login their existing account.

# Adding Holiday Destination

SummerGetaways

Signed In As pikachu Logout

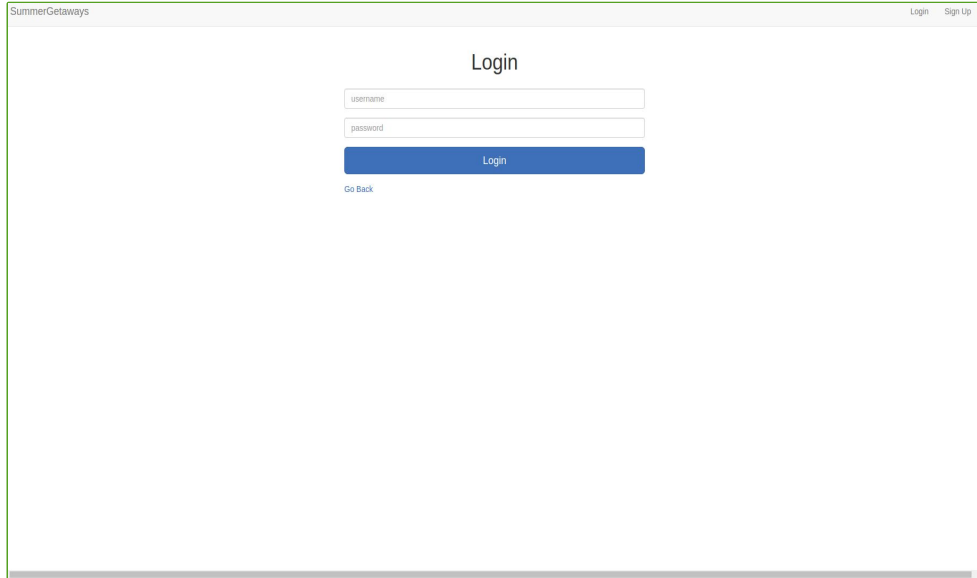
Create a New Campground

Submit!

[Go Back](#)

Any user can add a holiday destination he wishes to sponsor on the website.  
The user must be logged in.  
If he is not logged in he is taken to login page.

# LOGIN & SIGNUP PAGE

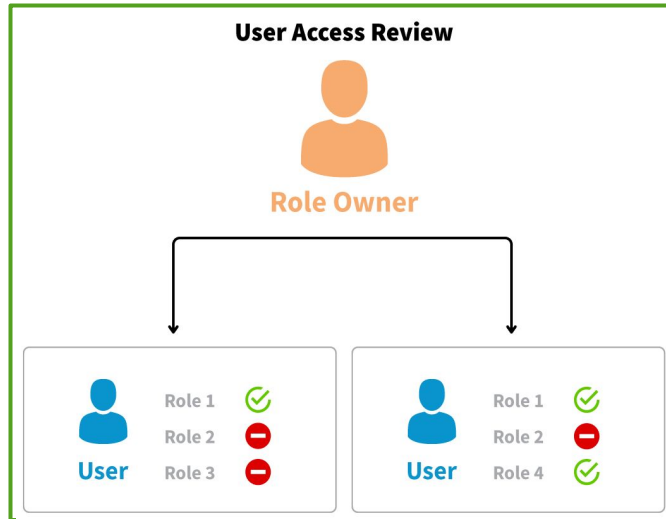


The screenshot shows a web browser window with the title 'SummerGetaways'. In the top right corner, there are links for 'Login' and 'Sign Up'. The main content area is titled 'Login' and contains a form with two input fields: 'username' and 'password'. Below these fields is a blue button labeled 'Login'. At the bottom left of the form area, there is a link that says 'Go Back'.

For Authorization and Authentication Passport has been used. Passport is authentication middleware for Node.js. Extremely flexible and modular, Passport can be unobtrusively dropped in to any Express-based web application.

# User segregation

Two different user are there  
The owner who adds new destination  
The customer who views the destination  
Different access has been given to both.



# Adding Holiday destination form

SummerGetaways

Signed In As pikachu Logout

## Edit Cloud's Rest

Cloud's Rest

<https://images.unsplash.com/photo-1477419708671->

Lorem ipsum dolor sit amet, consectetur adipiscing i

Submit!

[Go Back](#)

User has to fill the form which is then send to database.  
The index page is rendered with the new destination added.


# ACTIVITY PAGE

SummerGetaways

Login Sign Up

SummerGetaways

Information



MANALI - BEAS RIVER

Manali

Rs.1500/night

Manali is a popular backpacking and honeymoon destination in Himachal Pradesh. With the numerous popular places to visit in Manali, it has been one of the most popular summer holiday destinations in India. Nestled idyllically amidst the Pir Panjal & Dhauladhar Range of the Himalayas, Manali remains to be a popular honeymoon destination in north India. But it holds an equally important position among those who are looking for adventure activities or holy places. Places to visit: Hadimba Temple, Himayogi Narsingh Ganga monastery, Club House, Solang Valley, Jagati Falls, Kufri Gufa, and Vashide Hot Water Springs. Things to do: Paragliding at Solang & Rohang Valleys, yoga at Shri Hari Yoga Ashram, yak riding at the wildlife sanctuary and dipping in hot water springs at Vashide. How to reach: By Air: Bhuntar Airport (50 km from Manali) By Rail: Una (245 km from Manali) on broad gauge.

Submitted By: abc

Add New Comment

This is the Activity page where you can see more information about the selected place. You can check the comments related the place which already posted by other. Customer also can post comment about the place.



# Making Changes to a holiday destination

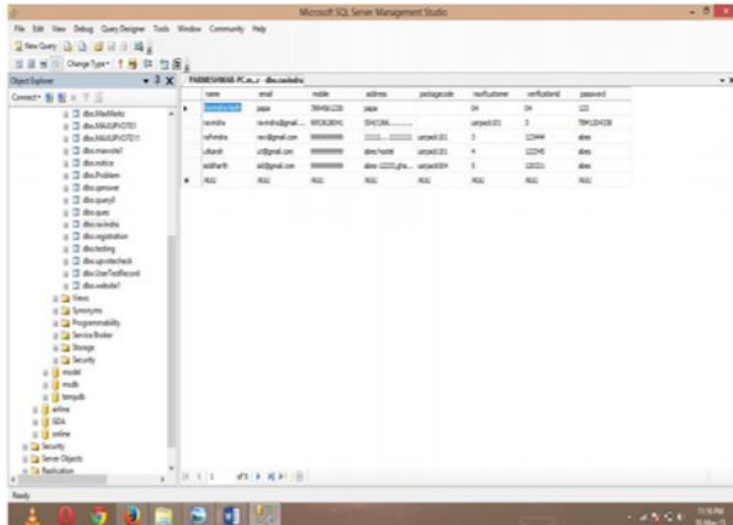
If there are some changes proposed to a holiday destination, it can be edited.

Only the owner can edit or delete the destination.

User segregation has been added.

Edit and Delete buttons are only available to the owner of particular destination.

# Data Base



Microsoft SQL Server Enterprise Manager

Object Explorer: Connect to server: [ServerName] -> [DatabaseName]

Table: [dbo].[tblUser]

name	email	mobile	address	password	verification	password2

DataBase stores holiday destination,user and comments schema.

# Technology learned

We have learned a lot of things related to web development

- Frontend Development
  - HTML and CSS its uses in web development.
  - JavaScript and its huge uses.
  - Broad uses of Bootstrap.

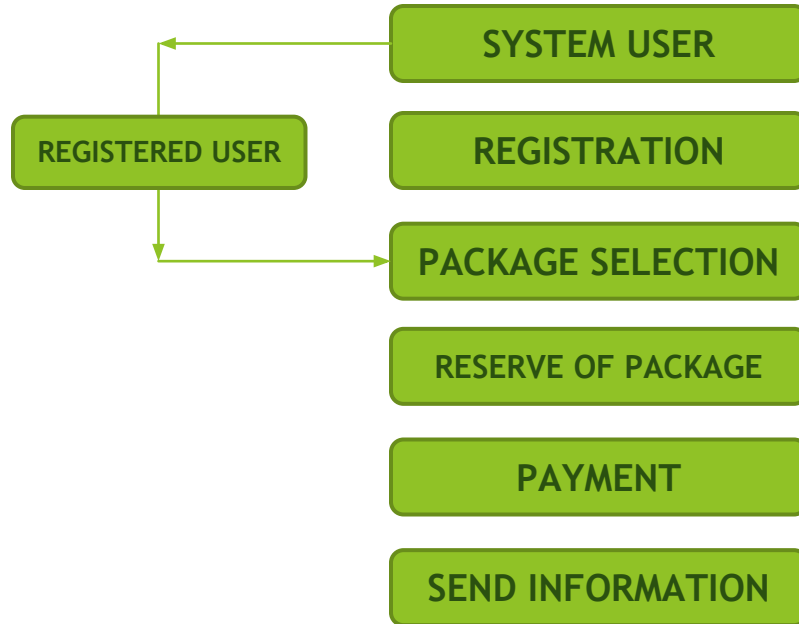
# Technology learned (Continued)

- Backend Development
  - Broad idea of Node.js and application.
  - Uses of Express.js in web development.
  - Got many idea about data base.

# Proposed Next Semester Plans

- Search Bar with ajax can be added.
- Adding Holiday destination form can be made more informative.
- User comment and feedback can be added
- A variable price feature can be added with the form.
- Google map can be added to make the page more interactive with every destination.
- Payment mode also be added in future.

# Data Flow Diagram of Future Plans



# Contribution

The contribution to this project will go in many ways to the society and the

present education system. Due to this project the pattern of selecting tour and travel packages will be totally changes by the automated system and will produce accurate, fast, and transparent result system. The project is

made by our team of three persons whose contribution to the project is equal in all respect of knowledge and effort and skill etc.

# Conclusion

- The mini project of creating a website for tourism helped us to get a better insight in the world of web development.
- In this project we studied different options for web hosting. We got to know about the major tourist attractions in our country.
- We have gained a detailed knowledge in HTML, CSS, JavaScript and Bootstrap.
- This project helped us to take keen interest in the world of web designing and tourism.
- Taking up this project has helped us to kindle up more innovative ideas regarding this field and thus opened a vista in learning new things and getting more opportunities



**THANK YOU !!!**